# **COVER SHEET**

Company Name

SEC Registration Number										
6	2	8	9	3						

D	0	G	<b>T</b> 7	**7	T	-	-		-						ŕ		r		<b>D</b>		-	-	0	NT				<b>D</b>	
R	0	С	ĸ	W	E	L	L		L	Α	N	D		С	0	R	Р	0	R	A	Т	Ι	0	N	<u> </u>	Α	Ν	D	L
S	U	B	S	Ι	D	Ι	A	R	Ι	E	S																		
							Pr	incij	oal (	Offic	e (N	lo./	Stre	et/B	araı	nga	y/Cit	ty/T	own	/Pro	ovino	ce)							
2	F	,	8		R	0	С	K	W	E	L	L	,		Н	Ι	D	A	L	G	0		D	R	Ι	V	E		
R	0	С	K	w	Е	L	L		С	E	Ν	Т	E	R	,		Μ	Α	K	A	Т	Ι		С	Ι	Т	Y		
					-	-	-		•		- 1				,						-	-		0	-	-	-		
COMPANY INFORMATION         Company's Email Address       Company's Telephone Number/s       Mobile Number         ellena@rockwell.com.ph       7-793-0088       N/A																													
			N	o. of :	Stock	holde	ers							nnual Mont										cal Y onth/[					
	46,	,249	<b>)</b> (a	as o	f 30	) JU	JNE	20	20)			A	ug	ust	28,	202	20		]			D	ece	mb	er (	31			I
CONTACT PERSON INFORMATION         The designated contact person <u>MUST</u> be an Officer of the Corporation         Name of Contact Person       Email Address       Telephone Number/s       Mobile Number         Ms. Ellen V. Almodiel       ellena@rockwell.com.ph       7-793-0088       N/A																													
	Ms	<b>.</b> E	llen	ı V.	Alı	moo	diel		J	cii	cna	eı	UCI	XWC	<b>n.</b> co	JIII.	PII	J			·J-0	000	)				N/A	L	
	Ms	<b>. E</b> l	llen	ıV.	Alı	moo	diel			CII				Pers			-	5				000	)				N/A	L	

Note: In case of death, resignation or cessation of office of the officer designated as contact person, such incident shall be reported to the Commission within thirty (30) calendar days from the occurrence thereof with information and complete contact details of the new contact person designated.

#### **NOTICE OF ANNUAL STOCKHOLDERS' MEETING**

# To: All Stockholders of Rockwell Land Corporation

Please take notice that the Annual Meeting of Stockholders of **Rockwell Land Corporation** will be held via this link: <u>https://2020asm.e-rockwell.com/</u> on **Friday, August 28, 2020** at **9:00 a.m.**, to discuss the following:

#### AGENDA

- 1. Call to Order
- 2. Proof of Required Notice
- 3. Determination of Quorum
- 4. Approval of the Minutes of the Annual Stockholders' Meeting held on May 29, 2019
- 5. Report of the Chairman & the President
- 6. Approval/Ratification of the December 31, 2019 Reports and the Audited Financial Statements
- 7. Ratification of the Acts of the Board of Directors and Management
- 8. Election of Directors
- 9. Appointment of External Auditors
- 10. Other Matters

For purposes of the meeting, only stockholders of record as of July 10, 2020 are entitled to attend and vote in the said meeting. Copies of the minutes of Annual Stockholders' Meeting held on May 29, 2019 have been made available on the company website, <u>https://www.e-rockwell.com/partner-with-us/company-disclosures/</u>.

Should you be unable to attend the meeting in person, you may appoint a Proxy by executing the appropriate form. MANAGEMENT IS NOT ASKING YOU FOR A PROXY AND YOU ARE REQUESTED NOT TO SEND MANAGEMENT A PROXY. For validation, however, please send a valid proxy in writing to RCBC Stock Transfer Processing Station, Ground Floor West Wing, GPL (Grepalife) Building, 221 Sen. Gil Puyat Avenue cor. Pasong Tamo St. Makati City, or through 2020asm@rockwell.com.ph or in digital/electronic form at <a href="https://2020asm.e-rockwell.com/">https://2020asm.e-rockwell.com/</a> on or before August 19, 2020. Proxies shall be validated beginning on August 7, 2020 until August 19, 2020. Electronic copies of the Corporation's Information Statement, Management Report, SEC 17-A and other pertinent documents are available at its website at <a href="https://www.e-rockwell.com/">https://www.e-rockwell.com/</a> and have likewise been uploaded to the PSE's EDGE disclosure system.

Online voting and participation by remote communication will be available for all stockholders. Stockholders who wish to vote online and participate by remote communication will be required to register not later than August 19, 2020. Stockholders who are not able to register as of August 19, 2020 can no longer avail of online voting. Instructions on Registrations, Online Voting in Absentia and Participation by Remote Communication are set out in Annex A attached to this Notice and Agenda.

By order of the Board of Directors

ENRIQUE I. QUIASON Corporate Secretary

# SECURITIES AND EXCHANGE COMMISSION

# **SEC FORM 20-IS**

# **INFORMATION STATEMENT PURSUANT TO SECTION 20**

# 1. Check the appropriate box:

[x] Preliminary Information Statement

[] Definitive Information Statement

# 2. Name of Registrant as specified in its charter:

ROCKWELL LAND CORPORATION

# 3. Province, country or other jurisdiction of incorporation or organization

MAKATI CITY, PHILIPPINES

- 4. SEC Identification Number: 62893
- **5. BIR Tax Identification Code:** 004 710 062 000

# 6. Address of principal office:

2/F 8 Rockwell, Hidalgo Drive, Rockwell Center Makati City, 1200

7. **Registrant's telephone number, including area code:** (632) 793 0888

# 8. Date, time and place of the meeting of security holders:

Date	:	28 August 2020
Time	:	9:00 am
Place	:	virtually via this link: <u>https://2020asm.e-rockwell.com/</u>

# 9. Approximate date on which the Information Statement is first to be sent or given to security holders:

6 August 2020

# **10.** Name of Person Filing the Statement: Rockwell Land Corporation By: Enrique I. Quiason, Corporate Secretary

Address and Telephone No.: 2F 8 Rockwell, Hidalgo Drive, Rockwell Center, Makati City 1200/ Telephone No. 793-0088

# 11. Securities registered pursuant to Section 8 and 12 of the Securities Regulation Code (SRC):

# a. Authorized Capital Stock:

Php 9,000,000,000 divided into 8,890,000,000 Common Shares, each with a par value of Php1.00 and 11,000,000,000 Preferred Shares, with a par value of Php 0.01

# b. Number of Shares Outstanding as of 30 June 2020:

6,116,762,198 Common Shares with a par value of Php 1.00 per share 2,750,000,000 Preferred Shares with a par value of Php 0.01 per share

# c. Bonds outstanding as of 30 June 2020:

P5,000,000,000 Seven Year and a Quarter Bonds due 2021

# 12. Are any or all of these securities listed on the Philippine Stock Exchange?

Yes [X] No [ ]

6,243,382,344 Common shares, including 126,620,146 Common Shares in treasury

#### **EXPLANATION OF AGENDA ITEMS**

# 1. <u>Call to Order</u>

The Chairman will call to order the Annual Stockholders' Meeting.

#### 2. <u>Proof of Required Notice</u>

The Corporate Secretary, Atty. Enrique I. Quiason, will be asked to certify that copies of the Notice and Agenda of the meeting, among others, were effectively served upon the stockholders entitled to the same, including the, dates of posting at the PSE's Edge system and the Corporation's website as well as of publication of the notice in the newspapers of general circulation. The Corporate Secretary will then certify whether or not, based on the number of shares present personally or represented by proxy, a quorum exists for a valid meeting. If necessary, he will also explain the rules for the orderly conduct of business at the meeting.

Pursuant to Sections 23 and 57 of the Revised Corporation Code which allow voting through remote communication or in absentia, stockholders may access the online web portal <u>https://2020asm.erockwell.com/</u>, in order to register and vote on the matters at the meeting. A stockholder voting remotely or in absentia shall be deemed present for purposes of quorum. Please refer to Annex A to the Preliminary Information Statement for a detailed listing of the requirements and procedures for Voting and Participation in the 2020 Rockwell ASM via remote communication or voting in absentia, as well as on how to join the livestream.

#### 3. Determination of Quorum & Voting Procedures / Submission of Questions from the Stockholders

The Corporate Secretary will further certify the presence of a quorum. The holders of record for the time being of a majority of the stock of the Corporation then issued and outstanding and entitled to vote, represented in person or by proxy, shall constitute a quorum for the transaction of business. Pursuant to Sections 57 and 23 of the Revised Corporation Code which allow voting through remote communication or in absentia by the stockholders and as further approved by the Board, the Corporation would have set up a designated website which may be accessed by the stockholders to register and vote on the matters at the meeting through remote communication or in absentia. Questions and comments may be submitted through a designated link or email during registration and up to a specified date. A stockholder who votes through remote communication or in absentia shall be deemed present for purposes of quorum.

The website platform shall state the proposed resolutions for consideration by the stockholders. Stockholders must register to signify their intention to participate in the meeting by remote communication to be included in the determination of quorum, together with stockholders who voted in absentia and by proxy.

Voting shall only be allowed for stockholders registered through the website platform or through the Chairman of the meeting as proxy. Detailed requirements and instructions pertaining to registration can be found on <u>https://2020asm.e-rockwell.com/</u> and in Annex A to the Preliminary Information Statement.

For all items on the agenda for approval, the affirmative vote of at least a majority of the issued and outstanding stock entitled to vote and represented at the meeting will be required for approval. Each outstanding share of stock entitles the registered holder to one vote. The election of directors will be by plurality of votes and every stockholder shall be entitled to cumulate his votes. All votes received shall be tabulated by the Office of the Corporate Secretary and the results will be validated by Rizal Commercial Banking Corporation (RCBC) Stock Transfer Processing Section, the company's stock transfer agent. The meeting proceedings will be recorded in audio and video format.

# 4. Approval of the Minutes of the Annual Stockholders' Meeting held on May 29, 2019

The minutes of the previous annual stockholders' meeting held on May 29, 2019 has been made available on the Company's website <u>https://www.e-rockwell.com/partner-with-us/company-disclosures/</u> A resolution on this item requires the approval of a majority of the votes of the stockholders present and eligible to vote. The minutes of the annual stockholders' meeting held on May 29, 2019 contain discussions of the following items:

- Approval of the Minutes of the Annual Stockholders' Meeting held on May 30, 2018
- Report of the President and Discussions of Questions from the Stockholders
- Approval of Audited Financial Statements for the Year Ended December 31, 2018;
- Election of the Directors
- Ratification and approval of the acts of Board, the Officers and Management for the fiscal year 2019;
- Appointment of External Auditors;
- Adjournment

#### 5. <u>Report of the Chairman and the President</u>

The President and Chief Executive Officer will render the Report of Management on the company's performance in 2019, as reflected in the audited financial statements.

#### 6. <u>Approval/ Ratification of the Reports and Audited Financial Statements / Responses to the Questions Raised</u>

The audited financial statements (AFS) as of December 31, 2019 will be presented for approval of the stockholders. The stockholders will be requested to approve the management reports and to ratify the board's approval of the Audited Financial Statements. At this point, the Chairman will ask if there are any questions that have been submitted by the stockholders and shall endeavor to have these responded to depending on the time available. A copy of the Annual Report will be available on the website.

# 7. Ratification of the Acts of the Board of Directors and of Management

This will cover all acts and resolutions adopted by the board of directors and management since January 1, 2019 until December 31, 2019. These cover matters entered into in the ordinary course of business, with those of significance having been covered by the proper disclosures to the Securities and Exchange Commission and the Philippine Stock Exchange in accordance with applicable disclosure rules. A resolution on this agenda item requires the approval of a majority of the votes of stockholders present and eligible to vote.

# 8. <u>Election of Directors</u>

Pursuant to the Corporation's By-Laws, Manual of Corporate Governance, and applicable rules of the Securities and Exchange Commission, any stockholder, including minority stockholders, may submit nominations for the election of directors. The Corporate Governance Committee determines whether the nominees for the Board of Directors including the independent directors, have all the qualifications and none of the disqualifications for endorsement to the Board. As of July 17, 2020, the Corporate Governance Committee received nominations for directors and found such nominees to have all the qualifications and none of the disqualifications to serve as directors. The names of the nominees and their respective profiles, including directorships in listed companies, are duly indicated in the Information Statement. The election of directors will be done by plurality of votes using cumulative voting and voting by poll.

# 9. Appointment of External Auditors

The Audit Committee has recommended the re-appointment of SyCip, Gorres, Velayo & Co. as external auditors for the ensuing year. The profile of the firm is duly indicated in the Information Statement. A resolution on this agenda item requires the approval of a majority of the votes of stockholders present and eligible to vote.

#### 10. Other Matters

Under SEC Memorandum Circular No. 14, Series of 2020, stockholders who alone, or together with other shareholders, hold at least five percent (5%) of the outstanding capital stock of FPH, shall have the right to include items on the agenda prior to the annual stockholders meeting.

[The Company did not receive any such request to include items on the agenda in accordance with the Memorandum Circular before the filing of this Preliminary Information Statement.] Items added on the agenda pursuant to the Memorandum Circular after the filing of this Preliminary Information Statement shall be filed under Other Business.

This section covers consideration of other business that may properly come before the meeting. The Chairman of the meeting will entertain other comments, questions, or proposals or points of clarification from the stockholders.

Upon confirmation by the Corporate Secretary that there are no other matters to be considered, the Chairman shall declare the meeting adjourned.

# **PROXY FORM**

Date:

#### Item 1. Identification

This proxy will serve to nominate, constitute and appoint \_\_\_\_\_\_, as my attorney and proxy, to represent me at the Annual Meeting of the Stockholders of the Corporation scheduled on August 28, 2020 at 9:00 a.m virtually via this link: <u>https://2020asm.e-rockwell.com/</u> and any adjournment(s) thereof, as fully and to all intents and purposes as I might or could if present and voting in person, hereby ratifying and confirming any and all action taken on matters which may properly come before such meeting or adjournment(s) thereof.

# Item 2. Instruction

By affixing his/her signature on the space provided below, the undersigned stockholder hereby directs the said proxy to vote on the agenda items set forth below as he/she has expressly indicated by marking the same with an "X", failing which, his/her said proxy shall exercise full discretion in acting thereon. If the undersigned stockholder fails to indicate his/her vote on the items specified below, this shall serve to authorize his/her proxy to exercise full discretion to act,

Please be advised that proxies are validated by the Company's stock and transfer agent, Rizal Commercial Banking Corporation (RCBC). RCBC Stock Transfer Processing Section. The record date for the stockholders entitled to attend and to vote in the said meeting is **July 10, 2020**.

#### Item 3. Revocability of Proxy

This proxy shall be valid for the Annual Stockholders Meeting scheduled on August 28, 2020 or any adjournment thereof. It shall be for a maximum period of five (5) years, unless withdrawn by the undersigned stockholder by written notice duly filed with the Corporate Secretary. This proxy shall not be valid where the undersigned stockholder personally appears and registers in the stockholders meeting. The proxy may not be withdrawn if coupled with an interest.

Proposal		Action	
	FOR	AGAINST	ABSTAIN
<ol> <li>Approval of Minutes of the Annual Stockholders' Meeting held on May 29, 2019</li> </ol>			
<ol> <li>Approval/ Ratification of the Reports and the Audited Financial Statements for the Year Ended December 31, 2019</li> </ol>			
3. Ratification of the Acts of the Board and of Management			
4. Election of Directors			
Manuel M. Lopez			
Oscar M. Lopez			
Federico R. Lopez			
Eugenio Lopez III			
Nestor J. Padilla			
Miguel Ernesto L. Lopez			
Francis Giles B. Puno			
Jose Valentin A. Pantangco, Jr.			
Oscar J. Hilado (Independent Director)			
Monico V. Jacob (Independent Director)			1
Albert F. Del Rosario (Independent Director)			

5. Appointment of Sycip, Gorres, Velayo & Co. as External Auditors		
<ol> <li>Consideration of such other business as may properly come before the meeting, including items added by stockholders pursuant to Memorandum Circular No. 14, series of 2020.</li> </ol>		

IN WITNESS WHEREOF, I have hereunto set my hand at \_\_\_\_\_, this \_\_\_\_\_, 2020.

(Printed Name of Stockholder & Signature)

(Witness)

NOTE: The Proxy should be received by 6:00 p.m. on or before August 19, 2020

(a) physically at the office of the Corporation's transfer agent at :

Rizal Commercial Banking Corporation (RCBC) RCBC Stock Transfer Processing Section Ground Floor West Wing, GPL (Grepalife) Building 221 Sen. Gil Puyat Avenue corner Pasong Tamo St. Makati City, Metro Manila, Philippines Attention: Antonio B. Madrid Jr Tel: +632 8927566

or (b) via email sent 2020asm@rockwell.com.ph

:

or (c) in digital/electronic form at <a href="https://2020asm-e.rockwell.com/">https://2020asm-e.rockwell.com/</a>

Proxies shall be validated beginning on August 7, 2020 until August 19, 2020. The Proxy need not be notarized.

THIS PROXY FORM IS BEING PROVIDED AS A SAMPLE FOR USE BY THE STOCKHOLDERS SHOULD THEY WISH TO ACCOMPLISH THE SAME. IT IS NOT BEING SOLICITED ON BEHALF OF THE CORPORATION OR ITS MANAGEMENT. THE CORPORATION OR ITS MANAGEMENT IS NOT ASKING YOU FOR A PROXY AND YOU ARE NOT REQUESTED TO SEND MANAGEMENT PROXY.

# **ROCKWELL LAND CORPORATION**

# **INFORMATION REQUIRED IN INFORMATION STATEMENT**

This information statement is dated 17 July 2020 and is being furnished to the stockholders of record of Rockwell Land Corporation ("Rockwell Land" or the "Company") as of 10 July 2020 in connection with the Annual Stockholders Meeting.

#### A. GENERAL INFORMATION

#### 1. Date, time and place of meeting of security holders:

Date	:	28 August 2020
Time	:	9:00 am
Place	:	virtually via this link: <u>https://2020asm.e-rockwell.com/</u>

The principal office of the Company is at 2F 8 Rockwell, Hidalgo Drive, Rockwell Center, Makati City, Metro Manila, 1200.

#### **Record Date:**

10 July 2020

# Approximate date of which the Information Statement is first to be sent to security holders:

06 August 2020

# 2. Right of Appraisal

A stockholder has a right to dissent and demand payment of the fair value of his share (i) in case any amendment to the articles of incorporation has the effect of changing or restricting the rights of any stockholders or class of shares or of authorizing preferences over the outstanding share or of extending or shortening the term of corporate existence; (ii) in case any sale, lease, mortgage or disposition of all or substantially all the corporate property or assets; (iii) in case of merger or consolidation; and (iv) Investing of funds in another business for the purposes other than the primary purpose.

If, at any time after this Information Statement has been sent out, an action which may give rise to the right of appraisal is proposed at the meeting, any stockholder who voted against the proposed action and who wishes to exercise such right must make a written demand, within thirty (30) days after the date of the meeting or when the vote was taken, for the payment of the fair market value of his shares. The value shall be determined as of the day prior to the date when the vote was taken, excluding any appreciation or depreciation in anticipation of such corporate action. Upon payment, he must surrender his certificate of stock. No payment shall be made to any dissenting stockholder unless the Corporation has unrestricted retained earnings in its books to cover such payment. Within ten (10) days after demanding payment for his shares, a dissenting stockholder shall submit to the Corporation the certificate(s) of stock representing his shares for notation that the shares are dissenting shares.

There are no matters or proposed corporate actions which may give rise to a possible exercise by security holders of their appraisal rights under the Title X of the Revised Corporation Code of the Philippines.

# **RIGHT TO DIVIDENDS**

In accordance with Article IX, Section 1 of the New By-Laws of the Corporation, the Board of Directors shall have power and authority to, among other things, fix and determine, and from time to time vary, the amount to be reserved, over and above its capital stock paid in, as working capital, to meet contingencies, to provide for the equalization of dividends and determine the use and disposition of the working capital and of any amounts so reserved, and to determine whether any what part of the net profits or surplus shall be declared and paid as dividends and fix the times for the declaration and payment of such dividends.

# 3. Interest of Certain Persons in or Opposition to Matters to be acted upon

- (a) No director, officer, or nominee for election as director or associate of any of the foregoing has any substantial interest in any matter to be acted upon, other than election to office.
- (b) No director has informed the Company that he intends to oppose any action to be taken at the meeting.

# **B. CONTROL AND COMPENSATION INFORMATION**

# 4. Voting Securities and Principal Holders Thereof

- (a) The Company has 6,116,762,198 Common Shares issued and outstanding as of 10 July 2020. The Company also has 2,750,000,000 voting Preferred Shares issued and outstanding as of 10 July 2020. Every stockholder shall be entitled to one vote for each share of stock held as of the established record date.
- (b) All stockholders of record as of 10 July 2020 are entitled to notice of and to vote at the Company's Stockholders" Meeting.
- (c) Section 6 of the Company's By-Laws provides that except as otherwise provided by law, each stockholder of record shall be entitled at every meeting of stockholders to one vote for each share of stock standing in his name on the stock books of the Company, which vote may be given personally or by attorney or authorized in writing. The instrument authorizing as attorney or proxy to act as such shall be exhibited to the Secretary if he shall so request. In the election of directors, each stockholder entitled to vote may cumulate and distribute his votes in accordance with the provisions of the Corporation Law.

# Security Ownership of Certain Record and Beneficial Owners and Management

(d) Security Ownership of Certain Record and Beneficial Owners as of 10 July 2020.

Title of Class	Name and Address of Record Owner and Relationship with Issuer	Name of Beneficial Owner and Relationship with Record Owner	Citizen- ship	No. of Shares Held	% of Class	% of Out- standing Shares
-------------------	--	---	------------------	-----------------------	---------------	---------------------------------

Common Shares	6 <sup>th</sup> Floor Rockwell Business Center Tower 3, Ortigas Avenue, Pasig City 1604	First Philippine Holdings Corporation is the beneficial and record owner of the shares indicated Proxy – Federico R. Lopez, Chairman & CEO of FPH &/or Francis Giles B. Puno, President & COO of FPH	Filipino	5,296,015,375	86.58%	59.73%
Common Shares	PCD Nominee Corporation 37/F Enterprise Tower I, Ayala Ave., cor. Paseo de Roxas, Makati City Stockholder	PCD Nominee Corporation is the record owner but not the beneficial owner which are owned beneficially by the investing public	Filipino	537,315,121	8.78%	6.06%
Common Shares	PCD Nominee Corporation 37/F Enterprise Tower I, Ayala Ave., cor. Paseo de Roxas, Makati City Stockholder	PCD Nominee Corporation is the record owner but not the beneficial owner which are owned beneficially by the investing public	Foreign	110,432,083	1.81%	1.24%
Common Shares	Various	Various		172,999,619	2.83%	1.96%
TOTAL OU	TSTANDING COMMO	ON SHARES		6,116,762,198		
Voting Preferred Shares	6 <sup>th</sup> Floor Rockwell Business Center Tower 3, Ortigas Avenue, Pasig City 1604	First Philippine Holdings Corporation is the beneficial and record owner of the shares indicated Proxy – Federico R. Lopez, Chairman & CEO of FPH &/or Francis Giles B. Puno, President & COO of FPH	Filipino	2,750,000,000	100.0%	31.01%
TOTAL OU	100.0%					
TOTAL OU	TSTANDING SHARES	5		8,866,762,198		100%

Security Ownership of Management as of 10 July 2020.

To the best of the knowledge of the Company, the following are the shareholdings of the directors and officers:

Title of Class	Name of Beneficial Owner	Amount and Nature of Beneficial Ownership	Citizenship	% of Total Outstanding Shares	
Common Shares	Manuel M. Lopez	2,959,173	Filipino	0.0484%	
Common shares	Chairman	(direct/indirect)	Filipilio	0.0464%	
Common Shares	Oscar M. Lopez	174,898	Filipino	0.0029%	
Common Shares	Director	(direct/indirect)	гшршо	0.0029%	

Title of Class	Name of Beneficial Owner	Amount and Nature of Beneficial Ownership	Citizenship	% of Total Outstanding Shares
Common Shares	Federico R. Lopez Vice Chairman	1 (indirect)	Filipino	0.0000%
Common Shares	Nestor J. Padilla Director, President & CEO	21,150,001 (direct/indirect)	Filipino	0.3458%
Common Shares	Miguel Ernesto L. Lopez Director, Treasurer & Senior Vice President, Office Development	243,694 (direct/indirect)	Filipino	0.0040%
Common Shares	Eugenio L. Lopez III Director	1 (indirect)	Filipino	0.0000%
Common Shares	Francis Giles B. Puno Director	5,656 (direct)	Filipino	0.0001%
Common Shares	Jose Valentin A. Pantangco, Jr. Director	1 (direct)	Filipino	0.0000%
Common Shares	Oscar J. Hilado Independent Director	1 (direct)	Filipino	0.0000%
Common Shares	Monico V. Jacob Independent Director	2 (direct)	Filipino	0.0000%
Common Shares	Albert F. Del Rosario Independent Director	2,818 (direct)	Filipino	0.0000%
Common Shares	Enrique I. Quiason Corporate Secretary	3,575 (direct)	Filipino	0.0001%
N.A.	Esmeraldo C. Amistad Asst. Corporate Secretary	None	Filipino	N.A.
Common Shares	Valerie Jane L. Soliven Executive Vice-President & Chief Revenue Officer	28,000 (indirect)	Filipino	0.0005%
N.A.	Ellen V. Almodiel Executive Vice-President, Chief Finance and Compliance Officer	None	Filipino	N.A.
Common Shares	Ma. Lourdes L. Pineda Senior Vice-President, Business Development	141,272 (direct/indirect)	Filipino	0.0023%
N.A.	Davy T. Tan Senior Vice President, Business Development	None	Filipino	N.A.
Common Shares	Manuel L. Lopez, Jr. President of Rockwell Leisure Club. Inc. and Adviser to BOD	75,001 (direct/indirect)	Filipino	N.A.
Common Shares	Estela Y. Dasmariñas Vice-President, Human Resources	1,882 (direct)	Filipino	0.0000%
N.A.	Jovie Jade L. Dy Vice President, Residential Sales	None	Filipino	N.A.
N.A.	Christine T. Coqueiro	None	Filipino	N.A.

Title of Class	Name of Beneficial Owner	Amount and Nature of Beneficial Ownership	Citizenship	% of Total Outstanding Shares
	Vice President, Retail Development			
N.A.	Angela Marie B. Pagulayan Vice President, Hotel Development	None	Filipino	N.A.
N.A.	Jesse S. Tan Vice President, Office Development	None	Filipino	N.A.
N.A.	Alexis Nikolai S. Diesmos Vice President, Project Development	None	Filipino	N.A.
N.A.	Geraldine B. Brillantes Assistant Vice President and GM, Rockwell Leisure Club	None	Filipino	N.A.
N.A.	Rica L. Bajo Assistant Vice President, Finance and Accounting Chief Risk and Data Privacy Officer	None	Filipino	N.A.
N.A.	Romeo G. Del Mundo, Jr. Assistant Vice President, Internal Audit and Chief Audit Officer	None	Filipino	N.A.

# **Voting Trust**

As of the date of this Information Statement, there are no persons holding more than 5% of the Common Shares of the Company under a voting trust or similar agreement. The original shareholders of Rockwell Land agreed that certain board resolutions of the Company shall be reached by consensus and mutual consent.

# Change in Control

No change of control in the Company has occurred since the beginning of its last fiscal year.

The Company's amended articles of incorporation or amended by-laws do not contain provisions that would delay, defer or prevent a change in control of the Company. Under the Company's amended articles of incorporation and amended by-laws, holders of Preferred Shares are entitled to voting rights. Further, Preferred shares can only be transferred to (a) Philippine citizens and (b) to a corporation of which at least 60% of the total outstanding equity capital is beneficially owned by Philippine citizens and which is not in competition with the Manila Electric Company ("Meralco"), Lopez Holdings Corporation (formerly "Benpres Holdings Corporation"; "Lopez Holdings"), First Philippine Holdings Corporation ("FPH"), or any of their affiliates. The Preferred Shares constitute 31.01% of the Company's outstanding capital stock. As of 10 July 2020, FPH's combined ownership of the Company's Preferred Shares and Common Shares was 90.74% of the total outstanding voting capital stock.

# 5. DIRECTORS AND EXECUTIVE OFFICERS

The overall management and supervision of the Company is undertaken by the Board of Directors. There are 11 members of the Board of Directors. The regular directors were elected during the annual meeting of the stockholders held on 30 May 2019, to serve for a term of one year and until their successors are elected and qualified. The composition of the Company's Board of Directors is as follows:

Manuel M. Lopez Oscar M. Lopez Federico R. Lopez Eugenio L. Lopez III Nestor J. Padilla (Executive Director) Miguel Ernesto L. Lopez (Executive Director) Francis Giles B. Puno Jose Valentin A. Pantangco, Jr. Oscar J. Hilado (Independent Director) Monico V. Jacob (Independent Director) Albert F. Del Rosario (Independent Director)

The Company's key executive officers are as follows:

Nestor J. Padilla Miguel Ernesto L. Lopez Valerie Jane Lopez-Soliven Ellen V. Almodiel	President & Chief Executive Officer Senior Vice-President – Office Development & Treasurer Executive Vice-President and Chief Revenue Officer Executive Vice-President, Chief Finance and Compliance Officer
Maria Lourdes Lacson-Pineda	Senior Vice-President – Business Development
Davy T. Tan	Senior Vice-President – Business Development
Manuel L. Lopez, Jr.	President of Rockwell Leisure Club. Inc. & Adviser to the Board of Directors
Estela Y. Dasmarinas	Vice-President - Human Resources
Angela Marie B. Pagulayan	Vice-President – Hotel & Leisure Development
Jovie Jade L. Dy	Vice-President – Residential Sales
Christine T. Coqueiro	Vice-President and GM- Retail Development
Jesse S. Tan	Vice-President – Office Development
Alexis Nikolai S. Diesmos	Vice-President- Project Development
Geraldine B. Brillantes	Assistant Vice-President and GM, Rockwell Leisure Club
Rica L. Bajo	Assistant Vice-President – Finance & Accounting & Chief Risk and Data Privacy Officer
Romeo G. Del Mundo, Jr.	Assistant Vice-President – Internal Audit & Chief Audit Officer
Enrique I. Quiason	Corporate Secretary
Esmeraldo C. Amistad	Assistant Corporate Secretary

The following discussion presents a brief description of the business experience of each of the Company's Directors and key executive officers for the last five years:

#### Manuel M. Lopez – 78, Filipino

Mr. Lopez has served as the Chairman of Rockwell Land since 1995. He is currently the Chairman and CEO of Lopez Holdings Corporation. Concurrently, he is the Chairman of the Board of Rockwell Leisure Club, Sky Vision Corporation and Bayan Telecommunications Holdings Corporation. He is the Vice Chairman of Lopez Inc. He is a Director of ABS-CBN Corp., First Philippine Realty Corporation and Lopez Group Foundation. He is the President of Eugenio Lopez Foundation. He also served as

Philippine Ambassador to Japan from 2011-2016, for which his exemplary works conferred him the rank of Grand Cross, Gold Distinction, Datu to the Order of Sikatuna by President Benigno Aquino. He served as the Chairman of the Board of MERALCO from July 2010 to June 2012 after his retirement as Chairman and CEO for nearly 10 years since 2001. Mr. Lopez holds a Bachelor of Science degree in Business Administration from the University of the East and attended the Program for Management Development at the Harvard Business School.

# Oscar M. Lopez - 90, Filipino

Mr. Lopez has served as Vice-Chairman of Rockwell Land from 1995 to 2012 until he became Chairman Emeritus of FPH in June 2010. He is FPH's Chief Strategic Officer and Chairman of the Executive Committee and the Corporate Governance Committee. He is also currently the Chairman Emeritus of Lopez Holdings, Energy Development Corporation (EDC), First Gen Corporation, First Balfour, Inc., First Philippine Electric Corporation, First Philippine Industrial Corporation, First Philippine Realty Corp., and FPH Capital Resources, Inc. Prior to this, he was the Chairman of FPH from 1986 to 2010. Mr. Lopez is also the Chairman of ABS-CBN Holdings Corp and Director of ABS-CBN Corp. He chairs both the Eugenio Lopez Foundation and Lopez Group Foundation, Inc. He is a Director of Asian Eye Institute and ADTEL, Inc. He studied at the Harvard College and graduated cum laude (Bachelor of Arts) in 1951. He finished his Masters of Public Administration at the Littauer School of Public Administration, also at Harvard in 1955.

# Federico R. Lopez – 58, Filipino

Mr. Lopez is the Vice-Chairman of Rockwell Land since August 2012. He is the Chairman and CEO of FPH, First Gen Corp., and Energy Development Corporation. He is also Chairman of the Board of First Balfour, First Philippine Industrial Park, Inc., First Philippine Electric Corporation, First Philec, Inc., FP Island Energy Corporation, First Philippine Realty Corporation, First Industrial Science and Technology School, Inc., Pi Energy Inc. and Pi Health Inc. He is also a Director of ABS-CBN Corporation and Asian Eye Institute. He is a member of the following World President's Organization organizations: World President's Organization, Chief Executives Organization, ASEAN Business Club, Makati Business Club, Management Association of the Philippines, Philippine Chamber of Commerce and Industry, European Chamber of Commerce, and New York Philharmonic International Advisory Board. He is Chairman of the Board of Trustees of the Oscar M. Lopez Center for Climate Change Adaptation and Disaster Risk Management Foundation (OML Center) and the Sikat Solar Challenge Foundation. He is also a Trustee of the Philippine Forest Foundation, the World Wildlife Fund Philippines, and the Philippine Disasters Recovery Foundation. Mr. Lopez graduated with a Bachelor of Arts Degree with a Double Major in Economics & International Relations (Cum Laude) from the University of Pennsylvania in 1983.

# Eugenio L. Lopez III - 67, Filipino

Mr. Lopez has been a Director at Rockwell Land since 1995. He currently sits as Chairman Emeritus of ABS-CBN Corporation after retiring as its Chairman of the Board in April 2018. He was Chairman and CEO of ABS-CBN Corporation from 1997 to 2012 and its President from 1994-1997. He is the Chairman of Infopro Business Solutions, Inc., Ang Misyon Inc., Play Innovations, Inc., and INAEC Aviation Corp.; and Chairman and CEO of ADTEL. He is also the Vice Chairman of Lopez Holdings Corporation and Knowledge Channel. He also sits in the boards of FPH, First Gen Corporation, ABS-CBN Film Production, Inc. (Star Cinema), OML Center, Asian Eye Institute, Sky Cable Corporation, and Endeavor Philippines. Mr. Lopez is Chairman Emeritus of ABS-CBN Lingkod Kapamilya Foundation, Inc. (previously ABS-CBN Foundation, Inc.) and member of the Board of Trustees Eugenio Lopez Foundation Inc and Beacon Academy. He graduated with a Bachelor of Arts degree in Political Science from Bowdoin College and a Master's degree in Business Administration from the Harvard Business School.

# Miguel Ernesto L. Lopez - 51, Filipino

Mr. Lopez has been a Director and Treasurer of Rockwell Land since 2009. He was the Senior Vice President and General Manager of Rockwell Integrated Property Services, Inc. (RIPSI) since 2012 until he started heading Office Development business of Rockwell Land in June 2016. He is also an Executive Vice President of Lopez Holdings Corporation. He is also a Director of Rockwell Leisure Club, Inc. and Rockwell Center Association, Inc. He is a member of the Board of Trustees of Eugenio Lopez Foundation, Inc. and an advisor to the Lopez Group Foundation Inc. He was previously part of the Board of Directors for Indra, Outsourced Telleserve Corporation, Meralco Millenium Foundation, Inc., Philippine Commercial Capital, Inc. (PCCI) and PCCI Securities Brokers, Inc. He held several executive and management positions at Meralco from 2002-2010. Prior to this, he was with Maynilad Water Services, Inc. as head of its Central Business Area. Mr. Lopez holds a Bachelor of Science degree in Business Administration from Menlo College of California, USA and attended the Executive Development Program of the Asian Institute of Management.

#### Nestor J. Padilla - 65, Filipino

Mr. Padilla has been a Director at Rockwell Land since 1997, and has been the President and Chief Executive Officer since 1995. He has also served as a Director in Rockwell Club and has served as a Trustee of the Rockwell Residential Towers Condominium Corporation. He was previously a Director of First Philippine Realty Corporation, First Batangas Hotel Corporation, First Philippine Industrial Park, Terraprime, Inc., FPIP Property Developers & Management Corporation, FPIP Utilities, Inc. and Grand Batangas Resort Development, Inc. Prior to 1995, he held the position of Chief Executive Officer in Lippo Land in Indonesia and was the Executive Director of Indo Ayala Leasing. Mr. Padilla holds a Bachelor of Science degree in Business Management from the Ateneo de Manila University.

# Francis Giles B. Puno - 55, Filipino

Mr. Puno has been a Director of Rockwell Land since 2013. He was appointed Chief Finance Officer and Treasurer of FPH in October 2007 and was promoted to Executive Vice-President in September 2011. He is currently the President and COO of FPH and First Gen Corporation; and President of First Philippine Realty and Development Corp., First Philippine Industrial Park, Inc., FPH Capital Resources, Inc. and First Philippine Utilities Corp. He is the Chairman of the Board of First Philippine Development Corp and First Batangas Hotel Corporation. He is a director in the various subsidiaries and affiliates of FPH and First Gen including, among others, Energy Development Corporation, First Balfour Inc., First Philippine Electric Corporation and First Philec, Inc. Before joining FPH, he worked with The Chase Manhattan Bank as Vice President for Global Power and Environment Group. He has a Bachelor of Science degree in Business Management from the Ateneo de Manila University and a Master in Business Administration degree from Northwestern University's Kellogg Graduate School of Management in Chicago, Illinois.

#### Jose Valentin A. Pantangco Jr.- 48, Filipino

Mr. Pantangco has been a Director at Rockwell Land since 2018. He is also currently a Director of First Balfour, Inc., Terraprime, Inc., First Phil. Electric Corp., FPH Land Ventures, Inc., First Batangas Hotel Corp., First Industrial Township, Inc., First Industrial Township Water, Inc., First Phil. Development Corp., First Phil. Industrial Park, Inc., FPIP Property Developers & Management Corp., FPIP Utilities, Inc., First Phil. Realty Corp. and Grand Batangas Resort Dev't., Inc. He also serves as President of First Sumiden Realty, Inc. Prior to joining FPH, he was Managing Director for Consultancy and Business Development of Changi Airports International from 2007 until 2016. From 2004 to 2006 he was Senior Associate at McKinsey and Company. He is a graduate of the Harvard Business School with a Masters in Business Administration degree (2004) and of the 82 Ateneo de Manila University with a Bachelor of Arts degree in Economics (1994).

#### Oscar J. Hilado - 83, Filipino

Mr. Hilado has been an Independent Director of Rockwell Land since 2015. He is also an independent director of FPH from 1996 up to 2016. He is the Chairman of the Philippine Investment Management (PHINMA), Inc., PHINMA Corporation and PHINMA Property Holdings. He is currently Vice Chairman of Union Galvasteel Corporation. He is a director of various companies such as A. Soriano Corporation, Philex Mining Corporation, Smart Communications, Inc., Digital Telecommunications Phils., Inc. (DIGITEL), Roxas Holdings, Inc., Manila Cordage Company, United Pulp and Paper Company, Inc., Seven Seas Resorts & Leisure, Inc., Beacon Property Ventures, Inc. and several universities and colleges across the Philippines, to name a few. He graduated with Highest Honors and with a Gold Medal for General Excellence and a Bachelor of Science in Commerce Degree from De La Salle College (Bacolod). He pursued his Degree of Masters in Business Administration at the Harvard Graduate School of Business Administration from 1960-1962. Mr. Hilado is a Certified Public Accountant.

#### Monico V. Jacob - 74, Filipino

Mr. Jacob was elected as an independent director of Rockwell Land on April 6, 2016. He has been an independent director of Lopez Holdings Corporation (publicly listed) since 2013. He is currently the Chairman of Total Consolidated Asset Management, Philippine Life Financial Assurance, Inc. (PhilLife), Global Resource for Outsourced Workers, Inc., Rosehills Memorial Management Inc., and STI West Negros University. He is the CEO and Vice Chairman of STI Education Services Group and President of STI Education Systems Holdings, Inc. He is a director of Jollibee Foods Corp. and Phoenix Petroleum Philippines. Prior to his current positions, he was Chairman and CEO of Petron Corporation and Philippine National Oil Company (PNOC), was a General Manager of National Housing Authority (NHA) and also became a CEO of the Home Development Mutual Fund, popularly known as the PAG-IBIG Fund. He also became Chairman of Meralco Financial Services Corporation and Director of Meralco Industrial Engineering Services Corporation and Clark Electric Distribution Corp. He received his Bachelor of Laws degree from the Ateneo de Manila University in 1971.

#### Albert F. Del Rosario - 80, Filipino

Mr. Del Rosario was elected as an independent director of Rockwell Land on June 8, 2017. He served as Secretary of Foreign Affairs of the Philippines from February 2011 to March 2016 and as Philippine Ambassador to the United States of America from October 2001 to August 2006. Prior to entering public service, the Ambassador was on the Board of Directors of over 50 firms over four decades spanning insurance, banking, real estate, shipping, telecommunications, advertising, consumer products, retail, pharmaceutical and food industries. He is a Chairman of Philippine Stratbase Consultancy, Inc., Gotauco del Rosario Insurance Brokers, Inc., Stratbase ADR Institute, Inc., Citizens for Promoting Human Rights, Inc. and a director of Indra Philippines, Inc., PLDT Inc., Metro Pacific Investments Corporation, Metro Pacific Tollways Corporation, Two Rivers Pacific Holdings Corporation, Metro Pacific Resources, Inc., Metro Pacific Holdings, Inc., Metro Pacific Asset Holdings, Inc., Philippine Telecommunications Investment Corporation, Enterprise Investment Holdings, Inc. and Asia Insurance (Phil.). He is a recipient of numerous awards and has been recognized for his valuable contributions to the Philippines and abroad, including but not limited to the following: the Order of Sikatuna, Rank of Datu, the Order of Lakandula with the Rank of Grand Cross (Bayani) for cochairing the 2015 APEC Summit, the EDSA II Presidential Heroes Award in 2001 and the Philippine Army Award in 1991. He graduated from Xavier High School in New York and received his Bachelor of Science Degree in Economics from New York University. He is a recipient of an honorary Doctor of Laws degree (Honoris Causa) from New York's College of Mount Saint Vincent.

# Valerie Jane L. Soliven – 51, Filipino

Ms. Soliven served the Company for 23 years and is currently the Executive Vice-President since October 2018 and Chief Revenue Officer since August 2017. She headed Rockwell's Sales and Marketing team for 20 years. Before joining Rockwell Land, she worked at the EDSA Shangri-La Hotel and the Shangri-La Hotel in Singapore. Ms. Soliven, a licensed broker, holds a Bachelor of Science degree in Hotel and Restaurant Administration from the University of the Philippines. She completed

a Management Development Program from the Asian Institute of Management in 2006, and the INSEAD Executive Development Program in 2019.

# Ellen V. Almodiel - 46, Filipino

Ms. Almodiel is currently the Executive Vice President and Chief Finance & Compliance Officer. She has been the Chief Finance Officer since 2014. She was appointed as Chief Compliance Officer last June 2017. She started in Rockwell Land as Finance Manager in 2004 and briefly served as Manager of the Business Development Team. Prior to joining Rockwell Land, she was a Financial Analyst and later an Assistant to the Group Chief Finance Officer of the Alcantara Group of Companies and Finance Manager of NextStage, Inc.. Ms. Almodiel, a Certified Public Accountant, holds a Bachelor of Science degree in Business Administration and Accountancy from the University of the Philippines, where she graduated cum laude.

# Maria Lourdes L. Pineda - 50, Filipino

Ms. Pineda has been with the Company for nearly 20 years and is currently Senior Vice-President of Business Development. She previously served as SVP for Rockwell Primaries Development Corporation, Vice-President for Retail and General Manager of the Power Plant Mall as well as Membership Relations Manager for Rockwell Club. Prior to joining Rockwell Land, she worked for four years at Jewelmer International, a French-Filipino company specializing on exquisite jewelry. Ms. Pineda holds a Bachelor of Science degree in Hotel and Restaurant Management from the University of the Philippines. She completed a Management Development Program from the Asian Institute of Management in 2006.

# Davy T. Tan – 46, Filipino

Mr. Tan joined Rockwell Land in 2007 as Financial Analyst and Budget Manager and was promoted to Senior Vice-President for Business Development in 2017. Prior to joining Rockwell Land, he spent six years with Filinvest Alabang, Inc., a subsidiary of Filinvest Development Corporation, as Proof and Control Officer of the Festival Supermall and later as Finance Analyst. He was also an Accounting Officer at D.M. Consunji, Inc. and Junior Auditor at Punongbayan and Araullo. Mr. Tan, a Certified Public Accountant, holds a Bachelor of Science degree in Accountancy from the University of the East.

# Manuel L. Lopez, Jr. - 52, Filipino

Mr. Lopez is currently the President of Rockwell Leisure Club, Inc. (RLCI) and Adviser to the Board of Rockwell Land starting 2017. He was a board member of RLCI since 2016 and has been a Director at Rockwell Land since 2011 until his resignation in 2017. He is the Chairman and CEO of Global Integrated Contact Facilities Inc. (GICF) and SLASHdotPH since 2015 and 2014, respectively. He serves as a Director of Lopez Inc., Philippine Trade Foundation, Inc., and an Executive Vice President of Benpres Insurance Agency Inc. He had served as a Director of ABSCBN Broadcasting Corporation, Central CATV,Inc. (Sky Cable), Philippine Commercial Capital Inc., among others. He was previously the Chairman and CEO of PacificHub Corporation for 10 years, Mr. Lopez holds a Bachelor of Science degree in Business Administration from De La Salle University.

# Estela Y. Dasmariñas - 59, Filipino

Ms. Dasmarinas is currently Vice-President for Human Resources of the Company and its subsidiaries. Prior to joining Rockwell Land in 2000, she was Vice-President for Human Resources of AMA-DDB Needham Worldwide, Inc., a multinational advertising and communications organization. She was also Director for Human Resources of property development firm Metro Asia Resources Corporation and Manager for Human Resources of Mitsubishi Motor Corporation Philippines, Inc. Ms. Dasmarinas holds a Bachelor of Science degree in Political Science and a Master of Arts degree in Industrial Relations specializing in Human Resource from the University of the Philippines.

#### Angela Marie B. Pagulayan -45, Filipino

Ms. Pagulayan is currently Vice President for Hotel and Leisure Development and has been with Rockwell Land Corporation for a total of 17 years, starting off her career in Customer Service. She has then held various positions in Sales and Marketing, Retail, Rockwell Club and Residential Leasing before becoming an Assistant Vice President for Hotel and Leisure. She is a graduate of De La Salle University with a Bachelor's Degree in Organizational Communication.

# Jovie Jade L. Dy -35, Filipino

Ms. Dy is currently Vice President for Residential Sales. She has been with Rockwell Land Corporation for a total of 13 years. She joined Rockwell Land in 2005 as a Sales Executive. In 2007, she was tasked to lead her own team of sales executives and eventually was assigned as Project Sales Head for Grove in 2012 and later on for Proscenium in 2014. In 2016, she became Rockwell Land's Sales Head. Ms. Dy is a licensed real estate broker and holds a Bachelor of Science degree in Psychology from De La Salle University.

# Christine T. Coqueiro -40, Filipino

Ms. Coqueiro is currently Vice President for Retail Development. She has been with Rockwell Land Corporation for a total of 11 years and in 2014 became the Assistant Vice President of Retail Development. Prior to joining Rockwell Land, she worked with Republic Apparel Retailers, Inc for 2 years, and 5 years with Chempak Enterprises. Ms. Coqueiro holds a Bachelor of Science degree in Business Administration Major in Business Management at De La Salle – College of Saint Benilde and is a member of the International Council of Shopping Centers.

#### Jesse S. Tan –38, Filipino

Mr. Tan is currently a Vice President for Office Development. He has been with the company for 13 years since he joined in April 2006. He started as a Finance and Accounting Supervisor and held various Finance positions until his promotion to Assistant Vice President in 2014. He joined the Office Development team in 2016. Prior to Rockwell Land, he was an Audit Supervisor in Isla Lipana & Co. from 2002-2004. Mr. Tan is a Certified Public Accountant and graduated cum laude with a degree of Bachelor of Science in Accountancy at Centro Escolar University.

#### Alexis Nikolai S. Diesmos -44, Filipino

Mr. Diesmos joined Rockwell Land in February 2006 as a Project Architect. He was also assigned to various residential and mixed-use projects as Construction and Project Manager. In July 2015, he was promoted to Assistant Vice President for Project Development. Prior to joining Rockwell Land, he was Project Architect in Cadiz International, Recio+Casas, Velor Construction and TAC Interiors. Mr. Diesmos is a licensed architect and graduated in University of Santo Tomas with a Bachelor's Degree in Architecture. He also finished a short course in Philippine School of Interior Design major in Interior Design.

#### Geraldine B. Brillantes -41, Filipino

Ms. Brillantes has been with Rockwell Land for 17 years. She joined Rockwell Land in 2002, shortly after graduating from the University of the Philippines with a Bachelor's Degree in Tourism. She started in the Front Office of RIPSI, the property management arm of Rockwell Land. She was first promoted as a Building Manager in 2007, assigned to several projects in the same capacity, until she headed the West Block of RIPSI in 2012. She was promoted to Assistant Vice President in the same year before she transferred as General Manager of Rockwell Leisure Club in 2013.

#### Rica L. Bajo –38, Filipino

Ms. Bajo is currently Assistant Vice President for Finance and Accounting and was appointed Chief Risk Officer and Data Privacy Officer in 2017. She has been with Rockwell Land for 10 years since she started in 2008 as Budget Planning Manager. She held various roles in finance, corporate planning, business development and investor relations until she was promoted to Assistant Vice President in 2014. Prior to Rockwell Land, she worked as financial analyst at GlaxoSmithKline Philippines, United Laboratories, Inc. (UNILAB) and as Senior Associate at Deutsche Knowledge Services (DKS). She is a Certified Public Accountant and a graduate of Bachelor of Science in Accountancy at De La Salle University.

#### Romeo G. Del Mundo, Jr. -44 Filipino

Mr. del Mundo is currently Assistant Vice President for Internal Audit since 2014 and appointed Chief Audit Officer in 2017. He started as Finance Manager in 2007 and was assigned to various business units and subsidiaries. He led the Internal Audit Team since 2013 and was promoted to Assistant Vice President in 2014. Prior to joining Rockwell Land, he worked for Citibank N.A., UNILAB, First Metro Investment Corp. and SGV & Co. Mr. del Mundo is a Certified Public Accountant and holds a Bachelor of Science in Commerce, major in Accountancy from the University of Santo Tomas.

#### Enrique I. Quiason - 59, Filipino

Mr. Quiason has been the Corporate Secretary at Rockwell Land since 1995. He is a Senior Partner of the Quiason Makalintal Barot Torres Ibarra Sison & Damaso Law Firm. He is also the Corporate Secretary of FPH, Lopez Holdings and ABS-CBN and various subsidiaries and affiliates of FPH and Lopez Holdings. Mr. Quiason, a Member of the Integrated Bar of the Philippines, graduated with a B.S. Business Economics (Cum Laude) degree in 1981 and with a Bachelor of Laws degree in 1985 from the University of the Philippines. He received his LL.M. in Securities Regulation from Georgetown University in 1991.

#### Esmeraldo C. Amistad - 53, Filipino

Mr. Amistad has been the Company's Assistant Corporate Secretary since Sept. 2014. He is Vice President at First Philippine Holdings (FPH) since 2017 and has been with the company since 1997. He was appointed as Asst. Corporate Secretary and Asst. Compliance Officer of FPH in Sept. 2014. He is also the Corporate Secretary and Asst. Corporate Secretary of various FPH subsidiaries and affiliates. He holds a Bachelor of Arts in English (1987) and a Bachelor of Laws (1992) degree both from the University of the Philippines. He has completed the Managerial Leadership Program (2003) and attended the Executive Master's in Business Administration both at the Asian Institute of Management (2011).

# **Significant Employees**

The Board of Directors and members of the senior management of Rockwell Land have been an integral part of its success. Their knowledge, experience, business relationships and expertise greatly contribute to Rockwell Land's operating efficiency and financial performance.

Rockwell Land maintains that it considers the collective efforts of the Board of Directors and all of the Company's employees as instrumental to its overall success. The business of Rockwell Land is not dependent on any individual person. No employee is indispensable in the organization. Rockwell Land has institutionalized through documentation, its processes, procedures and training to ensure continuity and scalability of the business without relying on any particular employee.

#### **Family Relationships**

Other than the following family relationships, there are no other family relationships within the Board of Directors and executive officers of the Company:

- Chairman Manuel M. Lopez and Chairman Emeritus Oscar M. Lopez are brothers.
- Treasurer Miguel Ernesto L. Lopez and Manuel L. Lopez Jr. are brothers, sons of the Chairman Manuel M. Lopez and nephews of Chairman Emeritus Oscar M. Lopez.
- Vice-Chairman Federico R. Lopez is the son of Chairman Emeritus Oscar M. Lopez and nephew of Chairman Manuel M. Lopez.
- Eugenio Lopez III is the nephew of the Chairman, Manuel L. Lopez and Chairman Emeritus, Oscar M. Lopez.
- Vice-Chairman Federico R. Lopez, Eugenio Lopez III, and Miguel Ernesto L. Lopez and Manuel L. Lopez, Jr. are cousins.
- Vice-Chairman Federico R. Lopez is the brother in law of Francis Giles B. Puno.

# **Involvement in Certain Legal Proceedings**

To the best of the Company's knowledge, there has been no occurrence during the past five years and as of the date of this information statement of any of the following events which are material to an evaluation of the ability or integrity of any director, person nominated to become a director, executive officer, or control person of the Company:

- Any insolvency or bankruptcy petition filed by or against any business of which such person was a general partner or executive officer either at the time of the insolvency or within two (2) years prior to that time;
- Any conviction by final judgment in a criminal proceeding, domestic or foreign, or any pending criminal proceeding, domestic or foreign, excluding traffic violations and other minor offenses;
- Any final and executory order, judgment, or decree or any court of competent jurisdiction, domestic or foreign, permanently or temporarily enjoining, barring, suspending, or otherwise limiting involvement in any type of business, securities, commodities, or banking activities; and
- Any final and executory judgment by a domestic or foreign court or competent jurisdiction (in a civil action), the SEC, or comparable foreign body, or a domestic or foreign exchange or electronic marketplace or self-regulatory organization, for violation of a securities or commodities law.

# Certain Relationships and Related Transactions

The Company, in the ordinary course of business, engages in transactions with Meralco and its subsidiaries, FPH, its subsidiaries and affiliates, and directors and officers and their close family members.

Except as disclosed in Note 28 of the Company's audited consolidated financial statements, there is no material transaction or proposed transaction to which the Company was or is to be a party, in which any of its directors or executive officers, or any individual owning, directly or indirectly, significant voting power of the Company, or any close family members or individuals, had or is to have a direct or indirect material interest.

#### **Resignation of Directors Arising from Disagreement**

No director has resigned or declined to stand for re-election to the Board of Directors since the date of the last annual meeting of security holders of the Company because of disagreement with the Company on matters relating to the Company's operations, policies and practices.

#### **Nominees for Election of Directors**

The Company received nominations for the following as members of the Board of Directors for the ensuing year (2020-2021):

Manuel M. Lopez Oscar M. Lopez Federico R. Lopez Eugenio L. Lopez III Nestor J. Padilla Miguel Ernesto L. Lopez Francis Giles B. Puno Jose Valentin A. Pantangco, Jr. Oscar J. Hilado (Independent Director) Monico V. Jacob (Independent Director) Albert F. Del Rosario (Independent Director)

#### **Independent Directors of the Board**

Messrs. Hilado, Jacob and Del Rosario are nominated as independent directors. The Company's three independent directors have at least one (1) share of the stock of the Company each in their respective names, are all college graduates and possess integrity, probity and assiduousness. They are persons who, apart from their fees as directors of the Company, are independent of management and free from any business or other relationship which could, or could reasonably, be perceived to materially interfere with their exercise of independent judgment in carrying out their responsibilities as directors of the Company. Messrs. Hilado, Jacob and Del Rosario: (i) are not directors or officers or substantial stockholders of the Company or its related companies or any of its substantial shareholders (other than as independent directors of any of the foregoing); (ii) are not relatives of any director, officer or substantial shareholder of the Company, or any of its related companies or any of its substantial shareholders; (iii) are not acting as nominees or representatives of a substantial shareholder of the Company, or any of its related companies or any of its substantial shareholders; (iv) have not been employed in any executive capacity by the Company, or any of its related companies or by any of its substantial shareholders within the last five (5) years; (v) are not retained as professional advisers by the Company, any of its related companies or any of its substantial shareholders within the last five (5) years, either personally or through their firms; and (vi) have not engaged and do not engage in any transaction with the Company or with any of its related companies or with any of its substantial shareholders, whether by themselves or with other persons or through a firm of which they are partners or companies of which they are directors or substantial shareholders, other than transactions which are conducted at arm's length and are immaterial or insignificant. They do not possess any of the disqualifications enumerated under Article 3E of the Revised Code of Corporate Governance and SEC Memorandum Circular No. 6, Series of 2009.

All the directors, excluding the independent directors, were nominated by FPH. The independent directors were nominated by Perla R. Catahan who has no relationship with the nominees nor the Company.

The independent directors are independent of management and free from any business or other relationship with Rockwell Land Corporation.

#### **Corporate Governance Committee**

The Board created a Corporate Governance Committee who reviews the qualifications of all persons nominated to the Board and other appointments that require Board approval and assesses the effectiveness of the Board's processes and procedures in the election or replacement of directors. The Chairman of the Corporate Governance Committee is Mr. Manuel M. Lopez, and its other members are Messrs. Oscar M. Lopez, Francis Giles B. Puno and Oscar J. Hilado. The Corporate Governance Committee passed upon the qualifications of the directors.

No director has resigned or declined to stand for re-election to the Board of Directors since the date of the last annual meeting of the stockholders of the Company because of a disagreement with the Company on matters relating to the Company's operations, policies and practices.

# 6. COMPENSATION OF DIRECTORS AND EXECUTIVE OFFICERS

The Company's amended by-laws provide that the Board of Directors shall not receive any salary for their services as director other than an honorarium not exceeding P15,000.00 for their attendance in each regular or special meeting of the Board of Directors, or Executive Committee but this provision shall not preclude any director from serving the Company in any other capacity and receiving compensation therefore.

The Company's amended by-laws also provide that the Board of Directors, officers and employees may participate in the unrestricted profits or earnings from the operations of the Company, after taxes, to be distributed in the manner, amounts and proportions as the Board of Directors may determine.

Summary of Compensation Table (Annual Compensation)

(a) Name and Principal Position	(b) Year	(c) Salary	(d) Bonus	(e) Other annual compen sation
<ul> <li>CEO + 4 most highly compensated executive officers</li> <li>Almodiel, Ellen V. (EVP, Chief Finance and Compliance Officer)</li> <li>Chua, Baldwin T. (SVP, Hotel &amp; Leisure Development)</li> <li>Lopez, Miguel Ernesto L. (Treasurer and SVP, Office Development)</li> <li>Padilla, Nestor J. (President and Chief Executive Officer)</li> <li>Soliven, Valerie Jane L. (EVP and Chief Revenue Officer)</li> </ul>	2018	P59.5 million	P5.4 million	P 681 thousand
All other Officers and Directors	2018	P 26.0 million	P2.5 million	P5.7 million
<ul> <li>CEO + 4 most highly compensated executive officers</li> <li>Almodiel, Ellen V. (EVP, Chief Finance and Compliance Officer)</li> <li>Lopez, Miguel Ernesto L. (Treasurer and SVP, Office Development)</li> <li>Padilla, Nestor J. (President and Chief Executive Officer)</li> <li>Pineda, Ma. Lourdes L. (SVP, Business Development)</li> <li>Soliven, Valerie Jane L. (EVP and Chief Revenue Officer)</li> </ul>	2019	P65.4 million	P5.6 million	P 891.9 thousand
All other Officers and Directors	2019	P 28.6 million	P2.6 million	P4.1 million
<ul> <li>CEO + 4 most highly compensated executive officers</li> <li>Almodiel, Ellen V. (EVP, Chief Finance and Compliance Officer)</li> <li>Lopez, Miguel Ernesto L. (Treasurer and SVP, Office Development)</li> <li>Padilla, Nestor J. (President and Chief Executive Officer)</li> <li>Pineda, Ma. Lourdes L. (SVP, Business Development)</li> <li>Soliven, Valerie Jane L. (EVP and Chief Revenue Officer)</li> </ul>	2020 (estimate )	P65.4 million	P5.6 million	P 936.5 thousand
All other Officers and Directors	2020 (estimate )	P 28.6 million	P2.6 million	P4.3 million

\*In alphabetical order

# **Employment Contracts between the Company and Executive Officers**

There are no existing employment contracts with executive officers. There are no arrangements for compensation to be received from the Company in the event of a resignation, retirement or termination of the executive officer's employment or a change of control of the Company.

# **Options Outstanding**

On 2 May 2012 and 3 August 2012, the BOD and the stockholders, respectively, approved the implementation of the ESOP to be offered to all regular employees of the Parent Company including employees seconded to other affiliates or other individuals that the Board of Administrators may decide to include. The aggregate number of ESOP shares that may be issued shall not at any time exceed 3% of the issued capital stock of the Company on a fully diluted basis. The maximum numbers of shares a participant is entitled to shall be determined as a multiple of the gross basic monthly salary based on rank and performance for the year preceding the award. The option is exercisable anytime within the Option Term once vested. On 6 December2012, the SEC confirmed that the issuance of the shares under the ESOP is exempt from the registration requirements of the SRC. The ESOP was implemented in 3 January 2013.

Name	No. of Shares	Date of Grant	Exerci se Price	Market Price at the Date of Grant
CEO + 4 most highly compensated executive officers* Almodiel, Ellen V. (EVP, Chief Finance and Compliance Officer) Lopez, Miguel Ernesto L. (Treasurer and SVP, Office Development) Padilla, Nestor J. (President and Chief Executive Officer) Pineda, Ma. Lourdes L. (SVP, Business Development) Soliven, Valerie Jane L. (EVP and Chief Revenue Officer)	32,127,000	Various	P1.46	various
All Other Officers & directors	10,503,000	Various	P1.46	various
Total	42,630,000			

The outstanding options as of 30 June 2020 are as follows:

\*Alphabetically arranged

# **Other Arrangements**

Except as described above, there are no other arrangements pursuant to which any of the Company's directors and officers are compensated, or are to be compensated, directly or indirectly.

# 7. Independent Public Accountants

The external auditor of the Company is the accounting firm of Sycip, Gorres, and Velayo and Company (SGV & Co.). The accounting firm of SGV & Co. has been the Company's Independent Public Accountants

for the last 5 years. There was no event in the past 5 years where SGV & Co. and the Company had any disagreement with regard to any matter relating to accounting principles or practices, financial statement disclosure or auditing scope or procedure.

The Company has engaged SGV & Co., with Mr. Gaile A. Macapinlac as the engagement partner, for the audit of the Company's book in 2018. The Company has complied with SRC Rule 68, paragraph 3(b)(iv) re: five year rotation requirement for the signing partner.

SGV & Co. is being recommended for re-election at the scheduled Annual Stockholders' Meeting on 28 August 2020.

Representatives of SGV & Co. for the current year and for the most recently completed fiscal year are expected to be present at the Annual Stockholder's Meeting. They will have the opportunity to make a statement if they desire to do so and are expected to be available to respond to appropriate questions.

# Audit and Audit-Related Fees

The following table sets out the aggregate fees billed for each of the last three fiscal years for professional services rendered by SGV & Co.

Year ended 31 December	2017	2018	2019
Audit and Audit- related fees (net of VAT)	Php 4.9 million	Php 5.9 million	Php 7.0 million

The Audit Committee is composed of Mr. Oscar J. Hilado as Chairman and Mr. Francis Giles B. Puno and Monico V. Jacob as members.

#### 8. Compensation Plans

There are no matters or actions to be taken up in the meeting with respect to any compensation plan.

#### C. ISSUANCE AND EXCHANGE OF SECURITIES

# 9. Authorization or Issuance of Securities other than for Exchange

No action is to be taken with respect to the authorization or issuance of securities other than for exchange.

#### 10. Modification or Exchange of Securities

No action is to be taken with respect to the modification or exchange of the Company's securities

# 11. Financial and other information

The Company's consolidated financial statements were prepared in accordance with the Philippine Financial Reporting Standards and were audited by SGV & Co., in accordance with Philippine Standards on Auditing.

The Management Discussion and Analysis of the Financial Condition and Results of Operation for the

last three fiscal years required under Part IV (c) of Rule 48 are attached as **Annex C** in the Preliminary Information Statement.

The Statement of Management's Responsibility for Financial Statements as of 31 December 2019 as well as the Audited Financial Statements prepared in accordance with SRC rule 68, as amended, and Rule 68.1 are attached hereto as **Annex D** in the Preliminary Information Statement.

The financial statements for 1<sup>st</sup> quarter ended March 31, 2020 is attached hereto as Annex G in the Preliminary Information Statement. It was submitted to the SEC last June 30, 2020 and is also currently available in the company website and PSE disclosure system.

#### 12. Mergers, Consolidations, Acquisitions and Similar Measures

No action is to be taken with respect to the acquisition or disposition of any property.

#### 13. Acquisition or Disposition of Property

No action is to be taken with respect to the acquisition or disposition of any property

#### 14. Restatement of Accounts

No action is to be taken with respect to the restatement of any asset, capital or surplus account of the Company.

#### **D.** Other Matters

#### 15. Action with Respect to Reports

The following will be submitted for approval by the stockholders on the Annual Meeting of the Stockholders to be held on 28 August 2020:

- (a) Approval of the Minutes of the Annual Stockholders' Meeting held on 29 May 2019
- (b) Approval/Ratification of the 31 December 2019 Reports and the Audited Financial Statements

#### 16. Matters not required to be submitted

No action is to be taken with respect to any matter that is not required to be submitted to a vote of security holders.

# 17. Amendment of Charter, Bylaws or Other Documents

No action is to be taken with respect to Amendment of Charter, Bylaws or Other Documents to a vote of security holders.

# **18. Other Proposed Action**

(a) Ratification of the Acts of the Board of Directors, of the Executive Committee and of Management for the period covering 1 January 2019 through 31 December 2019 adopted in the ordinary course of business.

The resolutions of the Board were duly adopted in the normal course of trade or business and involve –

- i) Approval of contracts, projects, investments, and other acts which have been covered by disclosures to the PSE and the SEC;
- ii) Treasury matters, including borrowings, opening of accounts and bank transactions; and
- iii) Housekeeping matters, including the appointment of signatories and amendments thereof.
- (b) Election of the members of the Board, including the independent directors, for the ensuing year.
- (c) Election of the external auditor and fixing its remuneration.

#### **19. Voting Procedures**

(a) Vote Required For Approval: Approval of the aforementioned motions or all other matters submitted to a vote would require the affirmative vote of a majority of the shares of the Corporation's common stock present and/or represented and entitled to vote. For the election of directors, there must be present, either in person or by representative authorized to act by written proxy, the owners of the majority of the outstanding capital stock. Out of a quorum, the eleven (11) nominees getting the highest votes shall be elected as directors of the Corporation.

(b) Method by Which Votes Will Be Counted: The manner of voting is non-cumulative, except as to the election of directors. On the election of directors, each stockholder may vote such number of shares for as many persons as there are directors to be elected or he may cumulate such shares and give one candidate as many votes as the number of directors to be elected multiplied by the number of his shares shall equal, or he may distribute them on the same principle among as many candidates as he shall see fit; provided, that the total number of votes cast by him shall not exceed the number of shares owned by him multiplied by the whole number of directors to be elected. In all items for approval, each voting share of stock entitles its registered owner as of the Record Date to one vote. In light of the Covid-19 pandemic, stockholders will only be allowed to vote by appointing either a proxy or designating the Chairman of the meeting as such or electronically in absentia. Proxies shall be in writing, in digital. or electronic form, signed and/or filed, by the stockholders, in the form provided in this Information Statement or as appearing in the link provided, and shall be received by the Corporate Secretary on or before August 19, 2020. Scanned copies of the proxy form may be accepted, but the Corporation reserves the right to require the submission of the originals for authentication. A stockholder may vote electronically in absentia using the online web address: https://2020asm.e-rockwell.com/, subject to validation procedures. A stockholder voting electronically in absentia shall be deemed present for purposes of quorum. All votes will be counted and tabulated by the inspector of proxies and ballots, as supervised by the Corporate Secretary of the Corporation and the results will be validated by an independent third party. All votes shall be counted under the supervision and control of the Corporate Secretary or Asst. Corporate Secretary with the assistance of third parties as necessary

(c) Pursuant to Sections 23 and 57 of the Revised Corporation Code which allow voting through remote communication or in absentia, stockholders may access the online web portal <u>https://2020asm.erockwell.com/</u> in order to register and vote on the matters at the meeting. A stockholder voting remotely or in absentia shall be deemed present for purposes of quorum. Please refer to Annex A for a detailed listing of the requirements and procedures for Voting and Participation in the 2020 Rockwell ASM via remote communication or voting in absentia, as well as on how to join the livestream.

#### 20. Corporate Governance

Rockwell Land adopted its Manual on Corporate Governance (the "Manual) on 2 May 2012. An amended report was published last 31 July 2014 and 31 May 2017, respectively. The Company, its directors, officers and employees complied with the leading practices and principles on good governance as embodied in the Manual of Corporate Governance.

In December 2017, the SEC mandated all companies to submit an Integrated Annual Corporate Governance Repot (I-ACGR) by 31 May of each year in lieu of several reports required in the past years. The Company has submitted its I-ACGR last May 31, 2019 pursuant to SEC regulations. In recognition of the impact of the 2019 Coronavirus Disease (COVID19) pandemic on the regular operations of corporations and to ease the regulatory burden on the business sector during these trying times, the SEC extended the deadline for the filing of the I-ACGR until 30 July 2020. The company undertakes to submit I-ACGR and upload in the company website and PSE disclosure system.

Apart from the mandated Manual, Rockwell has also adopted a Corporate Code of Discipline. The Code embodies the principles and guidelines for the conduct of the business of the company and in dealing with its stakeholders.

Pursuant to the Manual of Corporate Governance, the Board has formed committees: Audit, Corporate Governance, Risk Oversight and Related Party Transactions Committees.

Rockwell also has an Internal Audit Group ("IAG") composed of Certified Public Accountants. The AIG reports to the Board through the Audit Committee. The IAG provides assurance and consulting functions for Rockwell in the areas of internal control, corporate governance and risk management. It conducts its internal audit activities in accordance with eh International Standards for Professional Practice of Internal Auditing (ISPPIA) under the Internal Professional Practices Framework.

It bears mention that the Audit Committee is chaired by an independent director. The Corporate Governance and Risk Oversight Committee are composed of four members of the board, at least one of which is an independent director.

The appointments of Rockwell's Chief Compliance, Chief Risk, Chief Revenue, Chief Audit, and Data Privacy Officers in June and August 2017 further increases governance for the protection of the rights of all the stakeholders of the company.

Rockwell has sought to keep communications open with its stockholders and encourages them to participate in the meeting of shareholders either in person or by proxy. Shareholders are free to write to the Corporate Governance Committee should they have recommendations and/or nominations for the board of directorship.

# 21. Brief description of the general nature and scope of the business of the registrant and its subsidiaries

Rockwell Land is a premier property developer for residential and commercial projects that cater to the high-end and upper-mid markets in Metro Manila. It is primarily engaged in the residential development of high-rise condominiums as well as in retail and office leasing. It entered Hotel and Leisure in 2013 with the Aruga Serviced Apartments, as well as expanded in cities outside of the National Capital Region with a mid-rise residential development in Lahug City, Cebu.

The Company was incorporated on 11 August 1975 as First Philippine Realty and Development Corporation. On 23 February1995, the name was amended to Rockwell Land Corporation. On 27 September1996, the SEC approved the increase in capital stock of the Company from P1.0 million to P6.0 billion with three major shareholders subscribing to the increase, namely: Manila Electric Company (Meralco), First Philippine Holdings Corporation (FPHC) and Benpres Holdings Corporation

(now Lopez Holdings Corporation or LPZ). Simultaneously with the increase, the Company also amended its articles of incorporation to increase in capital stock and the increase in number of directors from 5 to 11. On 4 May2000, the SEC approved the articles of merger of the Company with Hubbard Realty Holdings Inc., Farragut Realty Holdings Inc., McPherson Square, Inc., and Foggy Bottom, Inc., with the Company as the surviving entity. In July 2008, the SEC approved the Company's increase in authorized capital stock from P6.0 billion divided into 6,000,000,000 Common Shares with P1.00 par value each to P9.0 billion divided into 8,890,000,000 Common Shares with the same par value and 11,000,000,000 Preferred Shares with a P0.01 par value each with existing shareholders subscribing to the increase in capital. In August 2009, LPZ sold its share in the Company to FPHC therefore leaving the Company with only two (2) major shareholders, namely Meralco and FPHC.

On 28 February 2012, the SEC approved the amendment to the First Article of the Articles of Incorporation of the Company changing its name from "Rockwell Land Corporation" to: "ROCKWELL LAND CORPORATION doing business under the name and style of Powerplant Mall; Powerplant Cinemas; and Edades Serviced Apartments".

On 27 February 2012, the Board of Directors of Meralco approved the declaration of its 51% ownership in the Company as property dividend in favor of common stockholders of record as of 23 March 2012, except for foreign common shareholders who were paid the cash equivalent of the property dividend. Consequently, the Company became a public company having more than 200 shareholders. The property dividend was paid on 11 May 2012 wherein FPHC received property dividends from Meralco in the form of 125,079,016 common shares of the Company. On the same date, the Company acquired 126,620,146 common shares from Meralco, representing the foreign shareholders' entitlement from the property dividend distribution, at P1.4637 per share. The Company was listed in the Philippine Stock Exchange (PSE) on 11 May 2012.

On 28 June 2012 and 27 July2012, FPHC purchased additional shares of the Company from Beacon Electric Asset Holdings, Inc. and San Miguel Corporation, respectively.

As of 10 July 2020, FPHC owns 90.74% of the Company's common and preferred shares.

# **Subsidiaries and Affiliates**

Rockwell Integrated Property Services, Inc. (RIPSI), a wholly owned subsidiary of the Company, was incorporated in February 19, 1999 to establish, own, manage, operate and carry on the business of maintaining and cleaning buildings and other facilities. To date, RIPSI manages twenty (20) 5 properties. These properties consist of the various Rockwell residential condominium buildings located in the Rockwell Center in Makati City, The Grove in Pasig City, East Bay Residences in Muntinlupa, and 32 Sanson in Cebu City, as well as the townhouse and midrise developments of Alvendia in San Juan, and 205 Santolan and 53 Benitez in Quezon City.

Rockwell Primaries Development Corporation ("Primaries", formerly Rockwell Homes Inc., and Primaries Development Corporation) a wholly owned subsidiary of the Company, was incorporated in September 2012 to primarily cater to the broader market under a second brand "Rockwell Primaries". The subsidiary envisions itself to be the preferred developer in terms of providing exceptional and quality living at a more affordable price. Primaries commenced operations in mid2013 with the launch of its first project, 53 Benitez, located in Quezon City. Its second project, The Vantage at Kapitolyo in Pasig City, was launched in 2015. 53 Benitez was completed in 2016 and The Vantage by 2021.

Stonewell Development Corporation Inc., a wholly owned subsidiary of the Company, was also incorporated in September 2012 to develop socialized and economic housing projects for the Parent Company.

Primaries Properties Sales Specialist Inc. (PPSSI), a wholly owned subsidiary, was incorporated in November 2012 primarily to as act the sales and marketing arm of Primaries. Operations were discontinued in 2017.

Rockwell Hotels & Leisure Management Corporation (Rockwell Hotels), a wholly owned subsidiary of the Company, was incorporated in June 20, 2013 for the management of hotel and resort operations. It currently manages the operations of Aruga Serviced Apartments at the Edades Tower and Garden Villas, Makati City.

Retailscapes Inc., a wholly owned subsidiary of the Company, was incorporated in November 2014 to develop and operate pocket retail projects of the Company. Its first project, the Santolan Town Plaza was launched with the opening of the cinemas and some retail stores last December 2017.

Rockwell Primaries South Development Corporation (Rockwell Primaries South), formerly ATR KimEng Land, Inc., which was 60% owned by Rockwell Primaries Development Corporation (Rockwell Primaries) and 40% owned by ATR Holdings, Inc. and Dragon Eagle International Limited. Last July 29, 2019, the Parties entered into a Share Sale and Purchase Agreement wherein Rockwell Primaries bought the 40% shared owned by ATR Holdings, Inc and Dragon Eagle International. Rockwell Primaries South will complete the development of the undeveloped portion (61,787 square meters) of the Tribecca Private Residences located along the East Service Road in Muntinlupa City. The new development was launched in October 2016 as East Bay Residences, with The Fordham, the first of the five towers to be developed.

Rockwell MFA Corporation (Rockwell MFA) is a joint venture between the Company and by Mitsui Fudosan (Asia) Pte. Ltd. (Mitsui) through SEAI Metro Manila One, Inc., which was incorporated in the Philippines and registered with the Philippine Securities and Exchange Commission (SEC) on August 22, 2017. The Company owns 80% of the business. It's first project, The Arton West, was launched in July 2017.

Rockwell Carmelray Development Corporation (Rockwell Carmelray), formerly Carmelray Property Holdings Inc., is a joint venture between the Company and by the Yulo family's Carmelray Property Holdings and San Ramon Holdings, which was incorporated in the Philippines and registered with the Philippine Securities and Exchange Commission (SEC) on July 5, 2018. On August 8, 2018, the Company purchased 14.7% interest in RCDC, equivalent to 450,000 common shares. On November 20, 2019, it subscribed to an additional 240.9 million Class A redeemable preferred shares, representing 37.6% of the total issued and outstanding shares of RCDC. As a result, the Company owns 52.16% of the business as of December 2019. The first phase of the project, Rockwell South was launched last September 2019.

The Company also has ownership in Rockwell Leisure Club Inc. (RLCI), owning 1,491 ordinary shares and 53% of 1,500 proprietary shares. Overall share of Rockwell Land to RLCI is at 76.4% by the end of 2019. RLCI is a non-profit premier leisure club created to complement Rockwell Land's exclusive lifestyle concept. Opened in December 1999, the Rockwell Club offers its resident members and proprietary shareholders a first-class social, sports and recreational facility within the Rockwell Center

The financial statements of these wholly-owned subsidiaries were consolidated in the Company's attached Audited Financial Statements.

#### 22. Market Price and Dividends

- (1) Market Information
- (a) The registrant's common equity is being traded at the Philippine Stock Exchange under the ticker "ROCK".
- (b) STOCK PRICES

	Common	
	High	Low
2018		
First Quarter	1.97	1.93
Second Quarter	2.04	2.00
Third Quarter	1.98	1.92
Fourth Quarter	2.01	1.99
2019		
First Quarter	2.17	1.95
Second Quarter	2.23	1.94
Third Quarter	2.52	2.09
Fourth Quarter	2.37	2.03
2020		
First Quarter	2.18	1.44
Second Quarter	1.68	1.40

ROCK closed at P1.60 per share as of July 10, 2020.

# 23. Holders

- (a) There are 46,246 Common Stockholders as of 10 July 2020.(b) Top 20 Stockholders of Common Shares as of 10 July 2020.

			% TO
	NAME	NO. OF SHARES	TOTAL
1	FIRST PHILIPPINE HOLDINGS CORPORATION	5,296,015,375.00	86.58%
2	PCD NOMINEE CORPORATION (FILIPINO)	537,321,406	8.78%
3	PCD NOMINEE CORPORATION (FOREIGN)	110,432,083	1.81%
4	MANTES CORPORATION	32,373,508	0.53%
5	PADILLA,NESTOR J.	15,000,001	0.25%
6	YAN, LUCIO W.	1,136,324	0.02%
7	CHENG, CHARLOTTE CUA	886,422	0.01%
8	AVESCO MARKETING CORPORATION	801,574	0.01%
9	B. P. INSURANCE AGENCY, INC.	792,139	0.01%
10	MAKATI SUPERMARKET CORPORATION	677,238	0.01%
11	CROSLO HOLDINGS CORPORATION	584,297	0.01%
12	CARLOS, JOSE IGNACIO A.	455,667	0.01%
13	TAN, LOZANO A.	422,730	0.01%
14	FLORDELIZA, VIRGILIO CACHERO	398,550	0.01%
15	AQUINO,ANTONINO T.,&/OR EVELINA S. AQUINO	377,231	0.01%
16	BP INSURANCE AGENCY, INC.	328,969	0.01%
17	FORESIGHT REALTY & DEVELOPMENT		
	CORPORATION	305,353	0.00%
18	GALLINERO, TEODORO OLIVARES	266,331	0.00%
19	ONG, TIONG	255,969	0.00%
20	ALMAZORA, ROBERTO REYES	246,150	0.00%

Stockholders of Preferred Shares as of 10 July 2020:

00 100%
0

Equity Ownership of Foreigners on a per class basis as of 10 July 2020:

Type of Share	Number of Foreign Shares	Foreign Ownership Level
Common Shares Preferred Shares	110,510,204	1.81% 0%

# 24. Dividends

(a) Dividend History

Year	Common	Preferred
2019	₽0.0831 per share	₽0.0006 per share
2018	P 0.0683 per share	₽ 0.0006 per share
2017	₽0.0594 per share	₽0.0006 per share

# (b) Dividend Policy

Subject to the preferential dividend right of the Preferred Shares, each holder of a Common Share is entitled to such dividends.

The Board of Directors during the organizational meeting on 29 May 2013 have adopted a dividend policy of declaring as dividends 20% of prior year's Net Income after Tax (NIAT).

The Company's amended by-laws provide that the Board of Directors shall have the power and authority to fix and determine and from time to time vary, the amount to be reserved as working capital, to meet contingencies, to provide for the utilization of dividends and/or for other purposes, to such extent, in such manner and upon such terms as the Board of Directors shall deem expedient in order to determine the part of the nets profits or surplus which shall be declared and paid as dividends; and generally to fix and determine the use and disposition of any net profits or surplus.

The Preferred Shares currently outstanding will earn a cumulative dividend of 6% per annum. The Preferred Shares do not participate in dividends declared in relation to Common Shares.

(c) Restriction on the Payment of Dividends under the Notes Facility Agreement

Under the Fixed Rate Corporate Notes Facility Agreement dated 27 November 2012 among Rockwell Land, First Metro Investment Corporation and PNB Capital & Investment Corporation as Joint Lead Arrangers, Metropolitan Bank & Trust Company – Trust Banking Group as Facility Agent and the Philippine National Bank – Trust Banking Group as the Paying Agents (the "Notes Facility Agreement"), the Company, without the written consent of the Majority Noteholders (as this term is defined in the Notes Facility Agreement), shall not declare, pay or distribute dividends to its stockholders (other than dividends payable solely in shares of its capital stock) if payment of any sum due is in arrears or such declaration, payment or distribution shall result in a violation of the Current Ratio (as this term is defined in the Notes Facility Agreement) of 1:1 and the consolidated Debt-to-Equity Ratio (as this term is defined in the Notes Facility Agreement) not exceeding 2.0x.

# 25. Recent Sales of Unregistered or Exempt Securities including Recent Issuance of Securities Constituting an Exempt Transaction

(a) Recent Sales of Unregistered Securities

There were no sales of unregistered securities during the past three years.

(b) Exempt Transactions and Securities

There were no exempt transactions and securities issued during the past three years.

# CERTIFICATION

Upon written request of a stockholder, the Company undertakes to furnish said stockholder with a copy of the Company's Annual Report or SEC Form 17-A free of charge. Any written request for a copy shall be addressed to the following:

Ellen V. Almodiel, Executive Vice-President, Chief Finance and Compliance Officer Rockwell Land Corporation 8 Rockwell Rockwell Center, Makati City 1200

At the discretion of management, a charge may be made for exhibits, provided that such charge is limited to reasonable expenses incurred by the Company in furnishing such exhibits.

After reasonable inquiry and to the best of my knowledge and belief, I certify that the information set forth in this report is true, complete and correct. This report is signed in the City of Makati on 17 July 2020.

By:

Enrique I. Quiason Corporate Secretary

### **ROCKWELL LAND CORPORATION**

### ANNEX

А.	Registration and Validation Procedures for the 2020 ASM	Attached
В.	Certification on the Qualifications and Disqualifications of Independent Directors	Attached
C.	Management Discussion and Analysis of Financial Condition and	
	Results of Operations from 2017-2019	Attached
D.	Statement of Management's Responsibility for Financial Statements	
	as of 31 December 2019 as well as the Audited Financial Statements	Attached
E.	Supplementary Information on the Audited Financial Statements	Attached
F.	Report of the Audit Committee	Attached
G.	SEC Form 17-Q for the first quarter of 2020	Attached
H.	Use of Proceeds for Php 5.0 Billion Retail Bonds	Attached

### SECURITIES AND EXCHANGE COMMISSION

## **SEC FORM 20-IS**

### **INFORMATION STATEMENT PURSUANT TO SECTION 20**

### 1. Check the appropriate box:

[x] Preliminary Information Statement

[] Definitive Information Statement

### 2. Name of Registrant as specified in its charter:

ROCKWELL LAND CORPORATION

## 3. Province, country or other jurisdiction of incorporation or organization

MAKATI CITY, PHILIPPINES

- 4. SEC Identification Number: 62893
- **5. BIR Tax Identification Code:** 004 710 062 000

### 6. Address of principal office:

2/F 8 Rockwell, Hidalgo Drive, Rockwell Center Makati City, 1200

7. **Registrant's telephone number, including area code:** (632) 793 0888

### 8. Date, time and place of the meeting of security holders:

Date	:	28 August 2020
Time	:	9:00 am
Place	:	virtually via this link: <u>https://2020asm.e-rockwell.com/</u>

# 9. Approximate date on which the Information Statement is first to be sent or given to security holders:

6 August 2020

### **10.** Name of Person Filing the Statement: Rockwell Land Corporation By: Enrique I. Quiason, Corporate Secretary

Address and Telephone No.: 2F 8 Rockwell, Hidalgo Drive, Rockwell Center, Makati City 1200/ Telephone No. 793-0088

### 11. Securities registered pursuant to Section 8 and 12 of the Securities Regulation Code (SRC):

### a. Authorized Capital Stock:

Php 9,000,000,000 divided into 8,890,000,000 Common Shares, each with a par value of Php1.00 and 11,000,000,000 Preferred Shares, with a par value of Php 0.01

### b. Number of Shares Outstanding as of 30 June 2020:

6,116,762,198 Common Shares with a par value of Php 1.00 per share 2,750,000,000 Preferred Shares with a par value of Php 0.01 per share

### c. Bonds outstanding as of 30 June 2020:

P5,000,000,000 Seven Year and a Quarter Bonds due 2021

### 12. Are any or all of these securities listed on the Philippine Stock Exchange?

Yes [X] No [ ]

6,243,382,344 Common shares, including 126,620,146 Common Shares in treasury

#### **EXPLANATION OF AGENDA ITEMS**

### 1. <u>Call to Order</u>

The Chairman will call to order the Annual Stockholders' Meeting.

### 2. <u>Proof of Required Notice</u>

The Corporate Secretary, Atty. Enrique I. Quiason, will be asked to certify that copies of the Notice and Agenda of the meeting, among others, were effectively served upon the stockholders entitled to the same, including the, dates of posting at the PSE's Edge system and the Corporation's website as well as of publication of the notice in the newspapers of general circulation. The Corporate Secretary will then certify whether or not, based on the number of shares present personally or represented by proxy, a quorum exists for a valid meeting. If necessary, he will also explain the rules for the orderly conduct of business at the meeting.

Pursuant to Sections 23 and 57 of the Revised Corporation Code which allow voting through remote communication or in absentia, stockholders may access the online web portal <u>https://2020asm.erockwell.com/</u>, in order to register and vote on the matters at the meeting. A stockholder voting remotely or in absentia shall be deemed present for purposes of quorum. Please refer to Annex A to the Preliminary Information Statement for a detailed listing of the requirements and procedures for Voting and Participation in the 2020 Rockwell ASM via remote communication or voting in absentia, as well as on how to join the livestream.

### 3. Determination of Quorum & Voting Procedures / Submission of Questions from the Stockholders

The Corporate Secretary will further certify the presence of a quorum. The holders of record for the time being of a majority of the stock of the Corporation then issued and outstanding and entitled to vote, represented in person or by proxy, shall constitute a quorum for the transaction of business. Pursuant to Sections 57 and 23 of the Revised Corporation Code which allow voting through remote communication or in absentia by the stockholders and as further approved by the Board, the Corporation would have set up a designated website which may be accessed by the stockholders to register and vote on the matters at the meeting through remote communication or in absentia. Questions and comments may be submitted through a designated link or email during registration and up to a specified date. A stockholder who votes through remote communication or in absentia shall be deemed present for purposes of quorum.

The website platform shall state the proposed resolutions for consideration by the stockholders. Stockholders must register to signify their intention to participate in the meeting by remote communication to be included in the determination of quorum, together with stockholders who voted in absentia and by proxy.

Voting shall only be allowed for stockholders registered through the website platform or through the Chairman of the meeting as proxy. Detailed requirements and instructions pertaining to registration can be found on <u>https://2020asm.e-rockwell.com/</u> and in Annex A to the Preliminary Information Statement.

For all items on the agenda for approval, the affirmative vote of at least a majority of the issued and outstanding stock entitled to vote and represented at the meeting will be required for approval. Each outstanding share of stock entitles the registered holder to one vote. The election of directors will be by plurality of votes and every stockholder shall be entitled to cumulate his votes. All votes received shall be tabulated by the Office of the Corporate Secretary and the results will be validated by Rizal Commercial Banking Corporation (RCBC) Stock Transfer Processing Section, the company's stock transfer agent. The meeting proceedings will be recorded in audio and video format.

### 4. Approval of the Minutes of the Annual Stockholders' Meeting held on May 29, 2019

The minutes of the previous annual stockholders' meeting held on May 29, 2019 has been made available on the Company's website <u>https://www.e-rockwell.com/partner-with-us/company-disclosures/</u> A resolution on this item requires the approval of a majority of the votes of the stockholders present and eligible to vote. The minutes of the annual stockholders' meeting held on May 29, 2019 contain discussions of the following items:

- Approval of the Minutes of the Annual Stockholders' Meeting held on May 30, 2018
- Report of the President and Discussions of Questions from the Stockholders
- Approval of Audited Financial Statements for the Year Ended December 31, 2018;
- Election of the Directors
- Ratification and approval of the acts of Board, the Officers and Management for the fiscal year 2019;
- Appointment of External Auditors;
- Adjournment

### 5. <u>Report of the Chairman and the President</u>

The President and Chief Executive Officer will render the Report of Management on the company's performance in 2019, as reflected in the audited financial statements.

### 6. <u>Approval/ Ratification of the Reports and Audited Financial Statements / Responses to the Questions Raised</u>

The audited financial statements (AFS) as of December 31, 2019 will be presented for approval of the stockholders. The stockholders will be requested to approve the management reports and to ratify the board's approval of the Audited Financial Statements. At this point, the Chairman will ask if there are any questions that have been submitted by the stockholders and shall endeavor to have these responded to depending on the time available. A copy of the Annual Report will be available on the website.

### 7. Ratification of the Acts of the Board of Directors and of Management

This will cover all acts and resolutions adopted by the board of directors and management since January 1, 2019 until December 31, 2019. These cover matters entered into in the ordinary course of business, with those of significance having been covered by the proper disclosures to the Securities and Exchange Commission and the Philippine Stock Exchange in accordance with applicable disclosure rules. A resolution on this agenda item requires the approval of a majority of the votes of stockholders present and eligible to vote.

### 8. <u>Election of Directors</u>

Pursuant to the Corporation's By-Laws, Manual of Corporate Governance, and applicable rules of the Securities and Exchange Commission, any stockholder, including minority stockholders, may submit nominations for the election of directors. The Corporate Governance Committee determines whether the nominees for the Board of Directors including the independent directors, have all the qualifications and none of the disqualifications for endorsement to the Board. As of July 17, 2020, the Corporate Governance Committee received nominations for directors and found such nominees to have all the qualifications and none of the disqualifications to serve as directors. The names of the nominees and their respective profiles, including directorships in listed companies, are duly indicated in the Information Statement. The election of directors will be done by plurality of votes using cumulative voting and voting by poll.

### 9. Appointment of External Auditors

The Audit Committee has recommended the re-appointment of SyCip, Gorres, Velayo & Co. as external auditors for the ensuing year. The profile of the firm is duly indicated in the Information Statement. A resolution on this agenda item requires the approval of a majority of the votes of stockholders present and eligible to vote.

### 10. Other Matters

Under SEC Memorandum Circular No. 14, Series of 2020, stockholders who alone, or together with other shareholders, hold at least five percent (5%) of the outstanding capital stock of FPH, shall have the right to include items on the agenda prior to the annual stockholders meeting.

[The Company did not receive any such request to include items on the agenda in accordance with the Memorandum Circular before the filing of this Preliminary Information Statement.] Items added on the agenda pursuant to the Memorandum Circular after the filing of this Preliminary Information Statement shall be filed under Other Business.

This section covers consideration of other business that may properly come before the meeting. The Chairman of the meeting will entertain other comments, questions, or proposals or points of clarification from the stockholders.

Upon confirmation by the Corporate Secretary that there are no other matters to be considered, the Chairman shall declare the meeting adjourned.

### **PROXY FORM**

Date:

### Item 1. Identification

This proxy will serve to nominate, constitute and appoint \_\_\_\_\_\_, as my attorney and proxy, to represent me at the Annual Meeting of the Stockholders of the Corporation scheduled on August 28, 2020 at 9:00 a.m virtually via this link: <u>https://2020asm.e-rockwell.com/</u> and any adjournment(s) thereof, as fully and to all intents and purposes as I might or could if present and voting in person, hereby ratifying and confirming any and all action taken on matters which may properly come before such meeting or adjournment(s) thereof.

### Item 2. Instruction

By affixing his/her signature on the space provided below, the undersigned stockholder hereby directs the said proxy to vote on the agenda items set forth below as he/she has expressly indicated by marking the same with an "X", failing which, his/her said proxy shall exercise full discretion in acting thereon. If the undersigned stockholder fails to indicate his/her vote on the items specified below, this shall serve to authorize his/her proxy to exercise full discretion to act,

Please be advised that proxies are validated by the Company's stock and transfer agent, Rizal Commercial Banking Corporation (RCBC). RCBC Stock Transfer Processing Section. The record date for the stockholders entitled to attend and to vote in the said meeting is **July 10, 2020**.

### Item 3. Revocability of Proxy

This proxy shall be valid for the Annual Stockholders Meeting scheduled on August 28, 2020 or any adjournment thereof. It shall be for a maximum period of five (5) years, unless withdrawn by the undersigned stockholder by written notice duly filed with the Corporate Secretary. This proxy shall not be valid where the undersigned stockholder personally appears and registers in the stockholders meeting. The proxy may not be withdrawn if coupled with an interest.

Proposal		Action	
	FOR	AGAINST	ABSTAIN
<ol> <li>Approval of Minutes of the Annual Stockholders' Meeting held on May 29, 2019</li> </ol>			
<ol> <li>Approval/ Ratification of the Reports and the Audited Financial Statements for the Year Ended December 31, 2019</li> </ol>			
3. Ratification of the Acts of the Board and of Management			
4. Election of Directors			
Manuel M. Lopez			
Oscar M. Lopez			
Federico R. Lopez			
Eugenio Lopez III			
Nestor J. Padilla			
Miguel Ernesto L. Lopez			
Francis Giles B. Puno			
Jose Valentin A. Pantangco, Jr.			
Oscar J. Hilado (Independent Director)			
Monico V. Jacob (Independent Director)			1
Albert F. Del Rosario (Independent Director)			

5. Appointment of Sycip, Gorres, Velayo & Co. as External Auditors		
<ol> <li>Consideration of such other business as may properly come before the meeting, including items added by stockholders pursuant to Memorandum Circular No. 14, series of 2020.</li> </ol>		

IN WITNESS WHEREOF, I have hereunto set my hand at \_\_\_\_\_, this \_\_\_\_\_, 2020.

(Printed Name of Stockholder & Signature)

(Witness)

NOTE: The Proxy should be received by 6:00 p.m. on or before August 19, 2020

(a) physically at the office of the Corporation's transfer agent at :

Rizal Commercial Banking Corporation (RCBC) RCBC Stock Transfer Processing Section Ground Floor West Wing, GPL (Grepalife) Building 221 Sen. Gil Puyat Avenue corner Pasong Tamo St. Makati City, Metro Manila, Philippines Attention: Antonio B. Madrid Jr Tel: +632 8927566

or (b) via email sent 2020asm@rockwell.com.ph

:

or (c) in digital/electronic form at <a href="https://2020asm-e.rockwell.com/">https://2020asm-e.rockwell.com/</a>

Proxies shall be validated beginning on August 7, 2020 until August 19, 2020. The Proxy need not be notarized.

THIS PROXY FORM IS BEING PROVIDED AS A SAMPLE FOR USE BY THE STOCKHOLDERS SHOULD THEY WISH TO ACCOMPLISH THE SAME. IT IS NOT BEING SOLICITED ON BEHALF OF THE CORPORATION OR ITS MANAGEMENT. THE CORPORATION OR ITS MANAGEMENT IS NOT ASKING YOU FOR A PROXY AND YOU ARE NOT REQUESTED TO SEND MANAGEMENT PROXY.

### **ROCKWELL LAND CORPORATION**

### **INFORMATION REQUIRED IN INFORMATION STATEMENT**

This information statement is dated 17 July 2020 and is being furnished to the stockholders of record of Rockwell Land Corporation ("Rockwell Land" or the "Company") as of 10 July 2020 in connection with the Annual Stockholders Meeting.

### A. GENERAL INFORMATION

#### 1. Date, time and place of meeting of security holders:

Date	:	28 August 2020
Time	:	9:00 am
Place	:	virtually via this link: <u>https://2020asm.e-rockwell.com/</u>

The principal office of the Company is at 2F 8 Rockwell, Hidalgo Drive, Rockwell Center, Makati City, Metro Manila, 1200.

### **Record Date:**

10 July 2020

### Approximate date of which the Information Statement is first to be sent to security holders:

06 August 2020

### 2. Right of Appraisal

A stockholder has a right to dissent and demand payment of the fair value of his share (i) in case any amendment to the articles of incorporation has the effect of changing or restricting the rights of any stockholders or class of shares or of authorizing preferences over the outstanding share or of extending or shortening the term of corporate existence; (ii) in case any sale, lease, mortgage or disposition of all or substantially all the corporate property or assets; (iii) in case of merger or consolidation; and (iv) Investing of funds in another business for the purposes other than the primary purpose.

If, at any time after this Information Statement has been sent out, an action which may give rise to the right of appraisal is proposed at the meeting, any stockholder who voted against the proposed action and who wishes to exercise such right must make a written demand, within thirty (30) days after the date of the meeting or when the vote was taken, for the payment of the fair market value of his shares. The value shall be determined as of the day prior to the date when the vote was taken, excluding any appreciation or depreciation in anticipation of such corporate action. Upon payment, he must surrender his certificate of stock. No payment shall be made to any dissenting stockholder unless the Corporation has unrestricted retained earnings in its books to cover such payment. Within ten (10) days after demanding payment for his shares, a dissenting stockholder shall submit to the Corporation the certificate(s) of stock representing his shares for notation that the shares are dissenting shares.

There are no matters or proposed corporate actions which may give rise to a possible exercise by security holders of their appraisal rights under the Title X of the Revised Corporation Code of the Philippines.

### **RIGHT TO DIVIDENDS**

In accordance with Article IX, Section 1 of the New By-Laws of the Corporation, the Board of Directors shall have power and authority to, among other things, fix and determine, and from time to time vary, the amount to be reserved, over and above its capital stock paid in, as working capital, to meet contingencies, to provide for the equalization of dividends and determine the use and disposition of the working capital and of any amounts so reserved, and to determine whether any what part of the net profits or surplus shall be declared and paid as dividends and fix the times for the declaration and payment of such dividends.

### 3. Interest of Certain Persons in or Opposition to Matters to be acted upon

- (a) No director, officer, or nominee for election as director or associate of any of the foregoing has any substantial interest in any matter to be acted upon, other than election to office.
- (b) No director has informed the Company that he intends to oppose any action to be taken at the meeting.

### **B. CONTROL AND COMPENSATION INFORMATION**

### 4. Voting Securities and Principal Holders Thereof

- (a) The Company has 6,116,762,198 Common Shares issued and outstanding as of 10 July 2020. The Company also has 2,750,000,000 voting Preferred Shares issued and outstanding as of 10 July 2020. Every stockholder shall be entitled to one vote for each share of stock held as of the established record date.
- (b) All stockholders of record as of 10 July 2020 are entitled to notice of and to vote at the Company's Stockholders" Meeting.
- (c) Section 6 of the Company's By-Laws provides that except as otherwise provided by law, each stockholder of record shall be entitled at every meeting of stockholders to one vote for each share of stock standing in his name on the stock books of the Company, which vote may be given personally or by attorney or authorized in writing. The instrument authorizing as attorney or proxy to act as such shall be exhibited to the Secretary if he shall so request. In the election of directors, each stockholder entitled to vote may cumulate and distribute his votes in accordance with the provisions of the Corporation Law.

### Security Ownership of Certain Record and Beneficial Owners and Management

(d) Security Ownership of Certain Record and Beneficial Owners as of 10 July 2020.

Title of Class	Name and Address of Record Owner and Relationship with Issuer	Name of Beneficial Owner and Relationship with Record Owner	Citizen- ship	No. of Shares Held	% of Class	% of Out- standing Shares
-------------------	--	---	------------------	-----------------------	---------------	---------------------------------

Common Shares	6 <sup>th</sup> Floor Rockwell Business Center Tower 3, Ortigas Avenue, Pasig City 1604	First Philippine Holdings Corporation is the beneficial and record owner of the shares indicated Proxy – Federico R. Lopez, Chairman & CEO of FPH &/or Francis Giles B. Puno, President & COO of FPH	Filipino	5,296,015,375	86.58%	59.73%
Common Shares	PCD Nominee Corporation 37/F Enterprise Tower I, Ayala Ave., cor. Paseo de Roxas, Makati City Stockholder	PCD Nominee Corporation is the record owner but not the beneficial owner which are owned beneficially by the investing public	Filipino	537,315,121	8.78%	6.06%
Common Shares	PCD Nominee Corporation 37/F Enterprise Tower I, Ayala Ave., cor. Paseo de Roxas, Makati City Stockholder	PCD Nominee Corporation is the record owner but not the beneficial owner which are owned beneficially by the investing public	Foreign	110,432,083	1.81%	1.24%
Common Shares	Various	Various		172,999,619	2.83%	1.96%
TOTAL OU	TSTANDING COMMO	ON SHARES		6,116,762,198		
Voting Preferred Shares	6 <sup>th</sup> Floor Rockwell Business Center Tower 3, Ortigas Avenue, Pasig City 1604	First Philippine Holdings Corporation is the beneficial and record owner of the shares indicated Proxy – Federico R. Lopez, Chairman & CEO of FPH &/or Francis Giles B. Puno, President & COO of FPH	Filipino	2,750,000,000	100.0%	31.01%
	TSTANDING PREFER	RRED SHARES	•	2,750,000,000	100.0%	
TOTAL OU	TSTANDING SHARES	5		8,866,762,198		100%

Security Ownership of Management as of 10 July 2020.

To the best of the knowledge of the Company, the following are the shareholdings of the directors and officers:

Title of Class	Name of Beneficial OwnerAmount and Nature of Beneficial Ownership		Citizenship	% of Total Outstanding Shares
Common Shares	Manuel M. Lopez	2,959,173	Filipino	0.0484%
Common shares	Chairman	(direct/indirect)	Filipilio	0.0464%
Common Shares	Oscar M. Lopez	174,898	Filipipo	0.0029%
Common Shares	Director (direct/indirect) Filipino		гшршо	0.0029%

Title of Class	Name of Beneficial Owner	Amount and Nature of Beneficial Ownership	Citizenship	% of Total Outstanding Shares
Common Shares	Federico R. Lopez Vice Chairman	1 (indirect)	Filipino	0.0000%
Common Shares	Nestor J. Padilla Director, President & CEO	21,150,001 (direct/indirect)	Filipino	0.3458%
Common Shares	Miguel Ernesto L. Lopez Director, Treasurer & Senior Vice President, Office Development	243,694 (direct/indirect)	Filipino	0.0040%
Common Shares	Eugenio L. Lopez III Director	1 (indirect)	Filipino	0.0000%
Common Shares	Francis Giles B. Puno Director	5,656 (direct)	Filipino	0.0001%
Common Shares	Jose Valentin A. Pantangco, Jr. Director	1 (direct)	Filipino	0.0000%
Common Shares	Oscar J. Hilado Independent Director	1 (direct)	Filipino	0.0000%
Common Shares	Monico V. Jacob Independent Director	2 (direct)	Filipino	0.0000%
Common Shares	Albert F. Del Rosario Independent Director	2,818 (direct)	Filipino	0.0000%
Common Shares	Enrique I. Quiason Corporate Secretary	3,575 (direct)	Filipino	0.0001%
N.A.	Esmeraldo C. Amistad Asst. Corporate Secretary	None	Filipino	N.A.
Common Shares	Valerie Jane L. Soliven Executive Vice-President & Chief Revenue Officer	28,000 (indirect)	Filipino	0.0005%
N.A.	Ellen V. Almodiel Executive Vice-President, Chief Finance and Compliance Officer	None	Filipino	N.A.
Common Shares	Ma. Lourdes L. Pineda Senior Vice-President, Business Development	141,272 (direct/indirect)	Filipino	0.0023%
N.A.	Davy T. Tan Senior Vice President, Business Development	None	Filipino	N.A.
Common Shares	Manuel L. Lopez, Jr. President of Rockwell Leisure Club. Inc. and Adviser to BOD	75,001 (direct/indirect)	Filipino	N.A.
Common Shares	Estela Y. Dasmariñas Vice-President, Human Resources	1,882 (direct)	Filipino	0.0000%
N.A.	Jovie Jade L. Dy Vice President, Residential Sales	None	Filipino	N.A.
N.A.	Christine T. Coqueiro	None	Filipino	N.A.

Title of Class	Name of Beneficial Owner	Amount and Nature of Beneficial Ownership	Citizenship	% of Total Outstanding Shares
	Vice President, Retail Development			
N.A.	Angela Marie B. Pagulayan Vice President, Hotel Development	None	Filipino	N.A.
N.A.	Jesse S. Tan Vice President, Office Development	None	Filipino	N.A.
N.A.	Alexis Nikolai S. Diesmos Vice President, Project Development	None	Filipino	N.A.
N.A.	Geraldine B. Brillantes Assistant Vice President and GM, Rockwell Leisure Club	None	Filipino	N.A.
N.A.	Rica L. Bajo Assistant Vice President, Finance and Accounting Chief Risk and Data Privacy Officer	None	Filipino	N.A.
N.A.	Romeo G. Del Mundo, Jr. Assistant Vice President, Internal Audit and Chief Audit Officer	None	Filipino	N.A.

### **Voting Trust**

As of the date of this Information Statement, there are no persons holding more than 5% of the Common Shares of the Company under a voting trust or similar agreement. The original shareholders of Rockwell Land agreed that certain board resolutions of the Company shall be reached by consensus and mutual consent.

### Change in Control

No change of control in the Company has occurred since the beginning of its last fiscal year.

The Company's amended articles of incorporation or amended by-laws do not contain provisions that would delay, defer or prevent a change in control of the Company. Under the Company's amended articles of incorporation and amended by-laws, holders of Preferred Shares are entitled to voting rights. Further, Preferred shares can only be transferred to (a) Philippine citizens and (b) to a corporation of which at least 60% of the total outstanding equity capital is beneficially owned by Philippine citizens and which is not in competition with the Manila Electric Company ("Meralco"), Lopez Holdings Corporation (formerly "Benpres Holdings Corporation"; "Lopez Holdings"), First Philippine Holdings Corporation ("FPH"), or any of their affiliates. The Preferred Shares constitute 31.01% of the Company's outstanding capital stock. As of 10 July 2020, FPH's combined ownership of the Company's Preferred Shares and Common Shares was 90.74% of the total outstanding voting capital stock.

### 5. DIRECTORS AND EXECUTIVE OFFICERS

The overall management and supervision of the Company is undertaken by the Board of Directors. There are 11 members of the Board of Directors. The regular directors were elected during the annual meeting of the stockholders held on 30 May 2019, to serve for a term of one year and until their successors are elected and qualified. The composition of the Company's Board of Directors is as follows:

Manuel M. Lopez Oscar M. Lopez Federico R. Lopez Eugenio L. Lopez III Nestor J. Padilla (Executive Director) Miguel Ernesto L. Lopez (Executive Director) Francis Giles B. Puno Jose Valentin A. Pantangco, Jr. Oscar J. Hilado (Independent Director) Monico V. Jacob (Independent Director) Albert F. Del Rosario (Independent Director)

The Company's key executive officers are as follows:

Nestor J. Padilla Miguel Ernesto L. Lopez Valerie Jane Lopez-Soliven Ellen V. Almodiel	President & Chief Executive Officer Senior Vice-President – Office Development & Treasurer Executive Vice-President and Chief Revenue Officer Executive Vice-President, Chief Finance and Compliance Officer
Maria Lourdes Lacson-Pineda	Senior Vice-President – Business Development
Davy T. Tan	Senior Vice-President – Business Development
Manuel L. Lopez, Jr.	President of Rockwell Leisure Club. Inc. & Adviser to the Board of Directors
Estela Y. Dasmarinas	Vice-President - Human Resources
Angela Marie B. Pagulayan	Vice-President – Hotel & Leisure Development
Jovie Jade L. Dy	Vice-President – Residential Sales
Christine T. Coqueiro	Vice-President and GM- Retail Development
Jesse S. Tan	Vice-President – Office Development
Alexis Nikolai S. Diesmos	Vice-President- Project Development
Geraldine B. Brillantes	Assistant Vice-President and GM, Rockwell Leisure Club
Rica L. Bajo	Assistant Vice-President – Finance & Accounting & Chief Risk and Data Privacy Officer
Romeo G. Del Mundo, Jr.	Assistant Vice-President – Internal Audit & Chief Audit Officer
Enrique I. Quiason	Corporate Secretary
Esmeraldo C. Amistad	Assistant Corporate Secretary

The following discussion presents a brief description of the business experience of each of the Company's Directors and key executive officers for the last five years:

#### Manuel M. Lopez – 78, Filipino

Mr. Lopez has served as the Chairman of Rockwell Land since 1995. He is currently the Chairman and CEO of Lopez Holdings Corporation. Concurrently, he is the Chairman of the Board of Rockwell Leisure Club, Sky Vision Corporation and Bayan Telecommunications Holdings Corporation. He is the Vice Chairman of Lopez Inc. He is a Director of ABS-CBN Corp., First Philippine Realty Corporation and Lopez Group Foundation. He is the President of Eugenio Lopez Foundation. He also served as

Philippine Ambassador to Japan from 2011-2016, for which his exemplary works conferred him the rank of Grand Cross, Gold Distinction, Datu to the Order of Sikatuna by President Benigno Aquino. He served as the Chairman of the Board of MERALCO from July 2010 to June 2012 after his retirement as Chairman and CEO for nearly 10 years since 2001. Mr. Lopez holds a Bachelor of Science degree in Business Administration from the University of the East and attended the Program for Management Development at the Harvard Business School.

### Oscar M. Lopez - 90, Filipino

Mr. Lopez has served as Vice-Chairman of Rockwell Land from 1995 to 2012 until he became Chairman Emeritus of FPH in June 2010. He is FPH's Chief Strategic Officer and Chairman of the Executive Committee and the Corporate Governance Committee. He is also currently the Chairman Emeritus of Lopez Holdings, Energy Development Corporation (EDC), First Gen Corporation, First Balfour, Inc., First Philippine Electric Corporation, First Philippine Industrial Corporation, First Philippine Realty Corp., and FPH Capital Resources, Inc. Prior to this, he was the Chairman of FPH from 1986 to 2010. Mr. Lopez is also the Chairman of ABS-CBN Holdings Corp and Director of ABS-CBN Corp. He chairs both the Eugenio Lopez Foundation and Lopez Group Foundation, Inc. He is a Director of Asian Eye Institute and ADTEL, Inc. He studied at the Harvard College and graduated cum laude (Bachelor of Arts) in 1951. He finished his Masters of Public Administration at the Littauer School of Public Administration, also at Harvard in 1955.

### Federico R. Lopez – 58, Filipino

Mr. Lopez is the Vice-Chairman of Rockwell Land since August 2012. He is the Chairman and CEO of FPH, First Gen Corp., and Energy Development Corporation. He is also Chairman of the Board of First Balfour, First Philippine Industrial Park, Inc., First Philippine Electric Corporation, First Philec, Inc., FP Island Energy Corporation, First Philippine Realty Corporation, First Industrial Science and Technology School, Inc., Pi Energy Inc. and Pi Health Inc. He is also a Director of ABS-CBN Corporation and Asian Eye Institute. He is a member of the following World President's Organization organizations: World President's Organization, Chief Executives Organization, ASEAN Business Club, Makati Business Club, Management Association of the Philippines, Philippine Chamber of Commerce and Industry, European Chamber of Commerce, and New York Philharmonic International Advisory Board. He is Chairman of the Board of Trustees of the Oscar M. Lopez Center for Climate Change Adaptation and Disaster Risk Management Foundation (OML Center) and the Sikat Solar Challenge Foundation. He is also a Trustee of the Philippine Forest Foundation, the World Wildlife Fund Philippines, and the Philippine Disasters Recovery Foundation. Mr. Lopez graduated with a Bachelor of Arts Degree with a Double Major in Economics & International Relations (Cum Laude) from the University of Pennsylvania in 1983.

### Eugenio L. Lopez III - 67, Filipino

Mr. Lopez has been a Director at Rockwell Land since 1995. He currently sits as Chairman Emeritus of ABS-CBN Corporation after retiring as its Chairman of the Board in April 2018. He was Chairman and CEO of ABS-CBN Corporation from 1997 to 2012 and its President from 1994-1997. He is the Chairman of Infopro Business Solutions, Inc., Ang Misyon Inc., Play Innovations, Inc., and INAEC Aviation Corp.; and Chairman and CEO of ADTEL. He is also the Vice Chairman of Lopez Holdings Corporation and Knowledge Channel. He also sits in the boards of FPH, First Gen Corporation, ABS-CBN Film Production, Inc. (Star Cinema), OML Center, Asian Eye Institute, Sky Cable Corporation, and Endeavor Philippines. Mr. Lopez is Chairman Emeritus of ABS-CBN Lingkod Kapamilya Foundation, Inc. (previously ABS-CBN Foundation, Inc.) and member of the Board of Trustees Eugenio Lopez Foundation Inc and Beacon Academy. He graduated with a Bachelor of Arts degree in Political Science from Bowdoin College and a Master's degree in Business Administration from the Harvard Business School.

### Miguel Ernesto L. Lopez - 51, Filipino

Mr. Lopez has been a Director and Treasurer of Rockwell Land since 2009. He was the Senior Vice President and General Manager of Rockwell Integrated Property Services, Inc. (RIPSI) since 2012 until he started heading Office Development business of Rockwell Land in June 2016. He is also an Executive Vice President of Lopez Holdings Corporation. He is also a Director of Rockwell Leisure Club, Inc. and Rockwell Center Association, Inc. He is a member of the Board of Trustees of Eugenio Lopez Foundation, Inc. and an advisor to the Lopez Group Foundation Inc. He was previously part of the Board of Directors for Indra, Outsourced Telleserve Corporation, Meralco Millenium Foundation, Inc., Philippine Commercial Capital, Inc. (PCCI) and PCCI Securities Brokers, Inc. He held several executive and management positions at Meralco from 2002-2010. Prior to this, he was with Maynilad Water Services, Inc. as head of its Central Business Area. Mr. Lopez holds a Bachelor of Science degree in Business Administration from Menlo College of California, USA and attended the Executive Development Program of the Asian Institute of Management.

### Nestor J. Padilla - 65, Filipino

Mr. Padilla has been a Director at Rockwell Land since 1997, and has been the President and Chief Executive Officer since 1995. He has also served as a Director in Rockwell Club and has served as a Trustee of the Rockwell Residential Towers Condominium Corporation. He was previously a Director of First Philippine Realty Corporation, First Batangas Hotel Corporation, First Philippine Industrial Park, Terraprime, Inc., FPIP Property Developers & Management Corporation, FPIP Utilities, Inc. and Grand Batangas Resort Development, Inc. Prior to 1995, he held the position of Chief Executive Officer in Lippo Land in Indonesia and was the Executive Director of Indo Ayala Leasing. Mr. Padilla holds a Bachelor of Science degree in Business Management from the Ateneo de Manila University.

### Francis Giles B. Puno - 55, Filipino

Mr. Puno has been a Director of Rockwell Land since 2013. He was appointed Chief Finance Officer and Treasurer of FPH in October 2007 and was promoted to Executive Vice-President in September 2011. He is currently the President and COO of FPH and First Gen Corporation; and President of First Philippine Realty and Development Corp., First Philippine Industrial Park, Inc., FPH Capital Resources, Inc. and First Philippine Utilities Corp. He is the Chairman of the Board of First Philippine Development Corp and First Batangas Hotel Corporation. He is a director in the various subsidiaries and affiliates of FPH and First Gen including, among others, Energy Development Corporation, First Balfour Inc., First Philippine Electric Corporation and First Philec, Inc. Before joining FPH, he worked with The Chase Manhattan Bank as Vice President for Global Power and Environment Group. He has a Bachelor of Science degree in Business Management from the Ateneo de Manila University and a Master in Business Administration degree from Northwestern University's Kellogg Graduate School of Management in Chicago, Illinois.

#### Jose Valentin A. Pantangco Jr.- 48, Filipino

Mr. Pantangco has been a Director at Rockwell Land since 2018. He is also currently a Director of First Balfour, Inc., Terraprime, Inc., First Phil. Electric Corp., FPH Land Ventures, Inc., First Batangas Hotel Corp., First Industrial Township, Inc., First Industrial Township Water, Inc., First Phil. Development Corp., First Phil. Industrial Park, Inc., FPIP Property Developers & Management Corp., FPIP Utilities, Inc., First Phil. Realty Corp. and Grand Batangas Resort Dev't., Inc. He also serves as President of First Sumiden Realty, Inc. Prior to joining FPH, he was Managing Director for Consultancy and Business Development of Changi Airports International from 2007 until 2016. From 2004 to 2006 he was Senior Associate at McKinsey and Company. He is a graduate of the Harvard Business School with a Masters in Business Administration degree (2004) and of the 82 Ateneo de Manila University with a Bachelor of Arts degree in Economics (1994).

#### Oscar J. Hilado - 83, Filipino

Mr. Hilado has been an Independent Director of Rockwell Land since 2015. He is also an independent director of FPH from 1996 up to 2016. He is the Chairman of the Philippine Investment Management (PHINMA), Inc., PHINMA Corporation and PHINMA Property Holdings. He is currently Vice Chairman of Union Galvasteel Corporation. He is a director of various companies such as A. Soriano Corporation, Philex Mining Corporation, Smart Communications, Inc., Digital Telecommunications Phils., Inc. (DIGITEL), Roxas Holdings, Inc., Manila Cordage Company, United Pulp and Paper Company, Inc., Seven Seas Resorts & Leisure, Inc., Beacon Property Ventures, Inc. and several universities and colleges across the Philippines, to name a few. He graduated with Highest Honors and with a Gold Medal for General Excellence and a Bachelor of Science in Commerce Degree from De La Salle College (Bacolod). He pursued his Degree of Masters in Business Administration at the Harvard Graduate School of Business Administration from 1960-1962. Mr. Hilado is a Certified Public Accountant.

#### Monico V. Jacob - 74, Filipino

Mr. Jacob was elected as an independent director of Rockwell Land on April 6, 2016. He has been an independent director of Lopez Holdings Corporation (publicly listed) since 2013. He is currently the Chairman of Total Consolidated Asset Management, Philippine Life Financial Assurance, Inc. (PhilLife), Global Resource for Outsourced Workers, Inc., Rosehills Memorial Management Inc., and STI West Negros University. He is the CEO and Vice Chairman of STI Education Services Group and President of STI Education Systems Holdings, Inc. He is a director of Jollibee Foods Corp. and Phoenix Petroleum Philippines. Prior to his current positions, he was Chairman and CEO of Petron Corporation and Philippine National Oil Company (PNOC), was a General Manager of National Housing Authority (NHA) and also became a CEO of the Home Development Mutual Fund, popularly known as the PAG-IBIG Fund. He also became Chairman of Meralco Financial Services Corporation and Director of Meralco Industrial Engineering Services Corporation and Clark Electric Distribution Corp. He received his Bachelor of Laws degree from the Ateneo de Manila University in 1971.

### Albert F. Del Rosario - 80, Filipino

Mr. Del Rosario was elected as an independent director of Rockwell Land on June 8, 2017. He served as Secretary of Foreign Affairs of the Philippines from February 2011 to March 2016 and as Philippine Ambassador to the United States of America from October 2001 to August 2006. Prior to entering public service, the Ambassador was on the Board of Directors of over 50 firms over four decades spanning insurance, banking, real estate, shipping, telecommunications, advertising, consumer products, retail, pharmaceutical and food industries. He is a Chairman of Philippine Stratbase Consultancy, Inc., Gotauco del Rosario Insurance Brokers, Inc., Stratbase ADR Institute, Inc., Citizens for Promoting Human Rights, Inc. and a director of Indra Philippines, Inc., PLDT Inc., Metro Pacific Investments Corporation, Metro Pacific Tollways Corporation, Two Rivers Pacific Holdings Corporation, Metro Pacific Resources, Inc., Metro Pacific Holdings, Inc., Metro Pacific Asset Holdings, Inc., Philippine Telecommunications Investment Corporation, Enterprise Investment Holdings, Inc. and Asia Insurance (Phil.). He is a recipient of numerous awards and has been recognized for his valuable contributions to the Philippines and abroad, including but not limited to the following: the Order of Sikatuna, Rank of Datu, the Order of Lakandula with the Rank of Grand Cross (Bayani) for cochairing the 2015 APEC Summit, the EDSA II Presidential Heroes Award in 2001 and the Philippine Army Award in 1991. He graduated from Xavier High School in New York and received his Bachelor of Science Degree in Economics from New York University. He is a recipient of an honorary Doctor of Laws degree (Honoris Causa) from New York's College of Mount Saint Vincent.

### Valerie Jane L. Soliven – 51, Filipino

Ms. Soliven served the Company for 23 years and is currently the Executive Vice-President since October 2018 and Chief Revenue Officer since August 2017. She headed Rockwell's Sales and Marketing team for 20 years. Before joining Rockwell Land, she worked at the EDSA Shangri-La Hotel and the Shangri-La Hotel in Singapore. Ms. Soliven, a licensed broker, holds a Bachelor of Science degree in Hotel and Restaurant Administration from the University of the Philippines. She completed

a Management Development Program from the Asian Institute of Management in 2006, and the INSEAD Executive Development Program in 2019.

### Ellen V. Almodiel - 46, Filipino

Ms. Almodiel is currently the Executive Vice President and Chief Finance & Compliance Officer. She has been the Chief Finance Officer since 2014. She was appointed as Chief Compliance Officer last June 2017. She started in Rockwell Land as Finance Manager in 2004 and briefly served as Manager of the Business Development Team. Prior to joining Rockwell Land, she was a Financial Analyst and later an Assistant to the Group Chief Finance Officer of the Alcantara Group of Companies and Finance Manager of NextStage, Inc.. Ms. Almodiel, a Certified Public Accountant, holds a Bachelor of Science degree in Business Administration and Accountancy from the University of the Philippines, where she graduated cum laude.

### Maria Lourdes L. Pineda - 50, Filipino

Ms. Pineda has been with the Company for nearly 20 years and is currently Senior Vice-President of Business Development. She previously served as SVP for Rockwell Primaries Development Corporation, Vice-President for Retail and General Manager of the Power Plant Mall as well as Membership Relations Manager for Rockwell Club. Prior to joining Rockwell Land, she worked for four years at Jewelmer International, a French-Filipino company specializing on exquisite jewelry. Ms. Pineda holds a Bachelor of Science degree in Hotel and Restaurant Management from the University of the Philippines. She completed a Management Development Program from the Asian Institute of Management in 2006.

### Davy T. Tan – 46, Filipino

Mr. Tan joined Rockwell Land in 2007 as Financial Analyst and Budget Manager and was promoted to Senior Vice-President for Business Development in 2017. Prior to joining Rockwell Land, he spent six years with Filinvest Alabang, Inc., a subsidiary of Filinvest Development Corporation, as Proof and Control Officer of the Festival Supermall and later as Finance Analyst. He was also an Accounting Officer at D.M. Consunji, Inc. and Junior Auditor at Punongbayan and Araullo. Mr. Tan, a Certified Public Accountant, holds a Bachelor of Science degree in Accountancy from the University of the East.

### Manuel L. Lopez, Jr. - 52, Filipino

Mr. Lopez is currently the President of Rockwell Leisure Club, Inc. (RLCI) and Adviser to the Board of Rockwell Land starting 2017. He was a board member of RLCI since 2016 and has been a Director at Rockwell Land since 2011 until his resignation in 2017. He is the Chairman and CEO of Global Integrated Contact Facilities Inc. (GICF) and SLASHdotPH since 2015 and 2014, respectively. He serves as a Director of Lopez Inc., Philippine Trade Foundation, Inc., and an Executive Vice President of Benpres Insurance Agency Inc. He had served as a Director of ABSCBN Broadcasting Corporation, Central CATV,Inc. (Sky Cable), Philippine Commercial Capital Inc., among others. He was previously the Chairman and CEO of PacificHub Corporation for 10 years, Mr. Lopez holds a Bachelor of Science degree in Business Administration from De La Salle University.

### Estela Y. Dasmariñas - 59, Filipino

Ms. Dasmarinas is currently Vice-President for Human Resources of the Company and its subsidiaries. Prior to joining Rockwell Land in 2000, she was Vice-President for Human Resources of AMA-DDB Needham Worldwide, Inc., a multinational advertising and communications organization. She was also Director for Human Resources of property development firm Metro Asia Resources Corporation and Manager for Human Resources of Mitsubishi Motor Corporation Philippines, Inc. Ms. Dasmarinas holds a Bachelor of Science degree in Political Science and a Master of Arts degree in Industrial Relations specializing in Human Resource from the University of the Philippines.

### Angela Marie B. Pagulayan -45, Filipino

Ms. Pagulayan is currently Vice President for Hotel and Leisure Development and has been with Rockwell Land Corporation for a total of 17 years, starting off her career in Customer Service. She has then held various positions in Sales and Marketing, Retail, Rockwell Club and Residential Leasing before becoming an Assistant Vice President for Hotel and Leisure. She is a graduate of De La Salle University with a Bachelor's Degree in Organizational Communication.

### Jovie Jade L. Dy -35, Filipino

Ms. Dy is currently Vice President for Residential Sales. She has been with Rockwell Land Corporation for a total of 13 years. She joined Rockwell Land in 2005 as a Sales Executive. In 2007, she was tasked to lead her own team of sales executives and eventually was assigned as Project Sales Head for Grove in 2012 and later on for Proscenium in 2014. In 2016, she became Rockwell Land's Sales Head. Ms. Dy is a licensed real estate broker and holds a Bachelor of Science degree in Psychology from De La Salle University.

### Christine T. Coqueiro -40, Filipino

Ms. Coqueiro is currently Vice President for Retail Development. She has been with Rockwell Land Corporation for a total of 11 years and in 2014 became the Assistant Vice President of Retail Development. Prior to joining Rockwell Land, she worked with Republic Apparel Retailers, Inc for 2 years, and 5 years with Chempak Enterprises. Ms. Coqueiro holds a Bachelor of Science degree in Business Administration Major in Business Management at De La Salle – College of Saint Benilde and is a member of the International Council of Shopping Centers.

### Jesse S. Tan –38, Filipino

Mr. Tan is currently a Vice President for Office Development. He has been with the company for 13 years since he joined in April 2006. He started as a Finance and Accounting Supervisor and held various Finance positions until his promotion to Assistant Vice President in 2014. He joined the Office Development team in 2016. Prior to Rockwell Land, he was an Audit Supervisor in Isla Lipana & Co. from 2002-2004. Mr. Tan is a Certified Public Accountant and graduated cum laude with a degree of Bachelor of Science in Accountancy at Centro Escolar University.

#### Alexis Nikolai S. Diesmos -44, Filipino

Mr. Diesmos joined Rockwell Land in February 2006 as a Project Architect. He was also assigned to various residential and mixed-use projects as Construction and Project Manager. In July 2015, he was promoted to Assistant Vice President for Project Development. Prior to joining Rockwell Land, he was Project Architect in Cadiz International, Recio+Casas, Velor Construction and TAC Interiors. Mr. Diesmos is a licensed architect and graduated in University of Santo Tomas with a Bachelor's Degree in Architecture. He also finished a short course in Philippine School of Interior Design major in Interior Design.

#### Geraldine B. Brillantes -41, Filipino

Ms. Brillantes has been with Rockwell Land for 17 years. She joined Rockwell Land in 2002, shortly after graduating from the University of the Philippines with a Bachelor's Degree in Tourism. She started in the Front Office of RIPSI, the property management arm of Rockwell Land. She was first promoted as a Building Manager in 2007, assigned to several projects in the same capacity, until she headed the West Block of RIPSI in 2012. She was promoted to Assistant Vice President in the same year before she transferred as General Manager of Rockwell Leisure Club in 2013.

#### Rica L. Bajo –38, Filipino

Ms. Bajo is currently Assistant Vice President for Finance and Accounting and was appointed Chief Risk Officer and Data Privacy Officer in 2017. She has been with Rockwell Land for 10 years since she started in 2008 as Budget Planning Manager. She held various roles in finance, corporate planning, business development and investor relations until she was promoted to Assistant Vice President in 2014. Prior to Rockwell Land, she worked as financial analyst at GlaxoSmithKline Philippines, United Laboratories, Inc. (UNILAB) and as Senior Associate at Deutsche Knowledge Services (DKS). She is a Certified Public Accountant and a graduate of Bachelor of Science in Accountancy at De La Salle University.

#### Romeo G. Del Mundo, Jr. -44 Filipino

Mr. del Mundo is currently Assistant Vice President for Internal Audit since 2014 and appointed Chief Audit Officer in 2017. He started as Finance Manager in 2007 and was assigned to various business units and subsidiaries. He led the Internal Audit Team since 2013 and was promoted to Assistant Vice President in 2014. Prior to joining Rockwell Land, he worked for Citibank N.A., UNILAB, First Metro Investment Corp. and SGV & Co. Mr. del Mundo is a Certified Public Accountant and holds a Bachelor of Science in Commerce, major in Accountancy from the University of Santo Tomas.

### Enrique I. Quiason - 59, Filipino

Mr. Quiason has been the Corporate Secretary at Rockwell Land since 1995. He is a Senior Partner of the Quiason Makalintal Barot Torres Ibarra Sison & Damaso Law Firm. He is also the Corporate Secretary of FPH, Lopez Holdings and ABS-CBN and various subsidiaries and affiliates of FPH and Lopez Holdings. Mr. Quiason, a Member of the Integrated Bar of the Philippines, graduated with a B.S. Business Economics (Cum Laude) degree in 1981 and with a Bachelor of Laws degree in 1985 from the University of the Philippines. He received his LL.M. in Securities Regulation from Georgetown University in 1991.

### Esmeraldo C. Amistad - 53, Filipino

Mr. Amistad has been the Company's Assistant Corporate Secretary since Sept. 2014. He is Vice President at First Philippine Holdings (FPH) since 2017 and has been with the company since 1997. He was appointed as Asst. Corporate Secretary and Asst. Compliance Officer of FPH in Sept. 2014. He is also the Corporate Secretary and Asst. Corporate Secretary of various FPH subsidiaries and affiliates. He holds a Bachelor of Arts in English (1987) and a Bachelor of Laws (1992) degree both from the University of the Philippines. He has completed the Managerial Leadership Program (2003) and attended the Executive Master's in Business Administration both at the Asian Institute of Management (2011).

### **Significant Employees**

The Board of Directors and members of the senior management of Rockwell Land have been an integral part of its success. Their knowledge, experience, business relationships and expertise greatly contribute to Rockwell Land's operating efficiency and financial performance.

Rockwell Land maintains that it considers the collective efforts of the Board of Directors and all of the Company's employees as instrumental to its overall success. The business of Rockwell Land is not dependent on any individual person. No employee is indispensable in the organization. Rockwell Land has institutionalized through documentation, its processes, procedures and training to ensure continuity and scalability of the business without relying on any particular employee.

#### **Family Relationships**

Other than the following family relationships, there are no other family relationships within the Board of Directors and executive officers of the Company:

- Chairman Manuel M. Lopez and Chairman Emeritus Oscar M. Lopez are brothers.
- Treasurer Miguel Ernesto L. Lopez and Manuel L. Lopez Jr. are brothers, sons of the Chairman Manuel M. Lopez and nephews of Chairman Emeritus Oscar M. Lopez.
- Vice-Chairman Federico R. Lopez is the son of Chairman Emeritus Oscar M. Lopez and nephew of Chairman Manuel M. Lopez.
- Eugenio Lopez III is the nephew of the Chairman, Manuel L. Lopez and Chairman Emeritus, Oscar M. Lopez.
- Vice-Chairman Federico R. Lopez, Eugenio Lopez III, and Miguel Ernesto L. Lopez and Manuel L. Lopez, Jr. are cousins.
- Vice-Chairman Federico R. Lopez is the brother in law of Francis Giles B. Puno.

### **Involvement in Certain Legal Proceedings**

To the best of the Company's knowledge, there has been no occurrence during the past five years and as of the date of this information statement of any of the following events which are material to an evaluation of the ability or integrity of any director, person nominated to become a director, executive officer, or control person of the Company:

- Any insolvency or bankruptcy petition filed by or against any business of which such person was a general partner or executive officer either at the time of the insolvency or within two (2) years prior to that time;
- Any conviction by final judgment in a criminal proceeding, domestic or foreign, or any pending criminal proceeding, domestic or foreign, excluding traffic violations and other minor offenses;
- Any final and executory order, judgment, or decree or any court of competent jurisdiction, domestic or foreign, permanently or temporarily enjoining, barring, suspending, or otherwise limiting involvement in any type of business, securities, commodities, or banking activities; and
- Any final and executory judgment by a domestic or foreign court or competent jurisdiction (in a civil action), the SEC, or comparable foreign body, or a domestic or foreign exchange or electronic marketplace or self-regulatory organization, for violation of a securities or commodities law.

### Certain Relationships and Related Transactions

The Company, in the ordinary course of business, engages in transactions with Meralco and its subsidiaries, FPH, its subsidiaries and affiliates, and directors and officers and their close family members.

Except as disclosed in Note 28 of the Company's audited consolidated financial statements, there is no material transaction or proposed transaction to which the Company was or is to be a party, in which any of its directors or executive officers, or any individual owning, directly or indirectly, significant voting power of the Company, or any close family members or individuals, had or is to have a direct or indirect material interest.

#### **Resignation of Directors Arising from Disagreement**

No director has resigned or declined to stand for re-election to the Board of Directors since the date of the last annual meeting of security holders of the Company because of disagreement with the Company on matters relating to the Company's operations, policies and practices.

#### **Nominees for Election of Directors**

The Company received nominations for the following as members of the Board of Directors for the ensuing year (2020-2021):

Manuel M. Lopez Oscar M. Lopez Federico R. Lopez Eugenio L. Lopez III Nestor J. Padilla Miguel Ernesto L. Lopez Francis Giles B. Puno Jose Valentin A. Pantangco, Jr. Oscar J. Hilado (Independent Director) Monico V. Jacob (Independent Director) Albert F. Del Rosario (Independent Director)

### **Independent Directors of the Board**

Messrs. Hilado, Jacob and Del Rosario are nominated as independent directors. The Company's three independent directors have at least one (1) share of the stock of the Company each in their respective names, are all college graduates and possess integrity, probity and assiduousness. They are persons who, apart from their fees as directors of the Company, are independent of management and free from any business or other relationship which could, or could reasonably, be perceived to materially interfere with their exercise of independent judgment in carrying out their responsibilities as directors of the Company. Messrs. Hilado, Jacob and Del Rosario: (i) are not directors or officers or substantial stockholders of the Company or its related companies or any of its substantial shareholders (other than as independent directors of any of the foregoing); (ii) are not relatives of any director, officer or substantial shareholder of the Company, or any of its related companies or any of its substantial shareholders; (iii) are not acting as nominees or representatives of a substantial shareholder of the Company, or any of its related companies or any of its substantial shareholders; (iv) have not been employed in any executive capacity by the Company, or any of its related companies or by any of its substantial shareholders within the last five (5) years; (v) are not retained as professional advisers by the Company, any of its related companies or any of its substantial shareholders within the last five (5) years, either personally or through their firms; and (vi) have not engaged and do not engage in any transaction with the Company or with any of its related companies or with any of its substantial shareholders, whether by themselves or with other persons or through a firm of which they are partners or companies of which they are directors or substantial shareholders, other than transactions which are conducted at arm's length and are immaterial or insignificant. They do not possess any of the disqualifications enumerated under Article 3E of the Revised Code of Corporate Governance and SEC Memorandum Circular No. 6, Series of 2009.

All the directors, excluding the independent directors, were nominated by FPH. The independent directors were nominated by Perla R. Catahan who has no relationship with the nominees nor the Company.

The independent directors are independent of management and free from any business or other relationship with Rockwell Land Corporation.

### **Corporate Governance Committee**

The Board created a Corporate Governance Committee who reviews the qualifications of all persons nominated to the Board and other appointments that require Board approval and assesses the effectiveness of the Board's processes and procedures in the election or replacement of directors. The Chairman of the Corporate Governance Committee is Mr. Manuel M. Lopez, and its other members are Messrs. Oscar M. Lopez, Francis Giles B. Puno and Oscar J. Hilado. The Corporate Governance Committee passed upon the qualifications of the directors.

No director has resigned or declined to stand for re-election to the Board of Directors since the date of the last annual meeting of the stockholders of the Company because of a disagreement with the Company on matters relating to the Company's operations, policies and practices.

### 6. COMPENSATION OF DIRECTORS AND EXECUTIVE OFFICERS

The Company's amended by-laws provide that the Board of Directors shall not receive any salary for their services as director other than an honorarium not exceeding P15,000.00 for their attendance in each regular or special meeting of the Board of Directors, or Executive Committee but this provision shall not preclude any director from serving the Company in any other capacity and receiving compensation therefore.

The Company's amended by-laws also provide that the Board of Directors, officers and employees may participate in the unrestricted profits or earnings from the operations of the Company, after taxes, to be distributed in the manner, amounts and proportions as the Board of Directors may determine.

Summary of Compensation Table (Annual Compensation)

(a) Name and Principal Position	(b) Year	(c) Salary	(d) Bonus	(e) Other annual compen sation
<ul> <li>CEO + 4 most highly compensated executive officers</li> <li>Almodiel, Ellen V. (EVP, Chief Finance and Compliance Officer)</li> <li>Chua, Baldwin T. (SVP, Hotel &amp; Leisure Development)</li> <li>Lopez, Miguel Ernesto L. (Treasurer and SVP, Office Development)</li> <li>Padilla, Nestor J. (President and Chief Executive Officer)</li> <li>Soliven, Valerie Jane L. (EVP and Chief Revenue Officer)</li> </ul>	2018	P59.5 million	P5.4 million	P 681 thousand
All other Officers and Directors	2018	P 26.0 million	P2.5 million	P5.7 million
<ul> <li>CEO + 4 most highly compensated executive officers</li> <li>Almodiel, Ellen V. (EVP, Chief Finance and Compliance Officer)</li> <li>Lopez, Miguel Ernesto L. (Treasurer and SVP, Office Development)</li> <li>Padilla, Nestor J. (President and Chief Executive Officer)</li> <li>Pineda, Ma. Lourdes L. (SVP, Business Development)</li> <li>Soliven, Valerie Jane L. (EVP and Chief Revenue Officer)</li> </ul>	2019	P65.4 million	P5.6 million	P 891.9 thousand
All other Officers and Directors	2019	P 28.6 million	P2.6 million	P4.1 million
<ul> <li>CEO + 4 most highly compensated executive officers</li> <li>Almodiel, Ellen V. (EVP, Chief Finance and Compliance Officer)</li> <li>Lopez, Miguel Ernesto L. (Treasurer and SVP, Office Development)</li> <li>Padilla, Nestor J. (President and Chief Executive Officer)</li> <li>Pineda, Ma. Lourdes L. (SVP, Business Development)</li> <li>Soliven, Valerie Jane L. (EVP and Chief Revenue Officer)</li> </ul>	2020 (estimate )	P65.4 million	P5.6 million	P 936.5 thousand
All other Officers and Directors	2020 (estimate )	P 28.6 million	P2.6 million	P4.3 million

\*In alphabetical order

### **Employment Contracts between the Company and Executive Officers**

There are no existing employment contracts with executive officers. There are no arrangements for compensation to be received from the Company in the event of a resignation, retirement or termination of the executive officer's employment or a change of control of the Company.

### **Options Outstanding**

On 2 May 2012 and 3 August 2012, the BOD and the stockholders, respectively, approved the implementation of the ESOP to be offered to all regular employees of the Parent Company including employees seconded to other affiliates or other individuals that the Board of Administrators may decide to include. The aggregate number of ESOP shares that may be issued shall not at any time exceed 3% of the issued capital stock of the Company on a fully diluted basis. The maximum numbers of shares a participant is entitled to shall be determined as a multiple of the gross basic monthly salary based on rank and performance for the year preceding the award. The option is exercisable anytime within the Option Term once vested. On 6 December2012, the SEC confirmed that the issuance of the shares under the ESOP is exempt from the registration requirements of the SRC. The ESOP was implemented in 3 January 2013.

Name	No. of Shares	Date of Grant	Exerci se Price	Market Price at the Date of Grant
CEO + 4 most highly compensated executive officers* Almodiel, Ellen V. (EVP, Chief Finance and Compliance Officer) Lopez, Miguel Ernesto L. (Treasurer and SVP, Office Development) Padilla, Nestor J. (President and Chief Executive Officer) Pineda, Ma. Lourdes L. (SVP, Business Development) Soliven, Valerie Jane L. (EVP and Chief Revenue Officer)	32,127,000	Various	P1.46	various
All Other Officers & directors	10,503,000	Various	P1.46	various
Total	42,630,000			

The outstanding options as of 30 June 2020 are as follows:

\*Alphabetically arranged

### **Other Arrangements**

Except as described above, there are no other arrangements pursuant to which any of the Company's directors and officers are compensated, or are to be compensated, directly or indirectly.

### 7. Independent Public Accountants

The external auditor of the Company is the accounting firm of Sycip, Gorres, and Velayo and Company (SGV & Co.). The accounting firm of SGV & Co. has been the Company's Independent Public Accountants

for the last 5 years. There was no event in the past 5 years where SGV & Co. and the Company had any disagreement with regard to any matter relating to accounting principles or practices, financial statement disclosure or auditing scope or procedure.

The Company has engaged SGV & Co., with Mr. Gaile A. Macapinlac as the engagement partner, for the audit of the Company's book in 2018. The Company has complied with SRC Rule 68, paragraph 3(b)(iv) re: five year rotation requirement for the signing partner.

SGV & Co. is being recommended for re-election at the scheduled Annual Stockholders' Meeting on 28 August 2020.

Representatives of SGV & Co. for the current year and for the most recently completed fiscal year are expected to be present at the Annual Stockholder's Meeting. They will have the opportunity to make a statement if they desire to do so and are expected to be available to respond to appropriate questions.

### Audit and Audit-Related Fees

The following table sets out the aggregate fees billed for each of the last three fiscal years for professional services rendered by SGV & Co.

Year ended 31 December	2017	2018	2019
Audit and Audit- related fees (net of VAT)	Php 4.9 million	Php 5.9 million	Php 7.0 million

The Audit Committee is composed of Mr. Oscar J. Hilado as Chairman and Mr. Francis Giles B. Puno and Monico V. Jacob as members.

#### 8. Compensation Plans

There are no matters or actions to be taken up in the meeting with respect to any compensation plan.

### C. ISSUANCE AND EXCHANGE OF SECURITIES

### 9. Authorization or Issuance of Securities other than for Exchange

No action is to be taken with respect to the authorization or issuance of securities other than for exchange.

#### 10. Modification or Exchange of Securities

No action is to be taken with respect to the modification or exchange of the Company's securities

### 11. Financial and other information

The Company's consolidated financial statements were prepared in accordance with the Philippine Financial Reporting Standards and were audited by SGV & Co., in accordance with Philippine Standards on Auditing.

The Management Discussion and Analysis of the Financial Condition and Results of Operation for the

last three fiscal years required under Part IV (c) of Rule 48 are attached as **Annex C** in the Preliminary Information Statement.

The Statement of Management's Responsibility for Financial Statements as of 31 December 2019 as well as the Audited Financial Statements prepared in accordance with SRC rule 68, as amended, and Rule 68.1 are attached hereto as **Annex D** in the Preliminary Information Statement.

The financial statements for 1<sup>st</sup> quarter ended March 31, 2020 is attached hereto as Annex G in the Preliminary Information Statement. It was submitted to the SEC last June 30, 2020 and is also currently available in the company website and PSE disclosure system.

### 12. Mergers, Consolidations, Acquisitions and Similar Measures

No action is to be taken with respect to the acquisition or disposition of any property.

### 13. Acquisition or Disposition of Property

No action is to be taken with respect to the acquisition or disposition of any property

#### 14. Restatement of Accounts

No action is to be taken with respect to the restatement of any asset, capital or surplus account of the Company.

#### **D.** Other Matters

#### 15. Action with Respect to Reports

The following will be submitted for approval by the stockholders on the Annual Meeting of the Stockholders to be held on 28 August 2020:

- (a) Approval of the Minutes of the Annual Stockholders' Meeting held on 29 May 2019
- (b) Approval/Ratification of the 31 December 2019 Reports and the Audited Financial Statements

#### 16. Matters not required to be submitted

No action is to be taken with respect to any matter that is not required to be submitted to a vote of security holders.

### 17. Amendment of Charter, Bylaws or Other Documents

No action is to be taken with respect to Amendment of Charter, Bylaws or Other Documents to a vote of security holders.

### **18. Other Proposed Action**

(a) Ratification of the Acts of the Board of Directors, of the Executive Committee and of Management for the period covering 1 January 2019 through 31 December 2019 adopted in the ordinary course of business.

The resolutions of the Board were duly adopted in the normal course of trade or business and involve –

- i) Approval of contracts, projects, investments, and other acts which have been covered by disclosures to the PSE and the SEC;
- ii) Treasury matters, including borrowings, opening of accounts and bank transactions; and
- iii) Housekeeping matters, including the appointment of signatories and amendments thereof.
- (b) Election of the members of the Board, including the independent directors, for the ensuing year.
- (c) Election of the external auditor and fixing its remuneration.

### **19. Voting Procedures**

(a) Vote Required For Approval: Approval of the aforementioned motions or all other matters submitted to a vote would require the affirmative vote of a majority of the shares of the Corporation's common stock present and/or represented and entitled to vote. For the election of directors, there must be present, either in person or by representative authorized to act by written proxy, the owners of the majority of the outstanding capital stock. Out of a quorum, the eleven (11) nominees getting the highest votes shall be elected as directors of the Corporation.

(b) Method by Which Votes Will Be Counted: The manner of voting is non-cumulative, except as to the election of directors. On the election of directors, each stockholder may vote such number of shares for as many persons as there are directors to be elected or he may cumulate such shares and give one candidate as many votes as the number of directors to be elected multiplied by the number of his shares shall equal, or he may distribute them on the same principle among as many candidates as he shall see fit; provided, that the total number of votes cast by him shall not exceed the number of shares owned by him multiplied by the whole number of directors to be elected. In all items for approval, each voting share of stock entitles its registered owner as of the Record Date to one vote. In light of the Covid-19 pandemic, stockholders will only be allowed to vote by appointing either a proxy or designating the Chairman of the meeting as such or electronically in absentia. Proxies shall be in writing, in digital. or electronic form, signed and/or filed, by the stockholders, in the form provided in this Information Statement or as appearing in the link provided, and shall be received by the Corporate Secretary on or before August 19, 2020. Scanned copies of the proxy form may be accepted, but the Corporation reserves the right to require the submission of the originals for authentication. A stockholder may vote electronically in absentia using the online web address: https://2020asm.e-rockwell.com/, subject to validation procedures. A stockholder voting electronically in absentia shall be deemed present for purposes of quorum. All votes will be counted and tabulated by the inspector of proxies and ballots, as supervised by the Corporate Secretary of the Corporation and the results will be validated by an independent third party. All votes shall be counted under the supervision and control of the Corporate Secretary or Asst. Corporate Secretary with the assistance of third parties as necessary

(c) Pursuant to Sections 23 and 57 of the Revised Corporation Code which allow voting through remote communication or in absentia, stockholders may access the online web portal <u>https://2020asm.erockwell.com/</u> in order to register and vote on the matters at the meeting. A stockholder voting remotely or in absentia shall be deemed present for purposes of quorum. Please refer to Annex A for a detailed listing of the requirements and procedures for Voting and Participation in the 2020 Rockwell ASM via remote communication or voting in absentia, as well as on how to join the livestream.

### 20. Corporate Governance

Rockwell Land adopted its Manual on Corporate Governance (the "Manual) on 2 May 2012. An amended report was published last 31 July 2014 and 31 May 2017, respectively. The Company, its directors, officers and employees complied with the leading practices and principles on good governance as embodied in the Manual of Corporate Governance.

In December 2017, the SEC mandated all companies to submit an Integrated Annual Corporate Governance Repot (I-ACGR) by 31 May of each year in lieu of several reports required in the past years. The Company has submitted its I-ACGR last May 31, 2019 pursuant to SEC regulations. In recognition of the impact of the 2019 Coronavirus Disease (COVID19) pandemic on the regular operations of corporations and to ease the regulatory burden on the business sector during these trying times, the SEC extended the deadline for the filing of the I-ACGR until 30 July 2020. The company undertakes to submit I-ACGR and upload in the company website and PSE disclosure system.

Apart from the mandated Manual, Rockwell has also adopted a Corporate Code of Discipline. The Code embodies the principles and guidelines for the conduct of the business of the company and in dealing with its stakeholders.

Pursuant to the Manual of Corporate Governance, the Board has formed committees: Audit, Corporate Governance, Risk Oversight and Related Party Transactions Committees.

Rockwell also has an Internal Audit Group ("IAG") composed of Certified Public Accountants. The AIG reports to the Board through the Audit Committee. The IAG provides assurance and consulting functions for Rockwell in the areas of internal control, corporate governance and risk management. It conducts its internal audit activities in accordance with eh International Standards for Professional Practice of Internal Auditing (ISPPIA) under the Internal Professional Practices Framework.

It bears mention that the Audit Committee is chaired by an independent director. The Corporate Governance and Risk Oversight Committee are composed of four members of the board, at least one of which is an independent director.

The appointments of Rockwell's Chief Compliance, Chief Risk, Chief Revenue, Chief Audit, and Data Privacy Officers in June and August 2017 further increases governance for the protection of the rights of all the stakeholders of the company.

Rockwell has sought to keep communications open with its stockholders and encourages them to participate in the meeting of shareholders either in person or by proxy. Shareholders are free to write to the Corporate Governance Committee should they have recommendations and/or nominations for the board of directorship.

# 21. Brief description of the general nature and scope of the business of the registrant and its subsidiaries

Rockwell Land is a premier property developer for residential and commercial projects that cater to the high-end and upper-mid markets in Metro Manila. It is primarily engaged in the residential development of high-rise condominiums as well as in retail and office leasing. It entered Hotel and Leisure in 2013 with the Aruga Serviced Apartments, as well as expanded in cities outside of the National Capital Region with a mid-rise residential development in Lahug City, Cebu.

The Company was incorporated on 11 August 1975 as First Philippine Realty and Development Corporation. On 23 February1995, the name was amended to Rockwell Land Corporation. On 27 September1996, the SEC approved the increase in capital stock of the Company from P1.0 million to P6.0 billion with three major shareholders subscribing to the increase, namely: Manila Electric Company (Meralco), First Philippine Holdings Corporation (FPHC) and Benpres Holdings Corporation

(now Lopez Holdings Corporation or LPZ). Simultaneously with the increase, the Company also amended its articles of incorporation to increase in capital stock and the increase in number of directors from 5 to 11. On 4 May2000, the SEC approved the articles of merger of the Company with Hubbard Realty Holdings Inc., Farragut Realty Holdings Inc., McPherson Square, Inc., and Foggy Bottom, Inc., with the Company as the surviving entity. In July 2008, the SEC approved the Company's increase in authorized capital stock from P6.0 billion divided into 6,000,000,000 Common Shares with P1.00 par value each to P9.0 billion divided into 8,890,000,000 Common Shares with the same par value and 11,000,000,000 Preferred Shares with a P0.01 par value each with existing shareholders subscribing to the increase in capital. In August 2009, LPZ sold its share in the Company to FPHC therefore leaving the Company with only two (2) major shareholders, namely Meralco and FPHC.

On 28 February 2012, the SEC approved the amendment to the First Article of the Articles of Incorporation of the Company changing its name from "Rockwell Land Corporation" to: "ROCKWELL LAND CORPORATION doing business under the name and style of Powerplant Mall; Powerplant Cinemas; and Edades Serviced Apartments".

On 27 February 2012, the Board of Directors of Meralco approved the declaration of its 51% ownership in the Company as property dividend in favor of common stockholders of record as of 23 March 2012, except for foreign common shareholders who were paid the cash equivalent of the property dividend. Consequently, the Company became a public company having more than 200 shareholders. The property dividend was paid on 11 May 2012 wherein FPHC received property dividends from Meralco in the form of 125,079,016 common shares of the Company. On the same date, the Company acquired 126,620,146 common shares from Meralco, representing the foreign shareholders' entitlement from the property dividend distribution, at P1.4637 per share. The Company was listed in the Philippine Stock Exchange (PSE) on 11 May 2012.

On 28 June 2012 and 27 July2012, FPHC purchased additional shares of the Company from Beacon Electric Asset Holdings, Inc. and San Miguel Corporation, respectively.

As of 10 July 2020, FPHC owns 90.74% of the Company's common and preferred shares.

### **Subsidiaries and Affiliates**

Rockwell Integrated Property Services, Inc. (RIPSI), a wholly owned subsidiary of the Company, was incorporated in February 19, 1999 to establish, own, manage, operate and carry on the business of maintaining and cleaning buildings and other facilities. To date, RIPSI manages twenty (20) 5 properties. These properties consist of the various Rockwell residential condominium buildings located in the Rockwell Center in Makati City, The Grove in Pasig City, East Bay Residences in Muntinlupa, and 32 Sanson in Cebu City, as well as the townhouse and midrise developments of Alvendia in San Juan, and 205 Santolan and 53 Benitez in Quezon City.

Rockwell Primaries Development Corporation ("Primaries", formerly Rockwell Homes Inc., and Primaries Development Corporation) a wholly owned subsidiary of the Company, was incorporated in September 2012 to primarily cater to the broader market under a second brand "Rockwell Primaries". The subsidiary envisions itself to be the preferred developer in terms of providing exceptional and quality living at a more affordable price. Primaries commenced operations in mid2013 with the launch of its first project, 53 Benitez, located in Quezon City. Its second project, The Vantage at Kapitolyo in Pasig City, was launched in 2015. 53 Benitez was completed in 2016 and The Vantage by 2021.

Stonewell Development Corporation Inc., a wholly owned subsidiary of the Company, was also incorporated in September 2012 to develop socialized and economic housing projects for the Parent Company.

Primaries Properties Sales Specialist Inc. (PPSSI), a wholly owned subsidiary, was incorporated in November 2012 primarily to as act the sales and marketing arm of Primaries. Operations were discontinued in 2017.

Rockwell Hotels & Leisure Management Corporation (Rockwell Hotels), a wholly owned subsidiary of the Company, was incorporated in June 20, 2013 for the management of hotel and resort operations. It currently manages the operations of Aruga Serviced Apartments at the Edades Tower and Garden Villas, Makati City.

Retailscapes Inc., a wholly owned subsidiary of the Company, was incorporated in November 2014 to develop and operate pocket retail projects of the Company. Its first project, the Santolan Town Plaza was launched with the opening of the cinemas and some retail stores last December 2017.

Rockwell Primaries South Development Corporation (Rockwell Primaries South), formerly ATR KimEng Land, Inc., which was 60% owned by Rockwell Primaries Development Corporation (Rockwell Primaries) and 40% owned by ATR Holdings, Inc. and Dragon Eagle International Limited. Last July 29, 2019, the Parties entered into a Share Sale and Purchase Agreement wherein Rockwell Primaries bought the 40% shared owned by ATR Holdings, Inc and Dragon Eagle International. Rockwell Primaries South will complete the development of the undeveloped portion (61,787 square meters) of the Tribecca Private Residences located along the East Service Road in Muntinlupa City. The new development was launched in October 2016 as East Bay Residences, with The Fordham, the first of the five towers to be developed.

Rockwell MFA Corporation (Rockwell MFA) is a joint venture between the Company and by Mitsui Fudosan (Asia) Pte. Ltd. (Mitsui) through SEAI Metro Manila One, Inc., which was incorporated in the Philippines and registered with the Philippine Securities and Exchange Commission (SEC) on August 22, 2017. The Company owns 80% of the business. It's first project, The Arton West, was launched in July 2017.

Rockwell Carmelray Development Corporation (Rockwell Carmelray), formerly Carmelray Property Holdings Inc., is a joint venture between the Company and by the Yulo family's Carmelray Property Holdings and San Ramon Holdings, which was incorporated in the Philippines and registered with the Philippine Securities and Exchange Commission (SEC) on July 5, 2018. On August 8, 2018, the Company purchased 14.7% interest in RCDC, equivalent to 450,000 common shares. On November 20, 2019, it subscribed to an additional 240.9 million Class A redeemable preferred shares, representing 37.6% of the total issued and outstanding shares of RCDC. As a result, the Company owns 52.16% of the business as of December 2019. The first phase of the project, Rockwell South was launched last September 2019.

The Company also has ownership in Rockwell Leisure Club Inc. (RLCI), owning 1,491 ordinary shares and 53% of 1,500 proprietary shares. Overall share of Rockwell Land to RLCI is at 76.4% by the end of 2019. RLCI is a non-profit premier leisure club created to complement Rockwell Land's exclusive lifestyle concept. Opened in December 1999, the Rockwell Club offers its resident members and proprietary shareholders a first-class social, sports and recreational facility within the Rockwell Center

The financial statements of these wholly-owned subsidiaries were consolidated in the Company's attached Audited Financial Statements.

#### 22. Market Price and Dividends

- (1) Market Information
- (a) The registrant's common equity is being traded at the Philippine Stock Exchange under the ticker "ROCK".
- (b) STOCK PRICES

	Common	
	High	Low
2018		
First Quarter	1.97	1.93
Second Quarter	2.04	2.00
Third Quarter	1.98	1.92
Fourth Quarter	2.01	1.99
2019		
First Quarter	2.17	1.95
Second Quarter	2.23	1.94
Third Quarter	2.52	2.09
Fourth Quarter	2.37	2.03
2020		
First Quarter	2.18	1.44
Second Quarter	1.68	1.40

ROCK closed at P1.60 per share as of July 10, 2020.

### 23. Holders

- (a) There are 46,246 Common Stockholders as of 10 July 2020.(b) Top 20 Stockholders of Common Shares as of 10 July 2020.

			% TO
	NAME	NO. OF SHARES	TOTAL
1	FIRST PHILIPPINE HOLDINGS CORPORATION	5,296,015,375.00	86.58%
2	PCD NOMINEE CORPORATION (FILIPINO)	537,321,406	8.78%
3	PCD NOMINEE CORPORATION (FOREIGN)	110,432,083	1.81%
4	MANTES CORPORATION	32,373,508	0.53%
5	PADILLA,NESTOR J.	15,000,001	0.25%
6	YAN, LUCIO W.	1,136,324	0.02%
7	CHENG, CHARLOTTE CUA	886,422	0.01%
8	AVESCO MARKETING CORPORATION	801,574	0.01%
9	B. P. INSURANCE AGENCY, INC.	792,139	0.01%
10	MAKATI SUPERMARKET CORPORATION	677,238	0.01%
11	CROSLO HOLDINGS CORPORATION	584,297	0.01%
12	CARLOS, JOSE IGNACIO A.	455,667	0.01%
13	TAN, LOZANO A.	422,730	0.01%
14	FLORDELIZA, VIRGILIO CACHERO	398,550	0.01%
15	AQUINO,ANTONINO T.,&/OR EVELINA S. AQUINO	377,231	0.01%
16	BP INSURANCE AGENCY, INC.	328,969	0.01%
17	FORESIGHT REALTY & DEVELOPMENT		
	CORPORATION	305,353	0.00%
18	GALLINERO, TEODORO OLIVARES	266,331	0.00%
19	ONG, TIONG	255,969	0.00%
20	ALMAZORA, ROBERTO REYES	246,150	0.00%

Stockholders of Preferred Shares as of 10 July 2020:

00 100%
0

Equity Ownership of Foreigners on a per class basis as of 10 July 2020:

Type of Share	Number of Foreign Shares	Foreign Ownership Level	
Common Shares Preferred Shares	110,510,204	1.81% 0%	

### 24. Dividends

(a) Dividend History

Year	Common	Preferred
2019	₽0.0831 per share	₽0.0006 per share
2018	P 0.0683 per share	₽ 0.0006 per share
2017	₽0.0594 per share	₽0.0006 per share

### (b) Dividend Policy

Subject to the preferential dividend right of the Preferred Shares, each holder of a Common Share is entitled to such dividends.

The Board of Directors during the organizational meeting on 29 May 2013 have adopted a dividend policy of declaring as dividends 20% of prior year's Net Income after Tax (NIAT).

The Company's amended by-laws provide that the Board of Directors shall have the power and authority to fix and determine and from time to time vary, the amount to be reserved as working capital, to meet contingencies, to provide for the utilization of dividends and/or for other purposes, to such extent, in such manner and upon such terms as the Board of Directors shall deem expedient in order to determine the part of the nets profits or surplus which shall be declared and paid as dividends; and generally to fix and determine the use and disposition of any net profits or surplus.

The Preferred Shares currently outstanding will earn a cumulative dividend of 6% per annum. The Preferred Shares do not participate in dividends declared in relation to Common Shares.

(c) Restriction on the Payment of Dividends under the Notes Facility Agreement

Under the Fixed Rate Corporate Notes Facility Agreement dated 27 November 2012 among Rockwell Land, First Metro Investment Corporation and PNB Capital & Investment Corporation as Joint Lead Arrangers, Metropolitan Bank & Trust Company – Trust Banking Group as Facility Agent and the Philippine National Bank – Trust Banking Group as the Paying Agents (the "Notes Facility Agreement"), the Company, without the written consent of the Majority Noteholders (as this term is defined in the Notes Facility Agreement), shall not declare, pay or distribute dividends to its stockholders (other than dividends payable solely in shares of its capital stock) if payment of any sum due is in arrears or such declaration, payment or distribution shall result in a violation of the Current Ratio (as this term is defined in the Notes Facility Agreement) of 1:1 and the consolidated Debt-to-Equity Ratio (as this term is defined in the Notes Facility Agreement) not exceeding 2.0x.

### 25. Recent Sales of Unregistered or Exempt Securities including Recent Issuance of Securities Constituting an Exempt Transaction

(a) Recent Sales of Unregistered Securities

There were no sales of unregistered securities during the past three years.

(b) Exempt Transactions and Securities

There were no exempt transactions and securities issued during the past three years.

### CERTIFICATION

Upon written request of a stockholder, the Company undertakes to furnish said stockholder with a copy of the Company's Annual Report or SEC Form 17-A free of charge. Any written request for a copy shall be addressed to the following:

Ellen V. Almodiel, Executive Vice-President, Chief Finance and Compliance Officer Rockwell Land Corporation 8 Rockwell Rockwell Center, Makati City 1200

At the discretion of management, a charge may be made for exhibits, provided that such charge is limited to reasonable expenses incurred by the Company in furnishing such exhibits.

After reasonable inquiry and to the best of my knowledge and belief, I certify that the information set forth in this report is true, complete and correct. This report is signed in the City of Makati on 17 July 2020.

By:

Enrique I. Quiason Corporate Secretary

### **ROCKWELL LAND CORPORATION**

### ANNEX

А.	Registration and Validation Procedures for the 2020 ASM	Attached
В.	Certification on the Qualifications and Disqualifications of Independent Directors	Attached
C.	Management Discussion and Analysis of Financial Condition and	
	Results of Operations from 2017-2019	Attached
D.	Statement of Management's Responsibility for Financial Statements	
	as of 31 December 2019 as well as the Audited Financial Statements	Attached
E.	Supplementary Information on the Audited Financial Statements	Attached
F.	Report of the Audit Committee	Attached
G.	SEC Form 17-Q for the first quarter of 2020	Attached
H.	Use of Proceeds for Php 5.0 Billion Retail Bonds	Attached

ANNEX A

# Annex A

# **Registration and Validation Procedures for the 2020**

# Annual Stockholders Meeting (Virtual)

Registration and Validation Procedures for the Virtual ASM:

#### Note: In line with the Covid-19 pandemic Rockwell Land Corporation is restricting all communications thru the online and designated email address(es) provided. Please be guided accordingly.

- 1. Validation of stockholders will be from August 7, 2020 to August 19, 2020.
- 2. Stockholders who will execute a proxy must submit their duly executed proxy thru this link <u>https://2020asm.e-rockwell.com/</u> on or before August 19, 2020, validation of proxies is scheduled on August 00, 2020.

Note: For corporate stockholders, a secretary's certificate on the authorized signatory to execute the proxy is required to be submitted. Scanned copies of the secretary's certificate may be uploaded, but the Corporation reserves the right to require the submission of the originals for authentication.

Stockholders who intend to participate in the virtual ASM must register thru this link <u>https://2020asm.e-rockwell.com/</u>for validation starting on August 7, 2020 until August 19, 2020 and submit the following documents:

For certificated stockholders:

- A. Individual Shareholder
- 1. Name
- 2. Address
- 3. Email address
- 4. Contact number
- 5. Scanned copy of 1 valid government ID or 2 secondary valid government ID
- B. Corporation
- 1. Company Name
- 2. Name of authorized representative
- 3. Address
- 4. Email address
- 5. Contact number
- 6. Secretary Certificate on List of Authorized Signatories

7. Proxy form indicating the authorized representative to act on behalf of the Corporation (duly signed by Corp signatory/ies)

8. Scanned copy of valid ID of authorized representative and Corporate authorized signatory who signed the authorization letter

For stockholders whose shares are lodged with brokers:

- 1. Broker's Name
- 2. Name of authorized representative
- 2. Address
- 3. Email address
- 4. Contact number
- 5. Broker's Certificate on List of Authorized Signatories

6. Proxy form indicating the authorized representative to act on behalf of the Broker (duly signed by broker signatory/ies)

7. Scanned copy of valid ID of authorized representative and Broker authorized signatory who signed the authorization letter

Separate Registration for Shareholder in Scripless or Electronic Form:

- 1. Beneficial Shareholder Form
- 2. Name of authorized representative
- 2. Address
- 3. Email address
- 4. Contact number
- 5. Broker's Certificate on List of Authorized Signatories

6. Proxy form from a PDTC Participant (either broker or Custodian Bank or Trust Entities or Financial Institution) on the Beneficial Shareholder Name and number of shares as of record date (duly signed by PDTC participant authorized signatory/ies)

7. Scanned copy of valid ID 1 primary valid government ID or 2 secondary valid government ID (we will provide a list of acceptable primary and secondary ID on a separate email)

Note: the above documents will be subject to review for purposes of validation and we may require additional documents as needed.

- 4. Validated stockholders and proxies will get a confirmation thru email and will be provided with a link to the virtual ASM and the link to cast their vote on or before August 19, 2020.
- 5. Validated stockholders and proxies may cast their vote through the designated link until August 21, 2020.
- 6. For the determination of the quorum, all shares represented by duly validated proxies will be counted as "shares represented by proxies" and shares of validated stockholders present at the virtual ASM will be counted as "shares present in person". The Corporate Secretary shall announce all the results during the meeting proper subject to final tabulation.
- For the tabulation of votes, all validated proxies and ballots submitted on or before August 19, 2020, will be tabulated by the Office of the Corporate Secretary and validated by Rizal Commercial Banking Corporation (RCBC) Stock Transfer Processing Section.
- 8. Questions and comments may be submitted during registration and until 6:00 p.m. August 27, 2020.

# CERTIFICATION OF INDEPENDENT DIRECTOR

I, OSCAR J. HILADO, Filipino, of legal age and a resident of 112 Mariposa Loop, Cubao, Quezon City, Philippines, after having been duly sworn in accordance with law do hereby declare that:

- 1. I am a nominee for independent director of ROCKWELL LAND CORPORATION and have been its independent director since May 27, 2015.
- 2. I am affiliated with the following companies or organizations (including Government-Owned and Controlled Corporations):

COMPANY/ORGANIZATION	POSITION/RELATIONSHIP	PERIOD OF SERVICE		
PHINMA Inc.	Chairman	Aug 2005 - Present		
PHINMA Corp.	Chairman	Dec 2003 – Present		
Phinma Property Holdings Corp.	Chairman	April 1999 - Present		
Union Galvasteel Corporation	Vice Chairman	March 2017 – Present		
A. Soriano Corporation	Independent Director	April 1998 – Present		
Philex Mining Corporation	Independent Director	December 2009 – Present		
Digital Telecommunications Phils., Inc. (DIGITEL)	Independent Director	May 6, 2013 – Present		
Smart Communications, Inc.	Independent Director	May 6, 2013 - Present		
Roxas Holdings, Inc.	Independent Director	March 2, 2016 - Present		
United Pulp & Paper Co., Inc.	Director	December 1969 – Present		
Beacon Property Ventures, Inc.	Director	December 1994 – Present		
Manila Cordage Company	Director	1986 – Present		
Pueblo de Oro Devt. Corp.	Director	Feb 1996 – Present		
Seven Seas Resorts and Leisure, Inc.	Director	1996 – Present		
Araullo University	Director	April 2004 – Present		
Cagayan de Oro College	Director	June 2005 – Present		
University of Iloilo, Inc.	Director	August 17, 2009 – Present		
University of Pangasinan, Inc.	Director	August 17, 2009 – Present		
Southwestern University	Director	June 20, 2016		
St. Jude College, Manila	Director	January 20, 2018 - Present		
Phinma Solar Energy Corp.	Director	July 3, 2017 - Present		

Phil. Cement Corporation	Director	July 10, 2018 - Present		
Phinma Hospitality, Inc.	Director	July 15, 2011 - Present		
Phinma Microtel Hotels, Inc	Director	July 2011 - Present		
Phinma Education Holdings, Inc.	Director	March 2016 – Present		
Cebu Light Industrial Park, Inc.	Director	Feb 1996 – Present		

- I possess all the Qualifications and none of the disqualifications to serve as an Independent Director of ROCKWELL LAND CORPORATION, as provided for in Section 38 of the Securities Regulation Code, its Implementing Rules and Regulations and other SEC Issuances.
- I am related to the following director/officer/substantial shareholder of(<u>covered company and</u> <u>its subsidiaries and affiliates</u>) other than the relationship provided under Rule 38.2.3 of the Securities Regulation Code. (where applicable)

NAME OF DIRECTOR/OFFICER/ SUBSTANTIAL SHAREHOLDER	COMPANY	NATURE OF RELATIONSHIP
NOT APPLICABLE		

5. To the best of my knowledge, I am not the subject of any pending criminal or administrative investigation or proceeding/ I disclose that I am the subject of the following criminal/administrative investigation or proceeding (as the case may be):

OFFENSE CHARGED/INVESTIGATED	TRIBUNAL, OR AGENCY INVOLVED	STATUS
NOT APPLICABLE		

6. (For those in government service/affiliated with a government agency or GOCC) I have the required written permission or consent from the (<u>head of the agency/department</u>) to be an independent director in ROCKWELL LAND CORPORATION, pursuant to Office of the President Memorandum Circular No. 17 and Section 12, Rule XVIII of the Revised Civil Service Rules. – NOT APPLICABLE

- I shall faithfully and diligently comply with my duties and responsibilities as independent director under the Securities Regulation Code and its Implementing Rules and Regulations, Code of Corporate Governance and other SEC issuances.
- 8. I shall inform the Corporate Secretary of ROCKWELL LAND CORPORATION of any changes in the abovementioned information within five days from its occurrence.

Done, this 17th day of July 2020 at Makati City.

Affiant

SUBSCRIBED AND SWORN to before me this <u>nth</u> day of <u>July</u> 2020 at Makati City, affiant personally appeared before me and exhibited to me his/her Passport No. P795921A issued at DFA NCR East on July 16, 2018.

Doc. No. 219 Page No. 45 Book No. XV Series of 2020.

MA: FE CAROLYN GO-PINOY Notary Public for Makati City Appointment No. M-330 until December 31, 2020 Roll of Attorneys No. 39698 IBP Lifetime No. 014554/ Zambasulta PTR No. 8138670/ 01.14.2020/ Makati City MCLE Compliance No. VI-0025366 8 Rockwell, Hidalgo Drive, Makati City

# CERTIFICATION OF INDEPENDENT DIRECTOR

the de

I, **MONICO V. JACOB**, Filipino, of legal age, with address at the 7<sup>th</sup> Floor, STI Holdings Center, 6764 Ayala Avenue, Makati City, after having been duly sworn in accordance with law do hereby declare that:

- 1. I am a nominee for independent director of ROCKWELL LAND CORPORATION and have been its independent director since April 6, 2016.
- 2. I am affiliated with the following companies or organizations (including Government-Owned and Controlled Corporations):

COMPANY/ORGANIZATION	POSITION/RELATIONSHIP	PERIOD OF SERVICE	
STI Education Services Group, Inc.	Vice-Chairman and CEO	2016 - Present	
Rosehills Memorial Management, Inc.	Chairman	2014 – Present	
Phil. Life Financial Assurance, Inc.	Chairman	2013 - Present	
STI-West Negros University Corp.	Chairman	2019 - Present	
Lopez Holdings, Inc.	Independent Director	2013 - Present	
Asian Terminals, Inc.	Director	2009 - Present	
Total Consolidated Asset Mgmt., Inc.	Chairman	1999 - Present	
Phoenix Petroleum Philippines, Inc.	Director	2018 - Present	
STI Education Systems Holdings, Inc.	President and CEO	2010 – Present	
Jollibee Foods Corporation	Independent Director	2002 - 2020	
Global Resource for Outsourced Workers, Inc.	Chairman	2002 – Present	
GROW-Vite	Chairman	2014 - Present	
iAcademy	Director	2002 - Present	
Philhealthcare, Inc.	Director	2009 - Present	
PhilPlans First, Inc.	President	2018 - Present	
Maestro Holdings, Inc.	Director	2007 - Present	
Philippines First Insurance Co., Inc.	Director	2016 - Present	

- I possess all the qualifications and none of the disqualifications to serve as an Independent Director of ROCKWELL LAND CORPORATION, as provided for in Section 38 of the Securities Regulation Code, its Implementing Rules and Regulations and other SEC Issuances.
- 4. I am related to the following director/officer/substantial shareholder of (<u>covered company and</u> <u>its subsidiaries and affiliates</u>) other than the relationship provided under Rule 38.2.3 of the Securities Regulation Code. (where applicable)

- 5. To the best of my knowledge, I am not the subject of any pending criminal or administrative case in any of the Courts in the Philippines.
- 6. (For those in government service/affiliated with a government agency or GOCC) I have the required written permission or consent from the (<u>head of the agency/department</u>) to be an independent director in ROCKWELL LAND CORPORATION, pursuant to Office of the President Memorandum Circular No. 17 and Section 12, Rule XVIII of the Revised Civil Service Rules.
- I shall faithfully and diligently comply with my duties and responsibilities as independent director under the Securities Regulation Code and its Implementing Rules and Regulations, Code of Corporate Governance and other SEC issuances.
- 8. I shall inform the Corporate Secretary of ROCKWELL LAND CORPORATION of any changes in the abovementioned information within five days from its occurrence.

Done, this 17th day of July 2020 at Makati City.

SUBSCRIBED AND SWORN to before me this 15th day of July 2020 at Makati City, affiant personally appeared before me and exhibited to me his/her Passport No. EC7728486 issued at DFA NCR East on May 17, 2016.

Doc. No. 117; Page No. 45; Book No. xvSeries of 2020.

MA. FE CAROLYN GO-PINOY

Notary Public for Mekati City Appointment No. M-330 unal December 31, 2020 Roll of Attorneys No. 39698 IBP Lifetime No. 014554/ Zambasulta PTR No. 8138670/ 01.14.2020/ Makati City MCLE Compliance No. VI-0025366 8 Rockwell, Hidaigo Drive, Makati City

# **CERTIFICATION OF INDEPENDENT DIRECTOR**

I, ALBERT F. DEL ROSARIO, Filipino, of legal age, with office address at the 116 Valero corner Rufino Street, Salcedo Village, Makati City, after having been duly sworn in accordance with law do hereby declare that:

- 1. I am a nominee for independent director of ROCKWELL LAND CORPORATION and was elected as independent director since June 8, 2017.
- 2. I am affiliated with the following companies or organizations (including Government-Owned and Controlled Corporations):

COMPANY/	POSITION /	PERIOD OF SERVICE
ORGANIZATION	RELATIONSHIP	
Liste	d Companies	
PLDT Inc.	Director	July 11, 2016 - present
Metro Pacific Investments Corporation	Director	May 4, 2016 – present
Non-Li	isted Companies	
Philippine Stratbase Consultancy, Inc.	Chairman	March 23, 2016 - present
Gotuaco del Rosario Insurance Brokers,	Director	April 10, 2017 – present
Inc.		
Stratbase ADR Institute, Inc.	Chairman	April 1, 2016 – present
Citizens for Promoting Human Rights,	Chairman	June 28, 2018 - present
Inc.		
Indra Philippines, Inc.	Director	April 28, 2016 - present
Metro Pacific Tollways Corporation	Director	April 21, 2016 - present
Two Rivers Pacific Holdings Corporation	Director	June 30, 2016 – present
Metro Pacific Resources, Inc.	Director	June 30, 2016 – present
Metro Pacific Holdings, Inc.	Director	June 30, 2016 - present
Metro Pacific Asset Holdings, Inc.	Director	June 30, 2016 – present
Philippine Telecommunications	Director	June 30, 2016 – present
Investment Corporation		
Enterprise Investments Holdings, Inc.	Director	June 30, 2016 – present
Asia Insurance (Phil.) Corp.	Director	June 24, 2016 – present
CarlosP. Romulo Foundation for Peace &	Trustee	June 10, 2016 – present
Development		
Philippine Cancer Society, Inc.	Trustee	May 22, 2017 – present
Metrobank Foundation, Inc.	Advisory Board	May 9, 2017 - present
CSIS Southeast Asia Program	Trustee	September 1, 2016 – presen

- I possess all the qualifications and none of the disqualifications to serve as an Independent Director of ROCKWELL LAND CORPORATION, as provided for in Section 38 of the Securities Regulation Code, its Implementing Rules and Regulations and other SEC Issuances.
- To the best of my knowledge, I am not related to any director/officer/substantial shareholder of ROCKWELL LAND CORPORATION or any of its subsidiaries and affiliates.

5. I disclose that I am the subject of the following pending criminal or administrative investigation or proceeding.

OFFENSE CHARGED/	TRIBUNAL, OR	STATUS
INVESTIGATED	AGENCY INVOLVED	
PLEASE SEE	CATTACHED LEGAL PENDI	NG CASE

- 6. I am neither an officer nor an employee of any government agency or government-owned and controlled corporation.
- 7. I shall faithfully and diligently comply with my duties and responsibilities as independent director under the Securities Regulation Code and its Implementing Rules and Regulations, Code of Corporate Governance and other SEC issuances.
- 8. I shall inform the Corporate Secretary of ROCKWELL LAND CORPORATION of any changes in the abovementioned information within five days from its occurrence.

Done, this 10 day of July 2020 at Makati City.

Affiant

SUBSCRIBED AND SWORN to before me this 17th day of July 2020 at Makati City, affiant personally appeared before me and exhibited to me his/her Passport No. EC5888000 issued at DFA Manila on November 5, 2015.

Doc. No. 218 Page No. 45 ; Book No. XV Series of 2020.

MA. ZE CAROLYN GO Notary Public for Makati City

appointment No. N-330 until December 31, 2020 Roll of Attomays No. 39698 IBP Lifetime No. 014554/ Zambasulta PTH No. 8138670/ 01.14.2020/ Makati City MCLE Compliance No. VI-0025366 8 Rockweii, Hidalgo Dave, Maxati City

# MATERIAL PENDING LEGAL PROCEEDINGS

 Messrs. Napoleon L. Nazareno, Elmer D. Nitura, Albert F. Del Rosario and other directors and officers of the former PDCP Bank (PDCP), and some officers of the Bangko Sentral ng Pilipinas (BSP) and Development Bank of the Philippines (DBP) (the "Respondents") were charged in a complaint docketed as I.S. No. 2004-631 filed by Chung Hing Wong/Unisteel/Unisco Metals, Inc. (the "Complainants") with the Department of Justice (DOJ), for alleged syndicated estafa, estafa thru falsification of documents, other deceits, malversation and robbery. In the complaint-affidavit, the Complainants alleged that the officers and directors of PDCP deceived the Complainants to secure a loan from PDCP through misrepresentation and with the sinister purpose of taking over the Complainants' corporation. The complaint was referred to the Ombudsman (OMB) by the DOJ considering that some of the Respondents are public officers and the offenses charged were committed in the performance of their official functions.

In the OMB's Review and Recommendation dated November 28, 2008, the OMB approved the DOJ Resolution dated September 7, 2007 DISMISSING the complaint and referred the case back to the DOJ for appropriate action.

The Complainants filed separate Motions for Reconsideration before the DOJ and OMB. On December 16, 2009, the DOJ issued a Resolution denying the Complainants' Motion for Reconsideration for lack of merit. In response, the Complainants filed a Petition for Review with the Secretary of Justice on March 2, 2010. Messrs. Nazareno, Nitura, Del Rosario and the other Respondents filed their respective Comments to the petition. On October 9, 2014, the Secretary of Justice issued a Resolution denying the Petition for Review. In response, Complainants filed a Motion for Reconsideration which remains pending to date with the Office of the Secretary of Justice.

### **OMB** Proceedings

With respect to the Complainants' Motion for Reconsideration with the OMB, the latter issued an Order dated December 4, 2009 denying the same and affirming its Review and Recommendation of November 28, 2008. In response, the Complainants filed a Petition for Certiorari with the Court of Appeals (CA). In a Resolution dated July 26, 2010, the CA dismissed the petition for lack of jurisdiction. Likewise, the Complainants' Motion for Reconsideration was denied by the CA in a Resolution on January 10, 2011.

Subsequently, the Complainants filed a Petition for Review with the Supreme Court (SC) questioning the Decision of the CA. In a Resolution dated March 28, 2011, the SC denied the Complainants' Petition for Review for failure to show any reversible

error in the challenged Decision of the CA. The Complainants filed a Motion for Clarification. In a Resolution dated August 24, 2011, the SC treated the motion as a Motion for Reconsideration of the dismissal of the Petition and denied the same. The said Resolution of the SC became FINAL AND EXECUTORY based on the Entry of Judgment dated October 26, 2011. The Complainants however still filed a Motion for Clarification and Motion to Refer Case to the Supreme Court en Banc. In a Resolution dated October 10, 2012, the SC ordered the said motion expunged from the records of the case as the petition has already been denied with FINALITY and an ENTRY OF JUDGMENT and Letter of Transmittal already sent to the CA as early as October 26, 2011.

# REPUBLIC OF THE PHILIPPINES ) PASIG CITY ) S.S.

# SECRETARY'S CERTIFICATE

I, ENRIQUE I. QUIASON, Filipino, of legal age, the duly elected and incumbent Corporate Secretary of **ROCKWELL LAND CORPORATION** (the "Corporation"), a corporation duly organized and existing under the laws of the Republic of the Philippines, DO HEREBY CERTIFY, That:

I am familiar with the facts herein certified and duly authorized to certify the same;

None of the Directors and Independent Directors are elected Public Servants;

To the best of the Corporation's knowledge, information and belief, none of the Directors and Independent Directors and/or Officers of the Corporation are appointed and/or employees in any government agency.

WITNESS THE SIGNATURE of the undersigned this 17th day of July, 2020 at Makati City.

**ENRIQUE I. QUIASON** Corporate Secretary

SUBSCRIBED AND SWORN to before me on the date and place first above written; Affiant exhibited to me his Community Tax Certificate No. 11688356 issued on January 3, 2019 at Pasig City and with SSS No. 03-8352363-1 as competent evidence of identity.

Doc. No. 216; Page No. 45; Book No. x4; Series of 2020.

MA. FÉ CAROLYN GO-PINCY Notary Public for Makati City Appointment No. M-330 until December 31, 202: Roll of Attorneys No. 39698 IBP Lifetime No. 014554/ Zambasulta PTR No. 8138670/ 01.14.2020/ Makati City MCLE Compliance No. VI-0025366 8 Rockweli, Hidaigo Drive, Makati City

# MANAGEMENT DISCUSSION and ANALYSIS of FINANCIAL CONDITION and RESULTS of OPERATIONS

The following management's discussion and analysis of the Company's financial condition and results of operations should be read in conjunction with the Company's audited consolidated financial statements, including the related notes thereto, annexed to this Annual Report.

# **INTRODUCTION**

Rockwell Land Corporation's net income after tax (NIAT) in 2019 amounted to ₽3.0 billion, a growth of 18% compounded annually since 2017. As a percentage to revenues, net income was 19% for 2019, 16% for 2018 and 15% for 2017.

Total revenues grew to P15.7 billion in 2019, increasing at a compounded annual rate of 5% since 2017. Residential development accounted for 82% of the total revenues in 2019, slightly lower than its 86% in 2018 due to a higher contribution from commercial revenues. The contribution of Hotel Operations continues from last year at 2% of total revenues.

Earnings before interest, taxes, depreciation and amortization (EBITDA) in 2019 amounted to  $\clubsuit$ 6.0 billion representing 38% of total revenues and a 20% compounded annual growth since 2017. EBITDA from Residential Development accelerated by 13% annually from 2017 mainly due to the strong performance of Proscenium and The Vantage development. On the other hand, Commercial Development accelerated by 35% from P1.2B to P2.2B in 2 years due to additional leasable spaces of 90,000 sqm. Meanwhile, the Hotel Operations' EBITDA grew to  $\clubsuit$ 105 million due to improved occupancy and room rates of Edades Serviced Apartments.

Residential development, commercial development and hotel operations contributed 63%, 36% and 2% to total EBITDA in 2019, respectively.

The ratio of cost of real estate to total revenues improved to 49% coming from 52% in 2018 and 57% in 2017. This is due to lower costs incurred for most residential projects.

Besides the recent acquisitions, the Company is not aware of any event that could materially affect the statement of comprehensive income reported in this Annual Report except for the impact to the financial statements of the full adoption of the PFRS 15 which took effect starting January 2018 and PFRS 16 which took effect starting January 2019.

By the end of 2019 debt level was at  $\clubsuit25.7$  billion while the net-debt-to-equity ratio stands at 0.82. The debt is composed of the outstanding balances of  $\clubsuit10.0$  billion corporate notes drawn in portion from January to August 2013,  $\clubsuit5.0$  billion from bond issuance in November 2013 and  $\clubsuit20.8$  billion term and CTS loans drawn from 2017-2019. About  $\clubsuit2.3B$  or 9% of the total debt has a floating interest rate. Below is a table showing the key performance indicators of the Company for 2017-2019.

KPI	2019	2018	2017
EBITDA (P)	6.0 billion	5.4 billion	4.2 billion
Current Ratio (x)	2.47	2.17	2.85
Net DE Ratio (x)	0.82	1.16	1.02
Asset to Equity Ratio (x)	2.61	2.97	2.82
Interest coverage ratio (x)	4.17	4.62	5.49
ROA	5.00%	4.91%	4.92%

KPI	2019	2018	2017
ROE	13.85%	14.26%	13.31%
EPS (P)	0.48	0.42	0.36

Notes:

(1) EBITDA [Net Income + (Interest Expense, Provision for Income Tax, Depreciation & Amortization)] (2) Current ratio [Current assets/Current liabilities]

(3) Net debt to equity ratio [(Total Interest bearing debt)-(Cash and cash equivalents) / Total Equity]

(4) Assets to Equity Ratio [Total Assets/Total Equity]

(5) Interest coverage ratio [EBITDA/ Total interest payments]

(6) ROA [Net Income/Average Total Assets]

(7) ROE [Net Income/Average Total Equity]

(8) EPS [Net Income/number of common shares outstanding]

# **RESULTS OF OPERATIONS**

The following section provides information on the results of operations and financial condition for the periods 2017-2019.

# Review of 2019 versus 2018

The following table shows the breakdown of the revenues by business segment for the periods 2017-2019.

	2019	% to Total	2018	% to Total	2017	% to Total
Residential Development (1)	12,938	82%	13,411	86%	12,567	88%
Commercial Development (2)	2,482	16%	1,990	13%	1,424	10%
Hotel Operations <sup>(3)</sup>	290	2%	283	2%	313	2%
Total Consolidated Revenues	15,709	100%	15,684	100%	14,303	100%
Share in Net Income (Losses) in JV and associate <sup>(4)</sup>	323		271		265	

Notes:

- Revenues from this segment consist of the following projects in the years indicated: The Grove (2017 to 2019), The Proscenium Towers (2017 to 2019), 53 Benitez (2017 to 2019),32 Sanson (2017 to 2019), Vantage (2017-2019), Edades Suites (2017-2019), Stonewell (2017-2019), The Arton West (2017-2019, The Arton North (2018-2019), Aruga Resort and Residences -Mactan (2018-2019, Fordham (2019), and Terreno South (2019).
- 2. Revenues from this segment include leasing income, cinema revenues and revenue from sale of office units from 8 Rockwell and Proscenium projects. The amounts exclude revenues from RBC. Under the Accounting policy for a jointly controlled entity, results of operations of RBC are not consolidated line by line.
- 3. Revenues from Hotel Operations come from the operations of Aruga Serviced Apartments in Edades Tower (2017-2019) and The Grove (2017).
- 4. These amounts represent the Company's share in the net income after tax of RBC (2017-2019) and RCDC (2019).

Below is another table showing the breakdown of revenues by type of revenue for the periods 2017-2019.

	2019	% to Total	2018	% to Total	2017	% to Total
Residential Sales <sup>(1)</sup>	12,504	80%	13,099	84%	12,184	85%
Office Sales <sup>(2)</sup>	2	0%	42	0%	74	1%
Commercial Leasing	1,845	12%	1,499	10%	1,007	7%
Room Revenues	221	1%	220	1%	286	2%
Others <sup>(3)</sup>	1,137	7%	824	5%	753	5%
Total Consolidated	15,709	100%	15,684	100%	14,303	100%
Revenues	·					

Notes:

1. Pertains only to sales of condominium units (at present value) and related interest income.

2. Pertains to sale of office units (at present value) and related interest income.

3. Includes income from Cinema, parking and other income.

# **Business Segments**

The details of the individual performance of each business segment, in terms of revenues and EBITDA, are as follows:

**Residential Development** contributed 82% of the total revenues of 2019. Total revenues reported from the sale of condominium units, including accretion of interest income, amounted to P12.9 billion. The 4% decrease in this segment's revenue was mainly due to lower project accomplishment of Proscenium and The Vantage (substantial completion in 2018). EBITDA from this segment amounted to P3.8 billion, which represents 63% of the total EBITDA of P6.0 billion.

Reservation sales reached P16.7 billion, 12% higher than last year's P14.9 billion, driven by Rockwell South and Nara Residences, which were both launched in 2019.

*Commercial Development* revenues amounted to P2.5 billion, higher by 25% than last year. Leasing Income, which accounts for bulk of the segment revenues, grew from P1.5 billion to P1.8 billion due mainly from the Mall Expansion, Santolan Town Plaza and RBC Sheridan. Overall, contribution from the Commercial segment improved from 13% to 16% of total revenues. This excludes the share in the joint venture (RBC) as this is reported as "Share in Net Losses (Income) of JV" under Other Income (Expenses) and not consolidated line by line in the consolidated financial statements.

The details of the performances per source of revenue stream are explained as follows:

- Revenues from Retail operations amounted to ₽1.4 billion and accounted for 9% of total consolidated revenues. This increased by 19% vs. last year's revenues of ₽1.2 billion, mainly driven by the increased occupancy of the expansion of the Power Plant Mall, RBC Sheridan and Santolan Town Plaza in 2019.
- Cinema Operations amounted to P278.4 million and comprised 2% of the total revenues.
- Office Leasing accelerated to ₽602.9 million from ₽451.2 million last year due to increased occupancy from RBC Sheridan, Santolan Town Plaza and 8 Rockwell. The Rockwell-Meralco BPO Venture, generated gross revenues of ₽738.6 million, which grew by 5% from last year's ₽701.2 million from the annual rent escalation. At its 70% share, the Company generated revenues of ₽517.0 million and a share in net income of ₽307.8 million. To reiterate, only the ₽307.8 million share in net income of RBC is reflected in the Company's consolidated statements of comprehensive income as "Share in Net Losses (Income) of JV".

The Commercial segment's EBITDA amounted to  $\clubsuit2.2$  billion, comprised of Retail and Office at 53% and 47%, respectively. EBITDA increased by 45% from last year's  $\clubsuit1.5$  billion due to higher occupancy in retail and office spaces and contributed 36% to the total EBITDA.

*Hotel Operations* contributed 2% of the total consolidated revenues for 2019. Revenues increased from P283.5 to P289.9 million and EBITDA grew by 42% to P105.0 million.

# **Costs and Expenses**

*Cost of real estate* amounted to P7.7 billion in 2019, 5% lower than the P8.1 billion that was recorded in 2018 following the decrease in residential revenues.

*General and administrative expenses (G&A)* amounted to P2.1 billion which represents 13% of the total revenues. The level of expenses declined by 2% vs. last year's  $\Huge{P2.2}$  billion. This is mainly attributable to lower expenses incurred from taxes due to due to lower business taxes resulting from lower collections.

*Interest Expense* amounted to  $\neq 1.4$  billion, which is 17% higher than last year's  $\neq 1.2$  billion. Interest incurred increased as loan balance increase from  $\neq 24.3$  billion to  $\neq 25.8$  billion at a higher interest rate per annum of 5.6% vs. 2017's 5.4%. This is partially offset with the capitalization of interest on borrowing costs on construction costs spent to date for commercial and hotel developments.

Share in Net Losses (Income) of JV and associate recorded at P322.7 million, a 19% growth from last year of P270.6 million due to higher share in RBC Ortigas and new contribution from RCDC. At 70% share in JV, the gross revenues increased by 5% to P517.0 million due to higher rental rate. At 14.7% share in associate, the profit or loss/total comprehensive income of the associate for the period ended November 20, 2019 amounted to P14.9 million. The share in net income is reported net of taxes and represents the Company's share in the operations generated by RBC and RCDC.

# **Provision for Income Tax**

Provision for income tax amounted to P1,018.9 million, which is 6% higher than last year's provision of P965.7 million. The effective tax rate for 2019 is 25.3% lower than 2018's 27.3% and lower than the statutory tax rate of 30.0% due to the Company's share in the income of RBC and RCDC, which is no longer subject to income tax.

# **Project and capital expenditures**

The Company spent a total of  $\neq$ 11.1 billion for project and capital expenditures in 2019. Bulk of the expenditures pertained to development costs of Proscenium, Aruga Hotel in Makati, Aruga Resort and Residences – Mactan and costs to acquire certain properties.

# FINANCIAL CONDITION

Total Assets as of December 31, 2019 amounted to P63.5 billion, which grew by 12% from last year's P56.7 billion mainly due to completed and ongoing construction of residential development projects, Aruga Hotel in Makati and several investment properties, as well as recognition of Trade receivables following the completion progress of ongoing residential projects.

Total Liabilities as of December 31, 2019 amounted to  $\pm$ 39.2 billion, higher than 2018's  $\pm$ 37.6 billion. The increase in liabilities was mainly from loans availed to fund construction of both residential and commercial projects.

Total Equity as of December 31, 2019 amounted to  $\cancel{P}24.3$  billion. The 28% growth is mainly attributable to the  $\cancel{P}3.0$  billion Net Income and the  $\cancel{P}2.8$  billion non-controlling interests of RCDC in 2019.

Current ratio as of December 31, 2019 is 2.47x from 2.17x the previous year while Net debt to equity ratio decreased to 0.82 in 2019 from 1.16x in 2018.

# Causes for any material changes (+/- 5% or more) in the financial statements

Statement of Comprehensive Income Items – 2019 vs. 2018

5% decrease in Sale of condominium units Mainly driven by lower project completion of Proscenium and the Vantage projects.

23% increase in Lease income Due to increased occupancy from the PPM expansion, RBC Sheridan and Santolan Town Plaza.

*50% increase in Other revenues* Primarily due to higher carpark income and gain from sale of an office unit.

*5% decrease in Cost of Real Estate* Primarily due lower construction completion from Proscenium and Vantage.

*10% increase in Selling Expenses* Primarily due to higher commissions for Rockwell South and Arton projects.

17% increase in Interest Expense Mainly due to higher loan balance and interest rate per annum.

19% increase in Share in Net Income of Joint Venture and Associate Attributable to higher rental rates of RBC Ortigas and first-time recognition of share in net income of associate (RCDC).

#### 100% increase in Gain on bargain purchase

Due to higher fair values of the identifiable net assets of RCDC than the consideration given.

100% increase in Gain on remeasurement of previously held interest Due to higher fair values of the identifiable net assets of RCDC than the book value of the initial investment.

### 105% decrease in Foreign Exchange Gain

Due to the impact of weaker Peso on the US dollar collections.

### 18,567% increase in Other Comprehensive Loss

Mainly due to the remeasurement loss on employee benefits following the lower discount rate in 2019 vs. 2018.

#### Balance Sheet items - 2019 vs. 2018

#### 178% increase in Cash and Cash Equivalents

Primarily due to collections of upon turnover dues from Proscenium and 32 Sanson-Buri and proceeds from loan borrowings.

12% decrease in Receivables and contract assets (Current and Non-current) Mainly due to collections of upon turnover dues from Proscenium and 32 Sanson-Buri.

# 15% increase in Real Estate Inventories

Due to ongoing construction and acquisitions.

10% decrease in Advances to Contractors Due to recoupment of advances of Proscenium Sakura, Lincoln and Kirov, and 32 Sanson-Buri in 2019.

### 64% increase in Other Current Assets

Due to higher creditable withholding taxes, prepaid costs and input VAT.

### 15% increase in Investment properties

Due to recognition of right-of-use assets, driven by change in accounting standards of PFRS 16 on leases amounting to P524.5 million and investment properties in progress for One Proscenium.

44% increase in Property and equipment

Mainly due to increase in construction in progress for Aruga Hotel.

### 12% decrease in Investment in Joint Venture and Associate

Mainly due to dividend distribution from joint venture and reversal of investment in associate after acquiring controlling interests in RCDC which is now accounted as investment in subsidiary and fully consolidated with Parent FS.

78% increase in Investment in equity instruments at FVOCI Due to additional equity instruments and fair value remeasurement.

### 83% decrease in Deferred Tax Asset

The decrease is primarily due to decrease NOLCO of subsidiaries and the restatement of 2018 balances for PFRS adjustments.

#### 85% increase in Other Noncurrent Asset

Due to increase in Advances to Contractors related to One Proscenium and Aruga Hotel, and due from related parties.

#### 17% decrease in Trade and other payables

Mainly due to decrease in accrued project costs and deposits from preselling.

# 6% increase in Interest Bearing Loan and Borrowings (Current + Non current) Due to higher loan drawdown of $\clubsuit$ 8.6B, mostly at term loan and CTS financing agreement versus repayment.

5% increase in Installment Payable – net of current portion (Current + Non current) Due to accretion of interest expense.

#### 17% increase in Deferred Tax Liabilities

Due to increase in revenue recognition from Proscenium Residences, Lorraine and The Vantage.

#### 100% increase in Lease liability

Mainly refers to lease payments discounted over the lease term for Santolan Town Plaza and RBC Sheridan, driven by the change in accounting standards of PFRS 16 on leases.

118% increase in Pension liability Mainly due to remeasurement loss on plan assets for the year 2019.

26% increase in Deposits and other liabilities Primarily due to the increase in deposits from preselling.

44% increase in Other comprehensive income Due to market appreciation of investments.

### 22% increase in Retained Earnings

Due to net income after tax of  $\clubsuit3.0$  billion for 2019 net of dividends amounting to  $\clubsuit504.9$  million and impact on the adoption of IFRIC interpretation on capitalized borrowing costs and PFRS 16 on leases amounting to  $\clubsuit65.8$  million.

466% increase in Non-controlling interests Primarily due to recognition of non-controlling interests of RCDC.

# **RESULTS OF OPERATIONS**

The following section provides information on the results of operations and financial condition for the periods 2016-2018.

# Review of 2018 versus 2017

The following table shows the breakdown of the revenues by business segment for the periods 2016-2018.

	2018	% to Total	2017	% to Total	2016	% to Total
Residential Development (1)	13,411	86%	12,567	88%	11,040	87%
Commercial Development (2)	1,990	13%	1,424	10%	1,324	10%
Hotel Operations <sup>(3)</sup>	283	2%	313	2%	347	3%
Total Consolidated Revenues	15,684	100%	14,303	100%	12,711	100%
Share in Net Income (Losses) in JV <sup>(4)</sup>	271		265		254	

Notes:

- Revenues from this segment consist of the following projects in the years indicated: 205 Santolan (2016), The Grove (2015 to 2018), The Proscenium Towers (2015 to 2018), 53 Benitez (2015 to 2017),32 Sanson (2015 to 2018), Vantage (2016-2018), Edades Suites (2016-2018), Stonewell (2016-2018), The Arton West (2017-2018), Aruga Resort and Residences -Mactan (2018).
- 2. Revenues from this segment include leasing income, cinema revenues and revenue from sale of office units from 8 Rockwell and Proscenium projects. The amounts exclude revenues from RBC. Under the Accounting policy for a jointly controlled entity, results of operations of RBC are not consolidated line by line.
- 3. Revenues from Hotel Operations come from the operations of Aruga Serviced Apartments in Edades Tower and The Grove (2016-2017).
- 4. These amounts represent the Company's share in the net income after tax of RBC.

Below is another table showing the breakdown of revenues by type of revenue for the periods 2016-2018.

	2018	% to Total	2017	% to Total	2016	% to Total
Residential Sales <sup>(1)</sup>	13,099	92%	12,184	85%	10,834	85%
Office Sales <sup>(2)</sup>	42	0%	74	1%	77	1%
Commercial Leasing	1,499	10%	1,007	7%	915	7%
Room Revenues	220	2%	286	2%	326	3%
Others <sup>(3)</sup>	824	6%	753	5%	559	4%
Total Consolidated	15,684	11 <b>0</b> %	14,303	100%	12,711	100%
Revenues						

Notes:

- 1. Pertains only to sales of condominium units (at present value) and related interest income.
- 2. Pertains to sale of office units (at present value) and related interest income.
- 3. Includes income from Cinema, parking and other income.

# **Business Segments**

The details of the individual performance of each business segment, in terms of revenues and EBITDA, are as follows:

**Residential Development** contributed 86% of the total revenues of 2018. Total revenues reported from the sale of condominium units, including accretion of interest income, amounted to P13.4 billion. The 7% increase in this segment's revenue was largely influenced by higher construction accomplishment for Edades Suites and Rockwell Primaries' The Vantage as well as higher bookings of 32 Sanson, Grove and Vantage. EBITDA from this segment amounted to P3.8 billion, which represents 71% of the total EBITDA of P5.4 billion.

Reservation sales reached  $\clubsuit$ 14.9 billion, 30% higher than last year's  $\clubsuit$ 11.6 billion, driven by Proscenium, Arton and Aruga Resort & Residences - Mactan, which was launched in 2018.

*Commercial Development* revenues amounted to  $\clubsuit 2.0$  billion, higher by 40% than last year. Leasing Income, which accounts for bulk of the segment revenues, grew from  $\clubsuit 1.0$  billion to  $\clubsuit 1.5$  billion due mainly from the mall expansion and RBC Sheridan. Overall, contribution from the Commercial segment improved from 10% to 13% of total revenues. This excludes the share in the joint venture (RBC) as this is reported as "Share in Net Losses (Income) of JV" under Other Income (Expenses) and not consolidated line by line in the consolidated financial statements.

The details of the performances per source of revenue stream are explained as follows:

- Revenues from Retail operations amounted to ₽1.2 billion and accounted for 7% of total consolidated revenues. This increased by 26% vs. last year's revenues of ₽909.5 million, mainly driven by the opening of the expansion of the Power Plant Mall in 2018 which added 5,600 sqm of leasable area.
- Cinema Operations amounted to ₽277.7 million and comprised 2% of the total revenues due to opening of six (6) new cinemas.
- Office Leasing accelerated to ₱451.0 million from ₱198.8 million last year due to increased occupancy from RBC Sheridan and 8 Rockwell.
- Office Leasing, operated under the Rockwell-Meralco BPO Venture, generated gross revenues of ₽701.4 million, which grew by 2% from last year's ₽689.0 million from the annual rent escalation. At its 70% share, the Company generated revenues of ₽491.0 million and a share in net income of ₽270.6 million. To reiterate, only the ₽270.6 million share in net income of RBC is reflected in the Company's consolidated statements of comprehensive income as "Share in Net Losses (Income) of JV".

The Commercial segment's EBITDA amounted to  $\clubsuit1.5$  billion, comprised of Retail and Office at 62% and 38%, respectively. EBITDA increased by 26% from last year's  $\clubsuit1.2$  billion due to the additional leasable spaces from new projects in retail and office.

*Hotel Operations* contributed 2% of the total consolidated revenues for 2018. Revenues declined from  $\clubsuit$ 312.7 to  $\clubsuit$ 283.5 million but resulted only to a 2% drop in EBITDA from  $\clubsuit$ 75.4 million to  $\clubsuit$ 73.7 million in 2018 due to lower operating expenses with the discontinue Aruga at The Grove.

# **Costs and Expenses**

*Cost of real estate* amounted to #8.1 billion in 2018, almost flat with #8.2 billion that was recorded in 2017 due to lower cost incurred.

*General and administrative expenses (G&A)* amounted to  $\clubsuit 2.2$  billion which represents 14% of the total revenues. The level of expenses grew by 19% vs. last year's  $\clubsuit 1.8$  billion. This is mainly attributable to additional expenses incurred from taxes due to higher collections in 2017; higher manpower costs, depreciation expenses and occupancy and administrative costs with the opening of new projects, RBC Sheridan in July 2017 and the Power Plant Mall Expansion and Santolan Town Plaza both opened in early 2018.

*Interest Expense* amounted to P1,161.9 million, which is 62% higher than 2017's P718.0 million. Interest incurred increased as loan balance increased from P20.0 billion to P24.3 billion at a higher interest rate per annum of 5.4% vs. 2017's 5.3%.

Share in Net Losses (Income) of JV recorded at P270.6 million, a 2% growth from last year of P264.7 million. At 70% share, the gross revenues increased by 2% to P491.0 million due to higher rental rate. The share in net income is reported net of taxes and represents the Company's share in the operations generated by RBC.

# **Provision for Income Tax**

Provision for income tax amounted to P965.7 million, which is 16% higher than last year's provision of P834.5 million. The effective tax rate for 2018 is 27.3%, slightly lower than 2017's 27.8% and still lower than the statutory tax rate of 30.0% due to the Company's share in the income of RBC, which is no longer subject to income tax.

# **Project and capital expenditures**

The Company spent a total of  $\mathbb{P}12.7$  billion for project and capital expenditures in 2018. Bulk of the expenditures pertained to development costs of Proscenium, Aruga Hotel in Makati, Aruga Resort and Residences – Mactan and final payments for new retail and office projects in 2018.

# FINANCIAL CONDITION

Total Assets as of December 31, 2018 amounted to  $\clubsuit56.7$  billion, which grew by 19% from last year's  $\clubsuit47.8$  billion mainly due to completed and ongoing construction of residential development projects, Aurga Hotel in Makati and several investmet properties, as well as recognition of Trade receivables following the completion progress of ongoing residential projects (Edades Suites and The Vantage).

Total Liabilities as of December 31, 2018 amounted to  $\blacksquare 37.6$  billion, higher than 2017's  $\blacksquare 30.8$  billion. The increase in liabilities was mainly from loans availed to fund construction of both residential and commercial projects.

Total Equity as of December 31, 2018 amounted to P19.1 billion. The 13% acceleration is mainly attributable to the P2.6 billion Net Income in 2018.

Current ratio as of December 31, 2018 is 2.17x from 2.85x of the previous year while Net debt to equity ratio increased to 1.16x in 2018 from 1.02x in 2017.

# Causes for any material changes (+/- 5% or more) in the financial statements

### Statement of Comprehensive Income Items - 2018 vs. 2017

#### *5% increase in Sale of condominium units*

Mainly driven by higher sales bookings of 32 Sanson, Grove and the Vantage projects and higher construction completion from Edades Suites and Vantage 49% increase in Lease income

Due to increased leasable area from the mall expansion and RBC Sheridan.

### 20% increase in Interest Income

Mainly due to higher interest income accretion from sales bookings at The Arton, Vantage and Aruga Resort and Residences – Mactan, which launched 276 units in October 2018.

#### 31% increase in Cinema revenues

Primarily due to additional seating capacity from six (6) new cinemas

### 23% decrease in Room revenues

Due the discontinuance of Aruga at the Grove serviced apartments

### 19% increase in General and Administrative Expenses

Due to increase in expenses from higher taxes due to higher collection in 2017 and higher operating expense (manpower, occupancy and administrative expenses) and depreciation of the newly launched retail and office projects.

#### 10% increase in Selling Expenses

Primarily due to higher sales commission and marketing expenses, driven by change in accounting standards of PFRS 15 amounting to P132 million, which were previously classified as prepaid selling expenses which are amortized over the construction period. Under the new standard, marketing expenses are now classified as period costs.

### 62% increase in Interest Expense

Mainly due to higher loan balance and interest rate per annum.

*338% increase in Foreign Exchange Gain* Due to the impact of weaker Peso on the US dollar collections

### 102% decrease in Other Comprehensive Income

Mainly due to the remeasurement loss on employee benefits following a drop in stock market performance in 2018 vs. 2017.

### Balance Sheet items – 2018 vs. 2017

#### 20% decrease in Cash and Cash Equivalents Primarily due to construction activities for ongoing residential, commercial and hotel projects.

45% increase in Receivables and contract assets Mainly due to higher cumulative sales bookings and higher construction completion

# 13% increase in Real Estate Inventories

Mainly due to ongoing construction completion

### 24% decrease in Advances to Contractors

Due to ongoing construction completion of Proscenium's Kirov and Sakura which are nearly complete

*16% decrease in Other Current Assets* Due to lower deferred selling expenses.

37% increase in Property and equipment Mainly due to increase in construction in progress for Aruga Hotel.

17% increase in Joint Venture and Associate Mainly due to new JV Agreement with Carmelray Property Holdings Inc.

19% increase in Investment in equity instruments at FVOCI/Available-for-sale investments Due to fair value remeasurement.

*39,199% increase in Deferred Tax Asset* The increase is primarily due to NOLCO coming from Subsidiaries.

# 171% increase in Noncurrent Asset

Due to change in accounting treatment for Advances to Contractors related to Commercial Projects, which classifies advances on Investment Properties and PPE as long-term.

*11% increase in Trade and Other Payables* Mainly attributable to increase in deferred output VAT.

22% increase in Interest Bearing Loan and Borrowings (Current + Non current) Due to loan drawdown of ₽7.2B, mostly at short-term and CTS financing agreement

5% increase in Installment Payable – net of current portion Due to accretion of interest expense.

*104% increase in Deferred Tax Liabilities* Due to increase in revenue recognition from Edades Suites, Proscenium Residences and Vantage.

### 5% decrease in Pension liability

Mainly due to remeasurement gain on plan assets for the year 2018.

# 53% increase in Deposits and other liabilities

Primarily due to the increase deposits in preselling for The Arton by Rockwell, and higher Security deposits resulting from higher occupancy from the mall expansion, RBC Sheridan and Santolan Town Plaza.

*36% increase in Other comprehensive income* Due to market appreciation of investments.

# ANNEX D

# COVER SHEET

### for AUDITED FINANCIAL STATEMENTS

SEC Registration Number													
6	2	8	9	3									

#### COMPANY NAME

R	0	С	K	W	E	L	L		L	A	Ν	D	С	0	R	Р	0	R	A	Т	Ι	0	Ν	A	N	D	
S	U	B	S	Ι	D	Ι	A	R	Ι	E	S																

#### PRINCIPAL OFFICE (No. / Street / Barangay / City / Town / Province )

2	F		8		R	0	c	k	w	e	1	1	,		H	i	d	a	1	g	0		D	r	i	v	e	,	
R	0	c	k	w	e	l	l		С	e	n	t	e	r	,		M	a	k	a	t	i		С	i	t	y		

N / A				
Mobile Number				
N/A				
Fiscal Year (Month / Day)				
December 31				
ion				
one Number/s Mobile Number				
93-0088 N/A				
0				

# Ground Floor, East Podium, Joya Lofts & Towers, 28 Plaza Drive, Rockwell Center, Makati City 1200

NOTE 1 In case of death, resignation or cessation of office of the officer designated as contact person, such incident shall be reported to the Commission within thirty (30) calendar days from the occurrence thereof with information and complete contact details of the new contact person designated.
 2 All Boxes must be properly and completely filled-up. Failure to do so shall cause the delay in updating the corporation's records with the Commission and/or non-receipt





# STATEMENT OF MANAGEMENT'S RESPONSIBILITY FOR FINANCIAL STATEMENTS

The management of **ROCKWELL LAND CORPORATION AND SUBSIDIARIES** is responsible for the preparation and fair presentation of the consolidated financial statements including the schedules attached therein, for the years ended December 31, 2019 and 2018, in accordance with the prescribed financial reporting framework indicated therein, and for such internal control as management determines is necessary to enable the preparation of financial statements that are free from material misstatement, whether due to fraud or error.

In preparing the financial statements, management is responsible for assessing the Company's ability to continue as a going concern, disclosing, as applicable matters related to going concern and using the going concern basis of accounting unless management either intends to liquidate the Company or to cease operations, or has no realistic alternative but to do so.

The Board of Directors (Trustees) is responsible for overseeing the Company's financial reporting process.

The Board of Directors (Trustees) reviews and approves the financial statements including the schedules attached therein and submits the same to the stockholders or members.

SyCip Gorres Velayo & Co., the independent auditor appointed by the stockholders, has audited the financial statements of the company in accordance with Philippine Standards on Auditing, and in its report to the stockholders or members, has expressed its opinion on the fairness of presentation upon completion of such audit.

MANUEL M. LOPEZ

Chairman of the Board

NESTOR J. PADILLA Chief Executive Officer

ELLEN V. ALMODIEL Chief Financial Officer

Signed this \_\_\_\_\_ day of June 2020.

SUBSCRIBED AND SWORN to before me this day 25 June 2020 at Makati City, affiant exhibiting to me his/her Passport as follows:

NAME Manuel M. Lopez Nestor J. Padilla Ellen V. Almodiel

Doc No.  $\frac{162}{34}$ ; Page No.  $\frac{34}{34}$ ; Book No.  $\frac{34}{34}$ ; Series of 2020. **PASSPORT NO.** P1793181B P3279524A P2373847B **DATE ISSUED** 30 May 2019 03 June 2017 29 June 2019 PLACE ISSUED DFA Manila DFA NCR Central DFA NCR East

MA. FE CAROLYN GO-PINOY Notary Public for Makati City Appointment No. M-330 until December 31, 2020 Roll of Attorneys No. 39698 IBP Lifetime No. 014554/ Zambasulta PTR No. 8138670/ 01.14.2020/ Makau City MCLE Compliance No. VI-0025366 8 Rockweii, Hidaigo Enve, Makau City



SyCip Gorres Velayo & Co. 6760 Ayala Avenue 1226 Makati City Philippines Tel: (632) 891 0307 Fax: (632) 819 0872 ey.com/ph BOA/PRC Reg. No. 0001, October 4, 2018, valid until August 24, 2021 SEC Accreditation No. 0012-FR-5 (Group A), November 6, 2018, valid until November 5, 2021

# **INDEPENDENT AUDITOR'S REPORT**

The Stockholders and the Board of Directors Rockwell Land Corporation 2F 8 Rockwell Hidalgo Drive, Rockwell Center Makati City

# Opinion

We have audited the consolidated financial statements of Rockwell Land Corporation and its subsidiaries (the Group), which comprise the consolidated statements of financial position as at December 31, 2019 and 2018, and the consolidated statements of comprehensive income, consolidated statements of changes in equity and consolidated statements of cash flows for each of the three years in the period ended December 31, 2019, and notes to the consolidated financial statements, including a summary of significant accounting policies.

In our opinion, the accompanying consolidated financial statements present fairly, in all material respects, the consolidated financial position of the Group as at December 31, 2019 and 2018, and its consolidated financial performance and its consolidated cash flows for each of the three years in the period ended December 31, 2019 in accordance with Philippine Financial Reporting Standards (PFRSs).

# **Basis for Opinion**

We conducted our audits in accordance with Philippine Standards on Auditing (PSAs). Our responsibilities under those standards are further described in the *Auditor's Responsibilities for the Audit of the Consolidated Financial Statements* section of our report. We are independent of the Group in accordance with the Code of Ethics for Professional Accountants in the Philippines (Code of Ethics) together with the ethical requirements that are relevant to our audit of the consolidated financial statements in the Philippines, and we have fulfilled our other ethical responsibilities in accordance with these requirements and the Code of Ethics. We believe that the audit evidence we have obtained is sufficient and appropriate to provide a basis for our opinion.

### **Key Audit Matters**

Key audit matters are those matters that, in our professional judgment, were of most significance in our audit of the consolidated financial statements of the current period. These matters were addressed in the context of our audit of the consolidated financial statements as a whole, and in forming our opinion thereon, and we do not provide a separate opinion on these matters. For each matter below, our description of how our audit addressed the matter is provided in that context.

We have fulfilled the responsibilities described in the *Auditor's Responsibilities for the Audit of the Consolidated Financial Statements* section of our report, including in relation to these matters. Accordingly, our audit included the performance of procedures designed to respond to our assessment of the risks of material misstatement of the consolidated financial statements. The results of our audit procedures, including the procedures performed to address the matters below, provide the basis for our audit opinion on the accompanying consolidated financial statements.





# Real Estate Revenue and Cost Recognition

The Group's revenue recognition process, policies and procedures are significant to our audit because these involve application of significant judgment and estimation: (1) assessment of the probability that the entity will collect the consideration from the buyer; (2) determination of the transaction price; (3) application of the output method as the measure of progress in determining real estate revenue; (4) determination of the actual costs incurred as cost of real estate sold; and (5) recognition of cost to obtain a contract.

In evaluating whether collectability of the amount of consideration is probable, the Group considers the significance of the buyer's initial payments in relation to the total contract price (or buyer's equity). Collectability is also assessed by considering factors such as past history with the buyer, age and pricing of the property. Management regularly evaluates the historical sales cancellations and back-outs if it would still support its current threshold of buyers' equity before commencing revenue recognition.

In determining the transaction price, the Group considers the selling price of the real estate property and other fees and charges collected from the buyers that are not held on behalf of other parties.

In measuring the progress of its performance obligation over time, the Group uses the output method. This method measures progress based on physical proportion of work done on the real estate project which requires technical determination by the Group's specialists (project engineers). This is based on the weekly project accomplishment report prepared by the project inspector as approved by the project engineer which integrates the surveys of performance to date of the construction activities for both sub-contracted and those that are fulfilled by the Group itself.

In determining the actual costs incurred to be recognized as cost of real estate sold, the Group estimates costs incurred on materials, labor and overhead which have not yet been billed by the contractors.

The Group identifies sales commission after contract inception as the cost of obtaining the contract. For contracts which qualified for revenue recognition, the Group capitalizes the total sales commission due to sales agent as cost to obtain contract and recognizes the related commission payable. The Group uses percentage of completion method (POC) in amortizing sales commission consistent with the Group's revenue recognition policy.

The disclosures related to the real estate revenue and cost are included in Notes 5, 21 and 23 to the consolidated financial statements.

### Audit Response

We obtained an understanding of the Group's revenue recognition process.

For the buyers' equity, we evaluated management's basis of the buyer's equity by comparing this to the historical analysis of sales collections from buyers with accumulated payments above the collection threshold. We traced the analysis to supporting documents such as request for cancellation form and notice of cancellation.

For the determination of the transaction price, we obtained an understanding of the nature of other fees charged to the buyers. For selected contracts, we agreed the amounts excluded from the transaction price against the expected amounts required to be remitted to the government based on existing tax rules and regulations (e.g., documentary stamp taxes, transfer taxes and real property taxes).





- 3 -

For the application of the output method, in determining real estate revenue, we obtained an understanding of the Group's processes for determining the POC. We obtained the certified POC reports prepared by the project engineers and assessed their competence and objectivity by reference to their qualifications, experience and reporting responsibilities. For selected projects, we conducted ocular inspections, made relevant inquiries and obtained the supporting details of POC reports showing the completion of the major activities of the project construction.

For the cost of real estate sold, we obtained an understanding of the Group's cost accumulation process and performed tests of the relevant controls. For selected projects, we traced costs accumulated, including those incurred but not yet billed costs, to supporting documents such as progress billings and progress payment certificates.

For the recognition of cost to obtain a contract, we obtained an understanding of the sales commission process. For selected contracts, we agreed the basis for calculating the sales commission capitalized and portion recognized in profit or loss, particularly (a) the percentage of commission due against contracts with sales agents, (b) the total commissionable amount (e.g., net contract price) against the related contract to sell, and, (c) the POC against the POC used in recognizing the related revenue from real estate sales.

# **Other Information**

Management is responsible for the other information. The other information comprises the information included in the Securities and Exchange Commission (SEC) Form 20-IS (Definitive Information Statement), SEC Form 17-A and Annual Report for the year ended December 31, 2019, but does not include the consolidated financial statements and our auditor's report thereon. The SEC Form 20-IS (Definitive Information Statement), SEC Form 17-A and Annual Report for the year ended December 31, 2019 are expected to be made available to us after the date of this auditor's report.

Our opinion on the consolidated financial statements does not cover the other information and we will not express any form of assurance conclusion thereon.

In connection with our audits of the consolidated financial statements, our responsibility is to read the other information identified above when it becomes available and, in doing so, consider whether the other information is materially inconsistent with the consolidated financial statements or our knowledge obtained in the audits, or otherwise appears to be materially misstated.

# Responsibilities of Management and Those Charged with Governance for the Consolidated Financial Statements

Management is responsible for the preparation and fair presentation of the consolidated financial statements in accordance with PFRSs, and for such internal control as management determines is necessary to enable the preparation of consolidated financial statements that are free from material misstatement, whether due to fraud or error.

In preparing the consolidated financial statements, management is responsible for assessing the Group's ability to continue as a going concern, disclosing, as applicable, matters related to going concern and using the going concern basis of accounting unless management either intends to liquidate the Group or to cease operations, or has no realistic alternative but to do so.

Those charged with governance are responsible for overseeing the Group's financial reporting process.





# Auditor's Responsibilities for the Audit of the Consolidated Financial Statements

Our objectives are to obtain reasonable assurance about whether the consolidated financial statements as a whole are free from material misstatement, whether due to fraud or error, and to issue an auditor's report that includes our opinion. Reasonable assurance is a high level of assurance, but is not a guarantee that an audit conducted in accordance with PSAs will always detect a material misstatement when it exists. Misstatements can arise from fraud or error and are considered material if, individually or in the aggregate, they could reasonably be expected to influence the economic decisions of users taken on the basis of these consolidated financial statements.

As part of an audit in accordance with PSAs, we exercise professional judgment and maintain professional skepticism throughout the audit. We also:

- Identify and assess the risks of material misstatement of the consolidated financial statements, whether due to fraud or error, design and perform audit procedures responsive to those risks, and obtain audit evidence that is sufficient and appropriate to provide a basis for our opinion. The risk of not detecting a material misstatement resulting from fraud is higher than for one resulting from error, as fraud may involve collusion, forgery, intentional omissions, misrepresentations, or the override of internal control.
- Obtain an understanding of internal control relevant to the audit in order to design audit procedures that are appropriate in the circumstances, but not for the purpose of expressing an opinion on the effectiveness of the Group's internal control.
- Evaluate the appropriateness of accounting policies used and the reasonableness of accounting estimates and related disclosures made by management.
- Conclude on the appropriateness of management's use of the going concern basis of accounting and, based on the audit evidence obtained, whether a material uncertainty exists related to events or conditions that may cast significant doubt on the Group's ability to continue as a going concern.

If we conclude that a material uncertainty exists, we are required to draw attention in our auditor's report to the related disclosures in the consolidated financial statements or, if such disclosures are inadequate, to modify our opinion. Our conclusions are based on the audit evidence obtained up to the date of our auditor's report. However, future events or conditions may cause the Group to cease to continue as a going concern.

- Evaluate the overall presentation, structure and content of the consolidated financial statements, including the disclosures, and whether the consolidated financial statements represent the underlying transactions and events in a manner that achieves fair presentation.
- Obtain sufficient appropriate audit evidence regarding the financial information of the entities or business activities within the Group to express an opinion on the consolidated financial statements. We are responsible for the direction, supervision and performance of the audit. We remain solely responsible for our audit opinion.

We communicate with those charged with governance regarding, among other matters, the planned scope and timing of the audit and significant audit findings, including any significant deficiencies in internal control that we identify during our audit.





- 5 -

We also provide those charged with governance with a statement that we have complied with relevant ethical requirements regarding independence, and to communicate with them all relationships and other matters that may reasonably be thought to bear on our independence, and where applicable, related safeguards.

From the matters communicated with those charged with governance, we determine those matters that were of most significance in the audit of the consolidated financial statements of the current period and are therefore the key audit matters. We describe these matters in our auditor's report unless law or regulation precludes public disclosure about the matter or when, in extremely rare circumstances, we determine that a matter should not be communicated in our report because the adverse consequences of doing so would reasonably be expected to outweigh the public interest benefits of such communication.

The engagement partner on the audit resulting in this independent auditor's report is Gaile A. Macapinlac.

SYCIP GORRES VELAYO & CO.

Alacapinhac Gaile A. Macapinlac

Galle A. Macapiniac
Partner
CPA Certificate No. 98838
SEC Accreditation No. 1621-AR-1 (Group A), November 11, 2019, valid until November 10, 2022
Tax Identification No. 205-947-572
BIR Accreditation No. 08-001998-126-2019, November 27, 2019, valid until November 26, 2022
PTR No. 8125254, January 7, 2020, Makati City

June 25, 2020



# **ROCKWELL LAND CORPORATION AND SUBSIDIARIES CONSOLIDATED STATEMENTS OF FINANCIAL POSITION** (Amounts in Thousands)

	Dec	ember 31
		2018
		(As restated -
	2019	Note 3)
ASSETS		
Current Assets		
Cash and cash equivalents (Notes 7, 30 and 31)	₽5,705,862	₽2,055,480
Trade and other receivables (Notes 8, 16, 21, 30 and 31)	4,822,557	4,262,292
Contract assets (Notes 8, 21 and 30)	6,873,196	11,034,645
Real estate inventories (Notes 3, 9 and 29)	12,017,060	10,486,706
Advances to contractors (Note 9)	1,565,150	1,740,863
Other current assets (Notes 3, 10, 17, 30 and 31)	2,118,503	1,288,983
Total Current Assets	33,102,328	30,868,969
Noncurrent Assets		
Investment properties (Notes 3, 11 and 16)	14,412,263	12,517,057
Property and equipment (Notes 12 and 16)	5,618,342	3,899,687
Investment in joint venture and associate (Note 13)	2,943,581	3,357,375
Contract assets - net of current portion (Notes 8, 21 and 30)	6,278,211	5,158,949
Investment in equity instruments at FVOCI (Notes 14, 30 and 31)	41,519	23,308
Deferred tax assets - net (Notes 3 and 26)	45,862	272,736
Other noncurrent assets (Notes 3, 11, 12, 17, 28, 30 and 31)	1,062,750	573,739
Total Noncurrent Assets	30,402,528	25,802,851
	₽63,504,856	₽56,671,820
LIABILITIES AND EQUITY		
Current Liabilities		
Trade and other payables (Notes 3, 9, 15, 18, 21, 25, 30 and 31)	₽7,488,329	₽9,064,040
Current portion of interest-bearing loans and borrowings	17,100,025	19,001,010
(Notes 6, 8, 11, 12, 16, 30 and 31)	5,238,844	5,173,729
Installment payable (Note 17)	599,975	
Income tax payable	73,111	_
Total Current Liabilities	13,400,259	14,237,769
Noncurrent Liabilities		
Interest-bearing loans and borrowings - net of current portion	20 406 001	10 052 097
(Notes 8, 11, 12, 16, 30 and 31)	20,496,901 1 735 851	19,053,087 1,484,498
Deferred tax liabilities - net (Notes 3 and 26)	1,735,851	
Installment payable (Note 17) Lease liabilities - net of current portion (Notes 3, 15, 29, 30 and 31)	605,952	571,748
Pension liability - net (Note 25)	005,952 211,465	97,000
Deposits and other liabilities (Notes 3, 9, 15, 18, 25, 30 and 31)	211,405 2,705,634	2,155,622
Total Noncurrent Liabilities	25,755,803	23,361,955
Total Liabilities	39,156,062	37,599,724

(Forward)



	Dec	ember 31
		2018
		(As restated -
	2019	Note 3)
Equity Attributable to Equity Holders of the Parent Company		
Capital stock (Notes 19 and 20)	₽6,270,882	₽6,270,882
Additional paid-in capital	28,350	28,350
Other comprehensive income (Note 14)	16,719	11,618
Other equity adjustments (Note 20)	540,323	291,162
Share-based payments (Note 19)	69,700	69,700
Retained earnings (Notes 3 and 20):	,	
Appropriated	7,000,000	7,000,000
Unappropriated	7,393,978	5,018,298
	21,319,952	18,690,010
Less cost of treasury shares (Notes 1 and 20)	185,334	185,334
Total Equity Attributable to Equity Holders of the Parent Company	21,134,618	18,504,676
Non-controlling interests (Note 6)	3,214,176	567,420
Total Equity	24,348,794	19,072,096
* *	, ,	
	₽63,504,856	₽56,671,820

See accompanying Notes to Consolidated Financial Statements.



# **ROCKWELL LAND CORPORATION AND SUBSIDIARIES CONSOLIDATED STATEMENTS OF COMPREHENSIVE INCOME** (Amounts in Thousands, Except Earnings Per Share Value)

	Y	Years Ended December 31					
		2018	2017				
		(As restated -	(As restated -				
	2019	Note 3)	Note 3				
REVENUE							
Revenue from sale of real estate (Note 21)	₽10,825,267	₽11,360,387	₽10,777,599				
Lease income (Note 11)	1,845,204	1,499,103	1,006,952				
Interest income (Notes 7, 8 and 22)	1,720,776	1,781,008	1,479,907				
Cinema revenue (Note 21)	278,410	277,697	211,316				
Room revenue (Notes 12 and 21)	221,326	220,194	285,730				
Others (Notes 13 and 21)	<u>818,483</u> 15,709,466	<u>545,906</u> 15,684,295	<u>541,889</u> 14,303,393				
EXPENSES		,	,e . e ,e ,e ,e				
Cost of real estate (Notes 3, 9, 11 and 23)	7,722,698	8,143,738	8,156,696				
General and administrative expenses (Notes 3, 11, 12, 13, 23, 24 and 25)	2,112,637	2,155,287	1,809,269				
Selling expenses (Notes 23 and 24)	1,063,192	964,918	877,702				
	10,898,527	11,263,943	10,843,667				
INCOME BEFORE OTHER INCOME (EXPENSES)							
AND INCOME TAX	4,810,939	4,420,352	3,459,726				
OTHER INCOME (EXPENSES)							
Interest expense (Notes 3, 16, 23 and 29)	(1,357,301)	(1,161,879)	(718,013)				
Share in net income of joint venture and associate (Note 13)	322,737	270,595	264,763				
Gain on bargain purchase (Note 6)	191,069	-	-				
Gain on remeasurement of previously held interest (Note 6)	58,509	-	-				
Foreign exchange gain (loss) - net	(162)	3,273	(1,378)				
	(785,148)	(888,011)	(454,628)				
INCOME BEFORE INCOME TAX	4,025,791	3,532,341	3,005,098				
PROVISION FOR INCOME TAX (Note 26)	1,018,942	965,720	834,541				
NET INCOME	3,006,849	2,566,621	2,170,557				
OTHER COMPREHENSIVE INCOME (LOSS)							
Other comprehensive income (loss) not to be reclassified							
to profit or loss in subsequent periods:							
Net gain on equity instruments designated at FVOCI (Note 14)	6,211	3,650	_				
Remeasurement gain (loss) on employee benefits (Note 25)	(147,877)	(5,204)	42,515				
Income tax effect	40,680	1,013	(12,755)				
Other comprehensive income to be reclassified to profit or loss							
in subsequent periods:			2.950				
Unrealized gain on AFS investments Income tax effect	-	_	2,850 (427)				
	(100,986)	(541)	32,183				
TOTAL COMPREHENSIVE INCOME	₽2,905,863	₽2,566,080	₽2,202,740				
	12,703,000	12,500,000	12,202,710				
Net Income Attributable To Equity holders of the Parent Company	₽2,956,553	₽2,571,417	₽2,191,631				
Non-controlling interests	50,296	(4,796)	(21,074)				
Ton-contioning increases	₽3,006,849	₽2,566,621	₽2,170,557				
	, ,	, ,	, ,				
<b>Total Comprehensive Income Attributable To</b> Equity holders of the Parent Company	₽2,855,900	₽2,570,876	₽2,223,814				
Non-controlling interests	#2,855,900 49,963	(4,796)	(21,074)				
	₽2,905,863	₽2,566,080	₽2,202,740				
Farmings Day Chang Attributable to Faulty Haldans							
Earnings Per Share Attributable to Equity Holders of the Parent Company (Note 32)							
Basic	₽0.4831	₽0.4201	₽0.3580				

See accompanying Notes to Consolidated Financial Statements.



# **ROCKWELL LAND CORPORATION AND SUBSIDIARIES CONSOLIDATED STATEMENTS OF CHANGES IN EQUITY** FOR THE YEARS ENDED DECEMBER 31, 2019, 2018 AND 2017 (Amounts in Thousands)

<u> </u>			Equi	ty Attributable to	Equity Holders	of the Parent Com	pany				
	Capital Stock (Notes 19 and 20)	Additional Paid-in Capital	Other Comprehensive Income (Note 14)	Other Equity Adjustments (Note 20)	Share-based Payments (Note 19)	Retained Earning	gs (Notes 3 and 20) Unappropriated	Treasury Shares (Notes 1 and 20)	N Total	on-controlling Interests (Note 6)	Total Equity
Balance at December 31, 2018,	und 20)	i ulu ili cupitui	(1000-11)	(1000 20)	(11000 17)		Chappiopinica	(110100 1 and 20)	Totul	(11010-0)	Total Equity
as previously reported	₽6,270,882	₽28,350	₽11,618	₽291,162	₽69,700	₽7,000,000	₽5,234,655	(₽185,334)	₽18,721,033	₽567,420	₽19,288,453
Effect of adoption of new accounting standards (Note 3)	_	_	_	_	_	_	(186,530)		(186,530)	_	(186,530)
Balance at December 31, 2018, as restated	₽6,270,882	₽28,350	₽11,618	₽291,162	₽69,700	₽7,000,000	₽5,048,125	(₽185,334)	₽18,534,503	₽567,420	₽19,101,923
Net income	-	-	-	-	-	-	2,956,553	-	2,956,553	50,296	3,006,849
Other comprehensive loss (Notes 14 and 25)	_	_	5,101	_	_	-	(105,754)		(100,653)	(333)	(100,986)
Total comprehensive income	-	-	5,101	_	-	-	2,850,799	_	2,855,900	49,963	2,905,863
Cash dividends (Note 20)	-	_	_	_	-	-	(504,946)		(504,946)	_	(504,946)
Acquisition of non-controlling interests (Note 6) Non-controlling interests arising from	-	-	-	249,161	-	-	-	-	249,161	(249,161)	-
acquisition of a subsidiary (Note 6)	-	-	-	_	-	-	-	_	_	2,845,954	2,845,954
Balance at December 31, 2019	₽6,270,882	₽28,350	₽16,719	₽540,323	₽69,700	₽7,000,000	₽7,393,978	(₽185,334)	₽21,134,618	₽3,214,176	₽24,348,794
Balance at December 31, 2017, as previously reported Effect of adoption of new accounting standard (Note 3)	₽6,270,882	₽28,350	₽8,516	₽291,162	₽69,700	₽5,000,000	₽5,110,876 (240,927)	(	₽16,594,152 (240,927)	₽572,216	₽17,166,368 (240,927)
Balance at December 31, 2017, as restated	₽6,270,882	₽28,350	₽8,516	₽291,162	₽69,700	₽5,000,000	₽4,869,949	(,	₽16,353,225	₽572,216	₽16,925,441
Net income Other comprehensive loss	-	-	-	-	-	-	2,571,417		2,571,417	(4,796)	2,566,621
(Notes 14 and 25)			3,102	_	_	-	(3,643)		(541)	-	(541)
Total comprehensive income	-	-	3,102	-	-	-	2,567,774		2,570,876	(4,796)	2,566,080
Appropriation, net of reversal (Note 20) Cash dividends (Note 20)	-	-	-	-		2,000,000	(419,425)		(419,425)	-	(419,425)
Balance at December 31, 2018	₽6,270,882	₽28,350	₽11,618	₽291,162	₽69,700	₽7,000,000	₽5,018,298	(₱185,334)	₽18,504,676	₽567,420	₽19,072,096



	Capital Stock (Notes 19		Other Comprehensive I Income	Other Equity Adjustments	Share-based Payments	Retained Earnings (Notes 3 and 20)		Treasury Shares	Non-controlling Interests		
	and 20)	Paid-in Capital	(Note 14)	(Note 20)	(Note 19)	Appropriated	Unappropriated	(Notes 1 and 20)	Total	(Note 6)	Total Equity
Balance at December 31, 2016, as previously reported Effect of adoption of new accounting	₽6,270,882	₽28,350	₽6,093	₽291,162	₽69,700	₽3,000,000	₽5,884,246	(₱185,334)	₽15,365,099	₽313,290	₽19,101,923
standard (Note 3)	-	-	-	-	_	_	(290,158)	-	(290,158)	-	(290,158)
X	₽6,270,882	₽28,350	₽6,093	₽291,162	₽69,700	₽3,000,000	₽5,594,088	(₱185,334)	₽15,074,941	₽313,290	₽18,811,765
Net income	-	-	-	-	-	-	2,191,631	-	2,191,631	(21,074)	2,170,557
Other comprehensive income	-	-	2,423	-	-	-	29,760	-	32,183	_	32,183
Total comprehensive income	-	-	2,423	-	-	-	2,221,391	-	2,223,814	(21,074)	2,202,740
Appropriation (Note 20)	-	-	-	-	-	2,000,000	(2,000,000)	-	-	_	-
Cash dividends (Note 20)	-	-	-	-	-	-	(364,985)	-	(364,985)	-	(364,985)
Non-controlling interests arising from incorporation of a subsidiary	_	_	_	_	-	_	_	_	_	280,000	280,000
Balance at December 31, 2017	₽6,270,882	₽28,350	₽8,516	₽291,162	₽69,700	₽5,000,000	₽5,450,494	(₽185,334)	₽16,933,770	₽572,216	₽20,649,520

See accompanying Notes to Consolidated Financial Statements.

- 2 -

Equity Attributable to Equity Holders of the Parent Company



# **ROCKWELL LAND CORPORATION AND SUBSIDIARIES**

## **CONSOLIDATED STATEMENTS OF CASH FLOWS** (Amounts in Thousands)

	Years Ended December 31		
	2019	2018 (As restated - Note 3)	2017 (As restated - Note 3)
CASH FLOWS FROM OPERATING ACTIVITIES	2017	- 1000 5)	- Note 5)
Income before income tax	₽4,025,791	₽3,532,341	₽3,005,098
Adjustments for:	14,023,771	15,552,541	1 5,005,070
Interest income (Notes 7, 8 and 22)	(1,720,776)	(1,781,008)	(1,479,907)
Interest expense (Notes 3, 16, 23 and 29)	1,357,301	1,161,879	718,013
Depreciation and amortization (Notes 11, 12 and 23)	902,091	658,585	491,711
Share in net income of joint venture (Note 14)	(322,737)	(270,595)	(264,763)
Gain on bargain purchase (Note 6)	(191,069)	_	-
Gain on remeasurement of previously held interest (Note 6)	(58,509)	_	_
Pension expense, net of contributions (Note 25)	(33,412)	(10,838)	(31,320)
Unrealized foreign exchange loss (gain) - net	162	(3,273)	1,378
Operating income before working capital changes	3,958,842	3,287,091	2,440,210
Decrease (increase) in:			
Trade and other receivables	1,505,950	11,600,909	(3,398,673)
Contract assets	3,042,187	(16,193,594)	-
Real estate inventories	638,493	(736,993)	179,833
Advances to contractors	175,713	555,996	340,821
Other current assets	(716,527)	29,883	485,613
Increase (decrease) in trade and other payables	(1,727,315)	936,493	2,055,471
Net cash generated from (used for) operations	6,877,343	(520,215)	2,103,275
Income taxes paid	(571,287)	(715,213)	(638,511)
Interest paid	(1,448,315)	(1,159,738)	(767,974)
Net cash provided by (used in) operating activities	4,857,741	(2,395,166)	696,790
CASH FLOWS FROM INVESTING ACTIVITIES Acquisitions of: Investment properties (Note 12)	(1,775,871)	(793,453)	(3,800,533)
Property and equipment (Note 13)	(1,257,713)	(1,342,164)	(733,323)
Investment in associate (Note 14)	-	(450,000)	-
Acquisition of a subsidiary, net of cash received (Note 6)	478,384		
Acquisition of a non-controlling interests (Note 6)	(208,000)		
Dividends received (Note 14)	271,661	244,336	262,896
Decrease (increase) in other noncurrent assets	(91,511)	(361,667)	1,055
Interest received	69,211	6,604	12,611
Proceeds from sale of property and equipment	-	-	5,199
Net cash used in investing activities	(2,513,839)	(2,696,344)	(4,252,095)
CASH FLOWS FROM FINANCING ACTIVITIES		<b>5 225</b> (00	< <b>25</b> 0.000
Proceeds from availments of loans and borrowings (Note 16) Payments of:	6,071,382	7,237,600	6,250,000
Interest-bearing loans and borrowings (Note 16)	(4,558,725)	(2,918,976)	(1,968,527)
Debt issue cost (Note 16)	(40,546)	(38,516)	(35,000)
Dividends (Note 20)	(499,367)	(415,100)	(362,355)
Lease liabilities (Notes 15 and 29)	(33,520)		
Increase in deposits and other liabilities	533,894	715,767	514,647
Advances to non-controlling interest (Note 28)	(400,000)		
Subsidiary's issuance of shares to non-controlling interest	233,524	_	280,000
Net cash provided by financing activities	1,306,642	4,580,775	4,678,765
EFFECT OF EXCHANGE RATE CHANGES ON CASH AND CASH EQUIVALENTS	(162)	3,273	(1,378)
<b>`</b> `	(102)	3,213	(1,570)
NET INCREASE (DECREASE) IN CASH AND CASH EQUIVALENTS	3,650,382	(507,462)	1,122,082
CASH AND CASH EQUIVALENTS AT BEGINNING OF YEAR	2,055,480	2,562,942	1,440,860
CASH AND CASH EQUIVALENTS AT END OF YEAR (Note 7)	₽5,705,862	₽2,055,480	₽2,562,942

See accompanying Notes to Consolidated Financial Statements.



# **ROCKWELL LAND CORPORATION AND SUBSIDIARIES**

NOTES TO CONSOLIDATED FINANCIAL STATEMENTS (Amounts in Thousands, Except Number of Shares, Earnings Per Share Value and Unless Otherwise Specified)

## 1. Corporate Information

Rockwell Land Corporation (Rockwell Land or the Parent Company) is incorporated in the Philippines and is engaged in real estate development and sale or lease of condominium and commercial units and lots. The Parent Company's corporate life is 50 years and can be extended for another 50 years on or within five years before the expiration of its term.

Rockwell Land became a public company in 2012 following the declaration of 51% ownership by Manila Electric Company (Meralco) as property dividend in favor of common stockholders, except for foreign common shareholders who were paid the cash equivalent of the property dividend (see Note 20).

As at December 31, 2019 and 2018, First Philippine Holdings Corporation (FPHC) owns 86.58% of Rockwell Land and the rest by the public. Lopez, Inc. is the ultimate parent company.

The Parent Company's principal office address is 2F 8 Rockwell, Hidalgo Drive, Rockwell Center, Makati City.

The accompanying consolidated financial statements were approved and authorized for issue by the Board of Directors (BOD) on June 25, 2020.

## 2. Basis of Preparation and Statement of Compliance

## **Basis of Preparation**

The accompanying consolidated financial statements have been prepared on a historical cost basis, except for investment in equity instruments at FVOCI that have been measured at fair value. The consolidated financial statements are presented in Philippine Peso, which is the Parent Company's functional and presentation currency and all values are rounded to the nearest thousands, except when otherwise indicated.

## Statement of Compliance

The consolidated financial statements have been prepared in accordance with Philippine Financial Reporting Standards (PFRS), which include the availment of the relief granted by the SEC under Memorandum Circular Nos. 14-2018 and 3-2019 as of 2018 for the following implementation issues of PFRS 15 affecting the real estate industry:

- a. Exclusion of land in the determination of percentage of completion (POC) discussed in PIC Q&A No. 2018-12-E
- b. Accounting for significant financing component discussed in PIC Q&A No. 2018-12-D
- Accounting to Common Usage Service Area (CUSA) Charges discussed in PIC Q&A No. 2018-12-H
- d. Adoption of PIC Q&A No. 2018-14: PFRS 15 Accounting for Cancellation of Real Estate Sales

PFRS also includes Philippine Accounting Standards (PAS), including Philippine Interpretations based on equivalent interpretations of International Financial Reporting Interpretations Committee (IFRIC) issued by the Financial Reporting Standards Council.



## Basis of Consolidation

The consolidated financial statements comprise the financial statements of Rockwell Land and its subsidiaries (collectively referred to as the "Group"). Control is achieved when the Parent Company is exposed, or has rights, to variable returns from its involvement with the investee and has the ability to affect those returns through its power over the investee. Specifically, the Parent Company controls an investee if, and only if, the Parent Company has:

- Power over the investee (i.e., existing rights that give it the current ability to direct the relevant activities of the investee);
- Exposure, or rights, to variable returns from its involvement with the investee; and
- The ability to use its power over the investee to affect its returns.

When the Parent Company has less than a majority of the voting or similar rights of an investee, the Parent Company considers all relevant facts and circumstances in assessing whether it has power over an investee, including:

- The contractual arrangement with the other vote holders of the investee;
- Rights arising from other contractual arrangements; and
- The Parent Company's voting rights and potential voting rights.

The Parent Company reassesses whether or not it controls an investee if facts and circumstances indicate that there are changes to one or more of the three elements of control. Consolidation of a subsidiary begins when the Parent Company obtains control over the subsidiary and ceases when the Parent Company loses control of the subsidiary. Assets, liabilities, income and expenses of a subsidiary acquired or disposed of during the year are included in the consolidated financial statements from the date the Parent Company gains control until the date the Parent Company ceases to control the subsidiary.

Profit or loss and each component of other comprehensive income (OCI) are attributed to the equity holders of the Parent Company and to the non-controlling interests, even if this results in the non-controlling interests having a deficit balance. When necessary, adjustments are made to the financial statements of subsidiaries to bring their accounting policies in line with the Parent Company's accounting policies. All intra-group assets and liabilities, equity, income and expenses and cash flows relating to transactions among members of the Group are eliminated in full on consolidation.

A change in the ownership interest of a subsidiary, without loss of control, is accounted for as an equity transaction. If the Parent Company loses control over a subsidiary, it derecognizes the related assets (including goodwill), liabilities, non-controlling interest and other components of equity while any resulting gain or loss is recognized in profit or loss. Any investment retained is recognized at fair value.

Non-controlling interests represent the portion of profit or loss and net assets in the subsidiaries not held by the Parent Company and are presented in the profit or loss and within equity in the consolidated statement of financial position, separately from equity attributable to equity holders of the Parent Company.



The consolidated financial statements comprise the financial statements of the Parent Company and the following subsidiaries:

		Percenta	age of Ownersh	ip
Subsidiaries	Nature of Business	2019	2018	2017
Rockwell Integrated Property Services, Inc.	Service provider	100.0	100.0	100.0
Rockwell Primaries Development Corporation	_			
(Rockwell Primaries)	Real estate development	100.0	100.0	100.0
Stonewell Property Development Corporation	Real estate development	100.0	100.0	100.0
Primaries Properties Sales Specialists Inc.	Marketing	100.0	100.0	100.0
Rockwell Hotels & Leisure Management Corp.	Hotel management	100.0	100.0	100.0
Rockwell Leisure Club, Inc. (Rockwell Club)	Leisure club	76.4	76.4	76.4
Retailscapes Inc. (Retailscapes)	Commercial development	100.0	100.0	100.0
Rockwell Primaries South Development				
Corporation (Rockwell Primaries South) (throu	ıgh			
Rockwell Primaries)	Real estate development	100.0	60.0	60.0
Rockwell MFA Corp. (Rock MFA)	Real estate development	80.0	80.0	80.0
Rockwell Carmelray Development Corporation				
(RCDC, formerly Carmelray Property				
Holdings, Inc.)*	Real estate development	52.3	14.7	—
*Incorporated in July 2018; Became a subsidiary in Decemb	per 2019			

All subsidiaries are incorporated in the Philippines.

The financial statements of the subsidiaries are prepared for the same reporting year as the Parent Company using consistent accounting policies.

## 3. Changes in Accounting Policies and Disclosures

#### **Changes in Accounting Policies**

The accounting policies adopted are consistent with those of the previous financial year, except for the adoption of the following new accounting pronouncements starting January 1, 2019. Adoption of these pronouncements did not have any significant impact on the Group's consolidated financial position or performance unless otherwise indicated.

• Adoption of IFRIC Agenda Decision on Over Time Transfer of Constructed Goods (IAS 23, *Borrowing Cost*) for the Real Estate Industry

In March 2019, IFRIC published an Agenda Decision on whether borrowing costs can be capitalized on real estate inventories that are under construction and for which the related revenue is/will be recognized over time under par. 35(c) of PFRS 15. IFRIC concluded that borrowing costs cannot be capitalized for such real estate inventories as they do not meet the definition of a qualifying asset under IAS 23 considering that these inventories are ready for their intended sale in their current condition.

The IFRIC agenda decision would change the Group's current practice of capitalizing borrowing costs on real estate projects with pre-selling activities.

On February 11, 2020, the Philippine SEC issued Memorandum Circular No. 4, Series of 2020, providing relief to the Real Estate Industry by deferring the implementation of the above IFRIC Agenda Decision until December 31, 2020. Effective January 1, 2021, the Real Estate Industry will adopt the IFRIC agenda decision and any subsequent amendments thereto retrospectively or as the SEC will later prescribe. A real estate company may opt not to avail of the deferral and instead comply in full with the requirements of the IFRIC agenda decision.



For real estate companies that avail of the deferral, the SEC requires disclosure in the Notes to the Financial Statements of the accounting policies applied, a discussion of the deferral of the subject implementation issues, and a qualitative discussion of the impact in the financial statements had the IFRIC agenda decision been adopted.

The Group did not avail of the relief provided by the SEC and instead adopted the IFRIC agenda decision retrospectively effective January 1, 2019. Accordingly, prior year consolidated financial statements have been restated to recognize as "Interest expense" and "Interest income" previously capitalized interest (net of interest income) as part of "Real estate inventories" account in 2018 and 2017. A third consolidated statement of financial position as at January 1, 2018 is not presented as the restatement affects limited accounts only as described below.

The effect of implementing the requirements of the IFRIC Agenda Decision as at December 31, 2018 and 2017 (January 1, 2018) and for the years ended December 31, 2018 and 2017 follows:

#### Consolidated Statements of Financial Position

	As previously		
	reported,	Adjustment	As restated,
	December 31, 2018	Increase (Decrease)	January 1, 2019
Real estate inventories	₽10,795,787	(₽309,081)	₽10,486,706
Deferred tax liabilities - net	1,577,222	(92,724)	1,484,498
Unappropriated retained			
earnings	5,234,655	(216,357)	5,018,298*
*before impact of adoption of PFRS 1	6, Leases		
	As previously		
	reported,	Adjustment	As restated,
	December 31, 2017	Increase (Decrease)	January 1, 2018
Real estate inventories	₽9,884,565	(₽344,181)	₽9,540,384
Deferred tax liabilities - net	1,066,216	(103,254)	962,962
Unappropriated retained			
earnings	5,110,876	(240,927)	4,869,949
	As previously		
	reported,	Adjustment	As restated,
	December 31, 2016	Increase (Decrease)	January 1, 2017
Unappropriated retained			
earnings	5,884,246	(290,158)	5,594,088

Consolidated Statements of Comprehensive Income

	As previously		As restated,
	reported,	Adjustment	December 31,
	December 31, 2018	Increase (Decrease)	2018
Cost of real estate	₽9,031,544	(₱887,806)	₽8,143,738
Interest expense	309,173	852,706	1,161,879
Provision for income tax	955,190	10,530	965,720



	As previously		As restated,
	reported,	Adjustment	December 31,
	December 31, 2017	Increase (Decrease)	2017
Cost of real estate	₽8,739,992	(₱583,296)	₽8,156,696
Interest expense	250,983	467,030	718,013
Provision for income tax	799,661	34,880	834,541

• PFRS 16, Leases

PFRS 16 supersedes PAS 17, *Leases*, Philippine Interpretation IFRIC 4, *Determining whether an Arrangement contains a Lease*, Philippine Interpretation SIC-15, *Operating Leases-Incentives* and Philippine Interpretation SIC-27, *Evaluating the Substance of Transactions Involving the Legal Form of a Lease*. The standard sets out the principles for the recognition, measurement, presentation and disclosure of leases and requires lessees to recognize most leases on the balance sheet.

Lessor accounting under PFRS 16 is substantially unchanged from today's accounting under PAS 17. Lessors will continue to classify all leases using the same classification principle as in PAS 17 and distinguish between two types of leases: operating and finance leases. Therefore, PFRS 16 did not have an impact for leases where the Group is the lessor.

The Group adopted PFRS 16 using the modified retrospective approach upon adoption of PFRS 16 in 2019 and elects to apply the standard to contracts that were previously identified as leases applying PAS 17 and Philippine Interpretation IFRIC-4. The Group will therefore not apply the standard to contracts that were not previously identified as containing a lease applying PAS 17 and Philippine Interpretation IFRIC-4.

The effect of adoption of PFRS 16 as at January 1, 2019 is as follows:

	Increase (Decrease)
Assets:	
Investment properties	₽524,486
Other current assets	(13,279)
Other noncurrent assets	(2,500)
Deferred tax assets - net	1,710
Liabilities:	
Lease liabilities	627,520
Deferred tax liabilities - net	(28,117)
Trade and other payables	(116,313)
Total adjustment on equity	
Retained earnings	29,827

Based on the above, as at January 1, 2019:

- Investment properties were recognized amounting to ₱524.5 million, representing the amount of right-of-use assets set up on transition date.
- Lease liabilities of P627.5 million were recognized.
- Prepaid costs (included under the "Other current assets" account in the consolidated statement of financial position) of ₱13.3 million and trade and other payables of ₱116.3 million related to previous operating leases arising from straight lining under PAS 17 were derecognized.
- Deferred tax liabilities decreased by ₱29.8 million because of the deferred tax impact of the changes in assets and liabilities.



• The net effect of these adjustments had been adjusted to retained earnings amounting to ₽29.8 million.

The Group has lease contracts for land and machinery and equipment. Before the adoption of PFRS 16, the Group classified each of its leases (as lessee) at the inception date as either a finance lease or an operating lease. Refer to Note 4 for the accounting policy prior to January 1, 2019.

Upon adoption of PFRS 16, the Group applied a single recognition and measurement approach for all leases, except for short-term leases and leases of low-value assets. Refer to Note 4 for the accounting policy beginning January 1, 2019. The standard provides specific transition requirements and practical expedients, which have been applied by the Group.

#### Leases previously accounted for as operating leases

The Group recognized right-of-use assets and lease liabilities for those leases previously classified as operating leases, except for short-term leases and leases of low-value assets. The right-of-use assets for all leases were recognized based on the amount equal to the lease liabilities, adjusted for any related prepaid and accrued lease payments previously recognized. Lease liabilities were recognized based on the present value of the remaining lease payments, discounted using the incremental borrowing rate at the date of initial application.

The Group also applied the available practical expedients wherein it applied the short-term leases exemptions to leases with lease term that ends within 12 months of the date of initial application.

The lease liabilities at as January 1, 2019 reconciled to the operating lease commitments as of December 31, 2018 follows:

Operating lease commitments as at December 31, 2018	₽2,218,904
Weighted average incremental borrowing rate at January 1, 2019	7.57%
Discounted operating lease commitments at January 1, 2019	₽627,520
Lease liabilities recognized at January 1, 2019	₽627,520

Due to the adoption of PFRS 16, the Group's operating profit in 2019 will improve while its interest expense will increase. This is due to the change in the accounting for rent expense related to leases that were classified as operating leases under PAS 17.

• Philippine Interpretation IFRIC-23, Uncertainty over Income Tax Treatments

The interpretation addresses the accounting for income taxes when tax treatments involve uncertainty that affects the application of PAS 12, *Income Taxes*, and does not apply to taxes or levies outside the scope of PAS 12, nor does it specifically include requirements relating to interest and penalties associated with uncertain tax treatments.

The interpretation specifically addresses the following:

- Whether an entity considers uncertain tax treatments separately
- The assumptions an entity makes about the examination of tax treatments by taxation authorities
- How an entity determines taxable profit (tax loss), tax bases, unused tax losses, unused tax credits and tax rates
- How an entity considers changes in facts and circumstances

An entity must determine whether to consider each uncertain tax treatment separately or together with one or more other uncertain tax treatments. The approach that better predicts the resolution of the uncertainty should be followed.

The Group determined, based on its tax compliance review and assessment, and in consultation with its tax counsel, that it is probable that its tax treatments will be accepted by the taxation authorities. Accordingly, the interpretation did not have an impact on the consolidated financial statements of the Group.

• Amendments to PFRS 9, Prepayment Features with Negative Compensation

Under PFRS 9, a debt instrument can be measured at amortized cost or at fair value through other comprehensive income, provided that the contractual cash flows are 'solely payments of principal and interest on the principal amount outstanding' (the SPPI criterion) and the instrument is held within the appropriate business model for that classification. The amendments to PFRS 9 clarify that a financial asset passes the SPPI criterion regardless of the event or circumstance that causes the early termination of the contract and irrespective of which party pays or receives reasonable compensation for the early termination of the contract.

These amendments had no impact on the consolidated financial statements of the Group.

• Amendments to PAS 19, Employee Benefits, Plan Amendment, Curtailment or Settlement

The amendments to PAS 19 address the accounting when a plan amendment, curtailment or settlement occurs during a reporting period. The amendments specify that when a plan amendment, curtailment or settlement occurs during the annual reporting period, an entity is required to:

- Determine current service cost for the remainder of the period after the plan amendment, curtailment or settlement, using the actuarial assumptions used to remeasure the net defined benefit liability (asset) reflecting the benefits offered under the plan and the plan assets after that event
- Determine net interest for the remainder of the period after the plan amendment, curtailment or settlement using: the net defined benefit liability (asset) reflecting the benefits offered under the plan and the plan assets after that event; and the discount rate used to remeasure that net defined benefit liability (asset).

The amendments also clarify that an entity first determines any past service cost, or a gain or loss on settlement, without considering the effect of the asset ceiling. This amount is recognized in profit or loss. An entity then determines the effect of the asset ceiling after the plan amendment, curtailment or settlement. Any change in that effect, excluding amounts included in the net interest, is recognized in other comprehensive income.

The amendments had no impact on the consolidated financial statements of the Group as it did not have any plan amendments, curtailments, or settlements during the period.

• Amendments to PAS 28, Long-term Interests in Associates and Joint Ventures

The amendments clarify that an entity applies PFRS 9 to long-term interests in an associate or joint venture to which the equity method is not applied but that, in substance, form part of the net investment in the associate or joint venture (long-term interests). This clarification is relevant



because it implies that the expected credit loss model in PFRS 9 applies to such long-term interests.

The amendments also clarified that, in applying PFRS 9, an entity does not take account of any losses of the associate or joint venture, or any impairment losses on the net investment, recognized as adjustments to the net investment in the associate or joint venture that arise from applying PAS 28, *Investments in Associates and Joint Ventures*.

These amendments had no impact on the consolidated financial statements as the Group does not have long-term interests in its associate and joint venture.

- Annual Improvements to PFRSs 2015-2017 Cycle
  - Amendments to PFRS 3, Business Combinations, and PFRS 11, Joint Arrangements, Previously Held Interest in a Joint Operation

The amendments clarify that, when an entity obtains control of a business that is a joint operation, it applies the requirements for a business combination achieved in stages, including remeasuring previously held interests in the assets and liabilities of the joint operation at fair value. In doing so, the acquirer remeasures its entire previously held interest in the joint operation.

A party that participates in, but does not have joint control of, a joint operation might obtain joint control of the joint operation in which the activity of the joint operation constitutes a business as defined in PFRS 3. The amendments clarify that the previously held interests in that joint operation are not remeasured.

An entity applies those amendments to business combinations for which the acquisition date is on or after the beginning of the first annual reporting period beginning on or after January 1, 2019 and to transactions in which it obtains joint control on or after the beginning of the first annual reporting period beginning on or after January 1, 2019, with early application permitted. These amendments had no impact on the consolidated financial statements of the Group as there is no transaction where joint control is obtained.

• Amendments to PAS 12, Income Tax Consequences of Payments on Financial Instruments Classified as Equity

The amendments clarify that the income tax consequences of dividends are linked more directly to past transactions or events that generated distributable profits than to distributions to owners. Therefore, an entity recognizes the income tax consequences of dividends in profit or loss, other comprehensive income or equity according to where the entity originally recognized those past transactions or events.

An entity applies those amendments for annual reporting periods beginning on or after January 1, 2019, with early application is permitted. These amendments had no impact on the consolidated financial statements of the Group because dividends declared by the Group do not give rise to tax obligations under the current tax laws.



• Amendments to PAS 23, Borrowing Costs, Borrowing Costs Eligible for Capitalization

The amendments clarify that an entity treats as part of general borrowings any borrowing originally made to develop a qualifying asset when substantially all of the activities necessary to prepare that asset for its intended use or sale are complete.

An entity applies those amendments to borrowing costs incurred on or after the beginning of the annual reporting period in which the entity first applies those amendments. An entity applies those amendments for annual reporting periods beginning on or after January 1, 2019, with early application permitted.

Since the Group's current practice is in line with these amendments, they had no impact on the consolidated financial statements of the Group.

#### Standards Issued but not yet Effective

Pronouncements issued but not yet effective are listed below. Unless otherwise indicated, the Group does not expect that the future adoption of the said pronouncements will have a significant impact on the consolidated financial statements. The Group intends to adopt the following pronouncements when they become effective.

Effective beginning on or after January 1, 2020

• Amendments to PFRS 3, Definition of a Business

The amendments to PFRS 3 clarify the minimum requirements to be a business, remove the assessment of a market participant's ability to replace missing elements, and narrow the definition of outputs. The amendments also add guidance to assess whether an acquired process is substantive and add illustrative examples. An optional fair value concentration test is introduced which permits a simplified assessment of whether an acquired set of activities and assets is not a business.

An entity applies those amendments prospectively for annual reporting periods beginning on or after January 1, 2020, with earlier application permitted.

These amendments will apply on future business combinations of the Group.

• Amendments to PAS 1, Presentation of Financial Statements, and PAS 8, Accounting Policies, Changes in Accounting Estimates and Errors, Definition of Material

The amendments refine the definition of material in PAS 1 and align the definitions used across PFRSs and other pronouncements. They are intended to improve the understanding of the existing requirements rather than to significantly impact an entity's materiality judgements.

An entity applies those amendments prospectively for annual reporting periods beginning on or after January 1, 2020, with earlier application permitted.

#### Effective beginning on or after January 1, 2021

• PFRS 17, Insurance Contracts

PFRS 17 is a comprehensive new accounting standard for insurance contracts covering recognition and measurement, presentation and disclosure. Once effective, PFRS 17 will replace PFRS 4, *Insurance Contracts*. This new standard on insurance contracts applies to all types of



insurance contracts (i.e., life, non-life, direct insurance and re-insurance), regardless of the type of entities that issue them, as well as to certain guarantees and financial instruments with discretionary participation features. A few scope exceptions will apply.

The overall objective of PFRS 17 is to provide an accounting model for insurance contracts that is more useful and consistent for insurers. In contrast to the requirements in PFRS 4, which are largely based on grandfathering previous local accounting policies, PFRS 17 provides a comprehensive model for insurance contracts, covering all relevant accounting aspects. The core of PFRS 17 is the general model, supplemented by:

- A specific adaptation for contracts with direct participation features (the variable fee approach)
- A simplified approach (the premium allocation approach) mainly for short-duration contracts

PFRS 17 is effective for reporting periods beginning on or after January 1, 2021, with comparative figures required. Early application is permitted.

## Deferred effectivity

• Amendments to PFRS 10, Consolidated Financial Statements, and PAS 28, Sale or Contribution of Assets between an Investor and its Associate or Joint Venture

The amendments address the conflict between PFRS 10 and PAS 28 in dealing with the loss of control of a subsidiary that is sold or contributed to an associate or joint venture. The amendments clarify that a full gain or loss is recognized when a transfer to an associate or joint venture involves a business as defined in PFRS 3. Any gain or loss resulting from the sale or contribution of assets that does not constitute a business, however, is recognized only to the extent of unrelated investors' interests in the associate or joint venture.

On January 13, 2016, the Financial Reporting Standards Council deferred the original effective date of January 1, 2016 of the said amendments until the International Accounting Standards Board (IASB) completes its broader review of the research project on equity accounting that may result in the simplification of accounting for such transactions and of other aspects of accounting for associates and joint ventures.

## 4. Summary of Significant Accounting Policies

#### **Business Combinations**

Business combinations are accounted for using the acquisition method. The cost of an acquisition is measured as the aggregate of the consideration transferred, which is measured at acquisition date fair value, and the amount of any non-controlling interests in the acquiree. For each business combination, the Group elects whether to measure the non-controlling interests in the acquiree at fair value or at the proportionate share of the acquiree's identifiable net assets. Acquisition-related costs are expensed as incurred and included in administrative expenses.

When the Group acquires a business, it assesses the financial assets and liabilities assumed for appropriate classification and designation in accordance with the contractual terms, economic circumstances and pertinent conditions as at the acquisition date. This includes the separation of embedded derivatives in host contracts by the acquiree.



If the business combination is achieved in stages, any previously held equity interest is re-measured at its acquisition date fair value and any resulting gain or loss is recognized in profit or loss. It is then considered in the determination of goodwill.

Any contingent consideration to be transferred by the acquirer will be recognized at fair value at the acquisition date. Contingent consideration classified as equity is not remeasured and its subsequent settlement is accounted for within equity. Contingent consideration classified as an asset or liability that is a financial instrument and within the scope of PFRS 9, *Financial Instruments*, is measured at fair value with the changes in fair value recognized in the statement of profit or loss in accordance with PFRS 9. Other contingent consideration that is not within the scope of PFRS 9 is measured at fair value at each reporting date with changes in fair value recognized in profit or loss.

Goodwill is initially measured at cost (being the excess of the aggregate of the consideration transferred and the amount recognized for non-controlling interests and any previous interest held over the net identifiable assets acquired and liabilities assumed). If the fair value of the net assets acquired is in excess of the aggregate consideration transferred, the Group re-assesses whether it has correctly identified all of the assets acquired and all of the liabilities assumed and reviews the procedures used to measure the amounts to be recognized at the acquisition date. If the reassessment still results in an excess of the fair value of net assets acquired over the aggregate consideration transferred, then the gain is recognized in profit or loss.

After initial recognition, goodwill is measured at cost less any accumulated impairment losses. For the purpose of impairment testing, goodwill acquired in a business combination is, from the acquisition date, allocated to each of the Group's cash-generating units that are expected to benefit from the combination, irrespective of whether other assets or liabilities of the acquiree are assigned to those units.

Where goodwill has been allocated to a cash-generating unit (CGU) and part of the operation within that unit is disposed of, the goodwill associated with the disposed operation is included in the carrying amount of the operation when determining the gain or loss on disposal. Goodwill disposed in these circumstances is measured based on the relative values of the disposed operation and the portion of the cash-generating unit retained.

If the initial accounting for business combination can be determined only provisionally by the end of the period by which the combination is effected because the fair values to be assigned to the acquiree's identifiable assets and liabilities can be determined only provisionally, the Group accounts for the combination using provisional values. Adjustments to those provisional values as a result of completing the initial accounting shall be made within twelve (12) months from the acquisition date. The carrying amount of an identifiable asset, liability or contingent liability that is recognized as a result of completing the initial accounting shall be calculated as if its fair value at the acquisition date had been recognized from that date. Goodwill or any gain recognized shall be adjusted from the acquisition date of the identifiable asset, liability or contingent liability at the acquisition date of the identifiable asset, liability or contingent to the fair value at the acquisition date of the acquisition date by an amount equal to the adjustment to the fair value at the acquisition date of the identifiable asset, liability being recognized or adjusted.

#### Current versus Noncurrent Classification

The Group presents assets and liabilities in the consolidated statement of financial position based on current/noncurrent classification.

An asset is current when:

- It is expected to be realized or intended to be sold or consumed in the normal operating cycle
- It is held primarily for the purpose of trading
- It is expected to be realized within twelve months after the reporting period, or



 Cash or cash equivalent unless restricted from being exchanged or used to settle a liability for at least twelve months after the reporting period.

All other assets are classified as noncurrent.

A liability is current when:

- It is expected to be settled in the normal operating cycle
- It is held primarily for the purpose of trading
- It is due to be settled within twelve months after the reporting period, or
- There is no unconditional right to defer the settlement of the liability for at least twelve months after the reporting period.

The Group classifies all other liabilities as noncurrent. Deferred tax assets and liabilities are classified as noncurrent assets and liabilities, respectively.

#### Fair Value Measurement

The Group measures financial instruments at fair value at each financial reporting date. The fair value information of certain financial and nonfinancial assets and liabilities are also required to be disclosed in the consolidated financial statements.

Fair value is the price that would be received to sell an asset or paid to transfer a liability in an orderly transaction between market participants at the measurement date. The fair value measurement is based on the presumption that the transaction to sell the asset or transfer the liability takes place either:

- In the principal market for the asset or liability, or
- In the absence of a principal market, in the most advantageous market for the asset or liability.

The principal or the most advantageous market must be accessible to the Group.

The fair value of an asset or a liability is measured using the assumptions that market participants would use when pricing the asset or liability, assuming that market participants act in their economic best interest.

A fair value measurement of a nonfinancial asset takes into account a market participant's ability to generate economic benefits by using the asset in its highest and best use or by selling it to another market participant that would use the asset in its highest and best use.

The Group uses valuation techniques that are appropriate in the circumstances and for which sufficient data are available to measure fair value, maximizing the use of relevant observable inputs and minimizing the use of unobservable inputs.

All assets and liabilities for which fair value is measured or disclosed in the consolidated financial statements are categorized within the fair value hierarchy, described as follows, based on the lowest level input that is significant to the fair value measurement as a whole.

The Group uses the following hierarchy for determining and disclosing the fair value of assets and liabilities by valuation technique:

- Level 1 Quoted (unadjusted) market prices in active markets for identical assets or liabilities
- Level 2 Valuation techniques for which the lowest level input that is significant to the fair value measurement is directly or indirectly observable



Level 3 – Valuation techniques for which the lowest level input that is significant to the fair value measurement is unobservable

For assets and liabilities that are recognized in the consolidated financial statements on a recurring basis, the Group determines whether transfers have occurred between levels in the hierarchy by re-assessing categorization (based on the lowest level input that is significant to the fair value measurement as a whole) at the end of each reporting period.

For the purpose of fair value disclosures, the Group has determined classes of assets and liabilities on the basis of the nature, characteristics and risks of the asset or liability and the level of the fair value hierarchy as explained above.

*Day 1 Profit.* Where the transaction price in a non-active market is different from the fair value of other observable current market transactions in the same instrument or based on a valuation technique whose variables include only data from observable market, the difference between the transaction price and fair value (a Day 1 profit) is recognized in the consolidated statement of comprehensive income unless it qualifies for recognition as some other type of asset. In cases where unobservable data is used, the difference between the transaction price and model value is only recognized in the consolidated statement of comprehensive income when the inputs become observable or when the instrument is derecognized. For each transaction, the Group determines the appropriate method of recognizing the Day 1 profit amount. The Group has determined that the discounted cash flow analysis using credit-adjusted Philippine Dealing and Exchange Corporation (PDEx) interest rates is appropriate in determining the fair value of retention payable, with the Day 1 profit treated as a reduction from "Land and development costs" as these are directly related to project development.

#### Cash and Cash Equivalents

Cash includes cash on hand and in banks. Cash equivalents are short-term highly liquid investments that are readily convertible to known amounts of cash with original maturity of three months or less from date of acquisition and are subject to an insignificant risk of change in value.

#### **Financial Instruments**

A financial instrument is any contract that gives rise to a financial asset of one entity and a financial liability or equity instrument of another entity.

Accounting Policies Starting January 1, 2018

**Financial Assets** 

#### Initial Recognition and Measurement

Financial assets are classified, at initial recognition, and subsequently measured at amortized cost, fair value through other comprehensive income, and fair value through profit or loss.

The classification of financial assets at initial recognition depends on the financial asset's contractual cash flow characteristics and the Group's business model for managing them. With the exception of trade receivables that do not contain significant financing component or for which the Group has applied the practical expedient, the Group initially measures a financial asset at fair value plus, in the case of a financial asset not at fair value through profit or loss, transaction costs. Trade receivables that do not contain a significant financing component or which the Group has applied the practical expedient are measured at transaction price determined under PFRS 15. Refer to the accounting policy in section "*Revenue*".



In order for a financial asset to be classified and measured at amortized cost or fair value through OCI, it needs to give rise to cash flows that are SPPI on the principal amount outstanding. This assessment is referred to as the SPPI test and is performed at an instrument level.

The Group's business model for managing financial assets refers to how it manages its financial assets in order to generate cash flows. The business model determines whether cash flows will result from collecting contractual cash flows, selling the financial assets, or both.

Purchases or sales of financial assets that require delivery of assets within a time frame established by regulation or convention in the market place (regular way trades) are recognized on the trade date, i.e., the date that the Group commits to purchase or sell the asset.

Subsequent Measurement

For purposes of subsequent measurement, financial assets are classified in four categories:

- Financial assets at amortized cost (debt instruments)
- Financial assets at FVOCI with recycling of cumulative gains and losses (debt instruments)
- Financial assets designated at FVOCI with no recycling of cumulative gains and losses upon derecognition (equity instruments)
- Financial assets at fair value through profit or loss (FVPL)

The Group has no financial assets at FVOCI with recycling of cumulative gains and losses (debt instruments) and financial assets at FVPL as at December 31, 2019 and 2018.

- *Financial Assets at Amortized Cost (Debt Instruments).* This category is most relevant to the Group. The Group measures financial assets at amortized cost if both of the following conditions are met:
  - The financial asset is held within a business model with the objective to hold financial assets in order to collect contractual cash flows, and
  - The contractual terms of the financial asset give rise on specified dates to cash flows that are solely payments of principal and interest on the principal amount outstanding

Financial assets at amortized cost are subsequently measured using the effective interest (EIR) method and are subject to impairment. Gains and losses are recognized in the statements of comprehensive income when the asset is derecognized, modified or impaired.

The Group's financial assets at amortized cost includes cash and cash equivalents, trade and other receivables, restricted cash and refundable deposits as at December 31, 2019 and 2018.

• *Financial Assets Designated at Fair Value through OCI (Equity Instruments).* Upon initial recognition, the Group can elect to classify irrevocably its equity investments as equity instruments designated at fair value through OCI when they meet the definition of equity under PAS 32, *Financial Instruments: Presentation* and are not held for trading. The classification is determined on an instrument-by-instrument basis.

Gains and losses on these financial assets are never recycled to profit or loss. Dividends are recognized as other income in the statement of profit or loss when the right of payment has been established, except when the Group benefits from such proceeds as a recovery of part of the cost of the financial asset, in which case, such gains are recorded in OCI. Equity instruments designated at fair value through OCI are not subject to impairment assessment.



The Group elected to classify irrevocably its quoted and unquoted equity securities under this category as at December 31, 2019 and 2018.

Impairment of Financial Assets

PFRS 9 introduces the single, forward-looking "expected loss" impairment model, replacing the "incurred loss" impairment model under PAS 39.

The Group recognizes expected credit losses (ECL) for the following financial assets that are not measured at FVTPL:

- debt instruments that are measured at amortized cost;
- loan commitments; and
- financial guarantee contracts.

ECLs are measured in a way that reflects the following:

- an unbiased and probability-weighted amount that is determined by evaluating a range of possible outcomes;
- the time value of money; and
- reasonable and supportable information that is available without undue cost or effort at the reporting date about past events, current conditions and forecasts of future economic conditions.

Financial assets migrate through the following three stages based on the change in credit quality since initial recognition:

#### Stage 1: 12-month ECL

For credit exposures where there have not been significant increases in credit risk since initial recognition and that are not credit-impaired upon origination, the portion of lifetime ECLs that represent the ECLs that result from default events that are possible within the 12-months after the reporting date are recognized.

#### *Stage 2: Lifetime ECL – not credit-impaired*

For credit exposures where there have been significant increases in credit risk since initial recognition on an individual or collective basis but are not credit-impaired, lifetime ECLs representing the ECLs that result from all possible default events over the expected life of the financial asset are recognized.

#### Stage 3: Lifetime ECL – credit-impaired

Financial assets are credit-impaired when one or more events that have a detrimental impact on the estimated future cash flows of those financial assets have occurred. For these credit exposures, lifetime ECLs are recognized and interest revenue is calculated by applying the credit-adjusted effective interest rate to the amortized cost of the financial asset.

#### Loss Allowance

Loss allowances are recognized based on 12-month ECL for debt investment securities that are assessed to have low credit risk at the reporting date. A financial asset is considered to have low credit risk if:

- the financial instrument has a low risk of default
- the borrower has a strong capacity to meet its contractual cash flow obligations in the near term



• adverse changes in economic and business conditions in the longer term may, but will not necessarily, reduce the ability of the borrower to fulfil its contractual cash flow obligations.

The loss allowance recognized in the period is impacted by a variety of factors, as described below:

- Transfers between Stage 1 and Stage 2 and 3 due to the financial instruments experiencing significant increases (or decreases) of credit risk or becoming credit-impaired in the period, and the consequent "step up" (or "step down") between 12-month and lifetime ECL.
- Additional allowances for new financial instruments recognized during the period, as well as releases for financial instruments derecognized in the period;
- Impact on the measurement of ECL due to changes in PDs, LGDs and EADs in the period, arising from regular refreshing of inputs to models;
- Impacts on the measurement of ECL due to changes made to models and assumptions;
- Discount unwind within ECL due to passage of time, as ECL is measured on a present value basis;
- Financial assets derecognized during the period and write-offs of allowances related to assets that were written off during the period.

The Group considers a debt investment security to have low credit risk when its credit risk rating is equivalent to the globally understood definition of 'investment grade'.

#### Determining the Stage for Impairment

At each reporting date, the Group assesses whether there has been a significant increase in credit risk for financial assets since initial recognition by comparing the risk of default occurring over the expected life between the reporting date and the date of initial recognition. The Group considers reasonable and supportable information that is relevant and available without undue cost or effort for this purpose. This includes quantitative and qualitative information and forward-looking analysis.

An exposure will migrate through the ECL stages as asset quality deteriorates. If, in a subsequent period, asset quality improves and also reverses any previously assessed significant increase in credit risk since origination, then the loss allowance measurement reverts from lifetime ECL to 12-months ECL.

*General Approach*. Under the general approach, at each reporting date, the Group recognizes a loss allowance based on either 12-month ECLs or Lifetime ECLs, depending on whether there has been a significant increase in credit risk on the financial instrument since initial recognition. The changes in the loss allowance balance are recognized in profit or loss as an impairment gain or loss. The Group has leveraged on available market data for cash and cash equivalents to calculate the ECL.

*Simplified Approach*. For receivables, the Group applies a simplified approach in calculating ECLs. Therefore, the Group does not track changes in credit risk, but instead recognizes a loss allowance based on lifetime ECLs at each reporting date. The Group has established a provision matrix that is based on its historical credit loss experience, adjusted for forward-looking factors specific to debtors and the economic environment.

The Group considers a financial asset in default when contractual payments are over 90 days past due. However, in certain cases, the Group may also consider a financial asset to be in default when internal or external information indicates that the Group is unlikely to receive the outstanding contractual cash flows in full before taking into account any credit enhancements held by the Group. A financial asset is written off when there is no reasonable expectation of recovering the contractual cash flows.

## Accounting Policies Prior to January 1, 2018

## **Financial Assets**

Initial Recognition and Measurement. Financial assets are classified as financial assets at FVPL, loans and receivables, held-to-maturity (HTM) investments, available-for-sale (AFS) financial assets, or as derivatives designated as hedging instruments in an effective hedge, as appropriate. All financial assets are recognized initially at fair value plus, in the case of financial assets not recorded at FVPL, transaction costs that are attributable to the acquisition of the financial asset.

The Group has no financial assets at FVPL, HTM investments and AFS financial assets as at December 31, 2017.

- *Subsequent Measurement*. The subsequent measurement of financial assets depends on their classification as described below:
  - Loans and Receivables. Loans and receivables are nonderivative financial assets with fixed or determinable payments that are not quoted in an active market. After initial measurement, such financial assets are subsequently measured at amortized cost using the effective interest rate (EIR) method, less impairment. Amortized cost is calculated by taking into account any discount or premium on acquisition and fees or costs that are integral part of the effective interest. Gains and losses are recognized in the consolidated statement of comprehensive income when the loans and receivables are derecognized or impaired, as well as through the amortization process. The effective interest amortization is recorded in "Interest income" account in the statement of comprehensive income. Assets in this category are included in the current assets, except for maturities more than 12 months after the end of the reporting period, which are classified as noncurrent assets.

This category includes the Group's cash and cash equivalents, trade receivables from sale of condominium units and lease, other receivables and refundable deposits as at December 31, 2017.

• Available-for-sale Financial Assets. Available-for-sale financial assets include equity and debt securities. Equity investments classified as available-for-sale are those that are neither classified as held for trading nor designated at fair value through profit or loss. Debt securities in this category are those that are intended to be held for an indefinite period of time and that may be sold in response to needs of liquidity or in response to changes in the market conditions.

After initial recognition, available-for-sale financial assets are measured at fair value with unrealized gains or losses being recognized as other comprehensive income in the consolidated statement of comprehensive income until the investment is derecognized or until the investment is determined to be impaired at which time the cumulative gain or loss previously reported in other comprehensive income section is transferred to other income (expenses) section of the consolidated statement of comprehensive income. Investments in equity instruments that do not have a quoted market price in an active market and whose fair



values cannot be reliably measured are valued at cost. Assets under this category are classified as current assets if the Group intends to hold the assets within 12 months from financial reporting date and as noncurrent assets if it is more than a year from financial reporting date.

This category includes mainly the Parent Company's investments in Manila Polo Club shares and Meralco preferred shares as at December 31, 2017.

- Impairment of Financial Assets. The Group assesses at each reporting date whether a financial asset or a group of financial assets is impaired.
  - Loans and Receivables. If there is objective evidence that an impairment loss on loans and receivables carried at amortized cost has been incurred, the amount of the loss is measured as the difference between the asset's carrying amount and the present value of estimated future cash flows discounted at the financial asset's original effective interest rate. The carrying amount of the asset shall be reduced either directly or through the use of an allowance account. The amount of loss shall be charged to current operations.

The Group first assesses whether objective evidence of impairment exists individually for financial assets that are individually significant or collectively for financial assets that are not individually significant. If it is determined that no objective evidence of impairment exists for an individually assessed financial asset, whether significant or not, the asset is included in a group of financial assets with similar credit risk characteristics and that group of financial assets for impairment. Assets that are individually assessed for impairment and for which an impairment loss is, or continues to be, recognized are not included in a collective assessment of impairment.

If, in a subsequent period, the amount of the impairment loss decreases and the decrease can be related objectively to an event occurring after the impairment was recognized, the previously recognized impairment loss is reversed. Any subsequent reversal of an impairment loss is recognized in the statement of comprehensive income to the extent that the carrying value of the asset does not exceed its amortized cost at the reversal date.

• Available-for-Sale Financial Assets. The Group treats available-for-sale financial assets as impaired when there has been a significant or prolonged decline in the fair value below its cost or where other objective evidence of impairment exists. If an available-for-sale financial asset is impaired, an amount comprising the difference between its cost (net of any principal payment and amortization) and its current fair value, less any impairment loss previously recognized in the consolidated statement of comprehensive income, is transferred from other comprehensive income to profit or loss in the consolidated statement of comprehensive income in the consolidated statement of other comprehensive income in the consolidated statement of other comprehensive income in the consolidated statement of comprehensive income as part of profit or loss if the increase in fair value of the instrument can be objectively related to an event occurring after the impairment loss as recognized in the consolidated statement of comprehensive income.



## Accounting Policies Applicable to All Periods Presented

## Financial Liabilities

## Initial Recognition and Measurement

Financial liabilities are classified at initial recognition as financial liabilities at FVPL, loans and borrowings, or as derivatives designated as hedging instruments in an effective hedge, as appropriate.

All financial liabilities are recognized initially at fair value plus, in the case of loans and borrowings, directly attributable transaction costs.

The Group's financial liabilities include trade and other payables (excluding statutory payables), lease liabilities, interest-bearing loans and borrowings, installment payable, retention payable and security deposits as at December 31, 2019 and trade and other payables (excluding statutory payables), interest-bearing loans and borrowings, installment payable, retention payable and security deposits as at December 31, 2018.

Subsequent Measurement

After initial recognition, interest-bearing loans and borrowings are subsequently measured at amortized cost using the effective interest rate (EIR) method. Gains and losses are recognized in the statements of comprehensive income when the liabilities are derecognized as well as through the EIR amortization process.

## Derecognition of Financial Instruments

A financial asset (or, where applicable, a part of a financial asset or part of a group of similar financial assets) is derecognized when:

- the right to receive cash flows from the asset has expired;
- the Group retains the right to receive cash flows from the asset, but has assumed an obligation to pay them in full without material delay to a third party under a 'pass-through' arrangement; or
- the Group has transferred its right to receive cash flows from the asset and either: (a) has transferred substantially all the risks and rewards of the asset or (b) has neither transferred nor retained substantially all the risks and rewards of the asset but has transferred control of the asset.

Where the Group has transferred its right to receive cash flows from an asset and has neither transferred nor retained substantially all the risks and rewards of the asset nor transferred control of the asset, the asset is recognized to the extent of the Group's continuing involvement in the asset. Continuing involvement that takes the form of a guarantee over the transferred asset is measured at the lower of the original carrying amount of the asset and the maximum amount of consideration that the Group could be required to repay.

A financial liability is derecognized when the obligation under the liability is discharged or cancelled or has expired.



Where an existing financial liability is replaced by another from the same lender on substantially different terms, or the terms of an existing liability are substantially modified, such an exchange or modification is treated as a derecognition of the original liability and the recognition of a new liability, and the difference in the respective carrying amounts is recognized in the consolidated statement of comprehensive income.

## Classification of Financial Instruments Between Liability and Equity

A financial instrument is classified as a liability if it provides for a contractual obligation to:

- Deliver cash or another financial asset to another entity; or
- Exchange financial assets or financial liabilities with another entity under conditions that are potentially unfavorable to the Group; or
- Satisfy the obligation other than by the exchange of a fixed amount of cash or another financial asset for a fixed number of own equity shares.

If the Group does not have an unconditional right to avoid delivering cash or another financial asset to settle its contractual obligation, the obligation meets the definition of a financial liability. The components of issued financial instruments that contain both liability and equity elements are accounted for separately, with the equity component being assigned the residual amount after deducting from the instrument as a whole the amount separately determined as the fair value of the liability component on the date of issue.

## Offsetting of Financial Instruments

Financial assets and financial liabilities are offset and the net amount is reported in the statement of financial position if, and only if, there is a currently enforceable legal right to offset the recognized amounts; and there is an intention to settle on a net basis, or to realize the assets and settle the liabilities simultaneously. The Group assesses that it has a currently enforceable right of offset if the right is not contingent on a future event, and is legally enforceable in the normal course of business, event of default, and event of insolvency or bankruptcy of the Group and all of the counterparties.

#### Real Estate Inventories

Real estate inventories consist of condominium units, house and lots for sale and development. Property acquired or being constructed for sale in the ordinary course of business, rather than to be held for rental or capital appreciation, is held as inventory and is measured at the lower of cost and net realizable value (NRV).

## Cost includes:

- Land cost
- Amounts paid to contractors for construction and development
- Planning and design costs, costs of site preparation, professional fees for legal services, property transfer taxes, construction overheads and other related costs; and
- Borrowing costs capitalized prior to start of pre-selling activities for the real estate project.

NRV is the estimated selling price in the ordinary course of the business, based on market prices at the reporting date, less specifically identifiable estimated costs of completion and the estimated costs of sale. As at year-end, real estate inventories are stated at cost.

#### Advances to Contractors

Advances to contractors represent advance payments on services to be incurred in connection with the Group's operations. These are capitalized to projects under "Real estate inventories", "Investment properties" and "Property and equipment" accounts in the consolidated statement of financial position upon actual receipt of services. These are considered as nonfinancial instruments as these will be applied against future billings from contractors normally within one year.



#### **Investment Properties**

Investment properties represent land, building, structures and improvements of the mall (the "Power Plant"), 8 Rockwell, other structures held for lease within the Rockwell Center, The Grove, Santolan Town Plaza, 53 Benitez, RBC Sheridan, East Bay Retail Row, The Vantage Gallery, The Arton Strip and land held for appreciation. These, except land, are measured initially at cost, including transaction costs, less accumulated depreciation and any impairment in value. The carrying amount includes the cost of replacing part of an existing investment property at the time that cost is incurred if the recognition criteria are met and excludes the costs of day-to-day servicing of an investment property. Land is carried at cost (initial purchase price and other costs directly attributable in bringing such assets to its working condition) less any impairment in value. Depreciation is calculated on a straight-line basis over the estimated useful lives of investment properties, except for land. Investment properties are estimated to have a useful life of 5 to 35 years.

Effective January 1, 2019, it is the Group's policy to classify right-of-use assets as part of investment properties. Prior to that date, all of the Group's leases are accounted for as operating leases in accordance with PAS 17, hence, not recorded in the consolidated statement of financial position. The Group recognizes right-of-use assets at the commencement date of the lease (i.e., the date the underlying asset is available for use). Right-of-use assets are measured at cost, less any accumulated depreciation and impairment losses, and adjusted for any remeasurement of lease liabilities. The cost of right-of-use assets includes the amount of lease liabilities recognized, initial direct costs incurred, and lease payments made at or before the commencement date less any lease incentives received. Right-of-use assets are depreciated on a straight-line basis over the shorter of the lease term and the estimated useful lives of the assets of 35 years. If ownership of the lease option, depreciation is calculated using the estimated useful life of the asset.

Investment properties are derecognized when either they have been disposed of or when the investment property is permanently withdrawn from use and no future economic benefit is expected from its disposal. The difference between the net disposal proceeds and the carrying amount of the asset is recognized in the consolidated statement of comprehensive income in the period of derecognition.

The investment properties' estimated useful lives and depreciation method are reviewed at each financial year end, and adjusted prospectively if appropriate, at each financial year-end to ensure that the periods and method of depreciation are consistent with the expected pattern of economic benefits from the items of investment properties.

When each major inspection is performed, its cost is recognized in the carrying amount of the investment property as a replacement if the recognition criteria are satisfied.

Transfers are made to investment property when, and only when, there is a change in use, evidenced by ending of owner-occupation or commencement of an operating lease to another party. Transfers are made from investment property when, and only when, there is a change in use, evidenced by commencement of owner-occupation or commencement of development with a view to sale. These transfers are recorded using the carrying amount of the investment property at the date of change in use.

Transfers between investment property, owner-occupied property and inventories do not change the carrying amount of the property transferred and they do not change the cost of that property for measurement or disclosure purposes.



Investment properties in progress pertain to projects under construction and are stated at cost which includes cost of construction and other direct costs. Investment properties in progress are not depreciated until such time that the relevant assets are completed and become available for operational use.

#### Property Acquisition

When property is acquired, through corporate acquisitions or otherwise, management considers the substance of the assets and activities of the acquired entity in determining whether the acquisition represents an acquisition of a business.

When such an acquisition is not judged to be an acquisition of a business, it is not treated as a business combination. Rather, the cost to acquire the entity is allocated between the identifiable assets and liabilities of the entity based on their relative fair values at the acquisition date. Accordingly, no goodwill or additional deferred tax arises.

#### Investment in Joint Venture

The Parent Company recognizes its interest in a joint venture as an investment and accounts for the investment using the equity method. Under the equity method, the investment in joint venture is carried in the consolidated statement of financial position at cost adjusted for post-acquisition changes in the Parent Company's share in net assets of the joint venture, less any impairment in value. The consolidated statement of comprehensive income reflects the Parent Company's share in the results of operations of the joint venture. Distributions received from joint venture reduce the carrying amount of the investment. Unrealized gains arising from transactions with the joint venture are eliminated to the extent of the Parent Company's interest in the joint venture against the related investment. Unrealized losses are eliminated similarly but only to the extent that there is no evidence of impairment of the asset transferred. The financial statements of the joint venture are prepared for the same reporting period as the Parent Company, using consistent accounting policies.

Upon loss of joint control, the Parent Company measures and recognizes its remaining investment at its fair value. Any difference between the carrying amount of the former joint controlled entity upon loss of joint control and the fair value of the remaining investment and proceeds from disposal is recognized in the consolidated statement of comprehensive income. When the remaining investment constitutes significant influence, it is accounted for as an investment in an associate.

## Investment in Associate

Investment in associate is accounted for under the equity method of accounting. An associate is an entity over which the Group has significant influence or the power to participate in the financial and operating policy decisions of the investee, but has no control or joint control over those policies.

The considerations made in determining significant influence are similar to those necessary to determine control over subsidiaries.

Under the equity method, investment in associates is carried in the consolidated statement of financial position at cost plus post-acquisition changes in the Group's share in net assets of the associate. Goodwill relating to an associate is included in the carrying amount of the investment and is neither nor individually tested for impairment. The consolidated statement of comprehensive income reflects the share on the financial performance of an associate. When the Group's share of losses in an associate equals or exceeds its interest in the associate, including any other unsecured receivables, the Group does not recognize further losses, unless it has incurred obligations or made payments on behalf of the associate. Where there has been a change recognized directly in the equity of the associate, the Group recognizes its share in any changes and discloses this, when applicable, in the consolidated statement of changes in equity.



The associate is prepared for the same reporting year as the Parent Company, using consistent accounting policies. Unrealized intercompany profits arising from the transactions with the associate are eliminated to the extent of the interest in the associate.

Upon loss of significant influence over the associate, the Group measures and recognizes any retained investment at its fair value. Any difference between the carrying amount of the associate upon loss of significant influence and the fair value of the retained investment and proceeds from disposal is recognized in profit or loss.

## Property and Equipment

Property and equipment, except land, is stated at cost, excluding the costs of day-to-day servicing, net of accumulated depreciation and/or impairment in value, if any. Such cost includes the cost of replacing part of such property and equipment, if the recognition criteria are satisfied. All other repair and maintenance costs are recognized in the consolidated statement of comprehensive income as incurred.

Land is carried at cost (initial purchase price and other costs directly attributable in bringing such assets to its working condition) less any impairment in value.

Depreciation and amortization is calculated for each significant item or part of an item of property and equipment on a straight-line basis over the following estimated useful lives:

Buildings and improvements	15-40 years
Office furniture and other equipment	1-10 years
Transportation equipment	3-5 years

Fully depreciated property and equipment are retained in the accounts until they are no longer in use and no further depreciation is charged to current operations.

An item of property and equipment and any significant part initially recognized is derecognized upon disposal or when no future economic benefits are expected from its use or disposal. Any gain or loss arising from derecognition of the asset (calculated as the difference between the net disposal proceeds and the carrying amount of the asset) is included in the consolidated statement of comprehensive income in the year the asset is derecognized.

The assets' residual values, estimated useful lives and depreciation and amortization method are reviewed at each financial year end, and adjusted prospectively if appropriate.

When each major inspection is performed, its cost is recognized in the carrying amount of the property and equipment as a replacement if the recognition criteria are satisfied.

Construction in progress pertains to serviced apartments under construction and is stated at cost which includes cost of construction and other direct costs. Construction in progress is not depreciated until such time that the relevant assets are completed and become available for operational use. Upon completion, it will be depreciated over a period of 5 to 25 years.

#### Impairment of Nonfinancial Assets

The Group assesses at each reporting date whether there is an indication that a nonfinancial asset (e.g., investment properties, investment in joint venture and associate and property and equipment) may be impaired. If any such indication exists, or when annual impairment testing for an asset is required, the Group estimates the asset's recoverable amount. An asset's recoverable amount is the higher of an asset's or cash generating unit's (CGU) fair value less costs to sell and its value in use and is determined for an individual asset, unless the asset does not generate cash inflows that are



largely independent of those from other assets or groups of assets. When the carrying amount of an asset or CGU exceeds its recoverable amount, the asset or CGU is considered impaired and is written down to its recoverable amount. In assessing value in use, the estimated future cash flows are discounted to their present value using a pre-tax discount rate that reflects current market assessments of the time value of money and the risks specific to the asset. In determining fair value less cost to sell, recent market transactions are taken into account, if available. If no such transactions can be identified, an appropriate valuation model is used. These calculations are corroborated by valuation multiples, quoted share prices for publicly traded subsidiaries or other available fair value indicators.

The Group bases its impairment calculation on detailed budgets and forecast calculations which are prepared separately for each of the Group's CGU to which the individual assets are allocated. Those budgets and forecast calculations generally cover a period of five years. For longer periods, a long-term growth rate is calculated and applied to project future cash flows after the fifth year.

Impairment losses are recognized in the consolidated statement of comprehensive income in those expense categories consistent with the function of the impaired asset.

An assessment is made at each reporting date as to whether there is any indication that previously recognized impairment losses may no longer exist or may have decreased. If such indication exists, the recoverable amount is estimated. A previously recognized impairment loss is reversed only if there has been a change in the estimates used to determine the asset's recoverable amount since the last impairment loss was recognized. The reversal is limited so that the carrying amount of the asset does not exceed its recoverable amounts, nor exceed the carrying amount that would have been determined, net of depreciation and amortization, had no impairment loss been recognized for the asset in prior years. Such reversal is recognized in the consolidated statement of comprehensive income.

#### Revenue and Cost Recognition effective January 1, 2018

#### Revenue from Contract with Customers

The Group primarily derives its real estate revenue from the sale of vertical and horizontal real estate projects. Revenue from contracts with customers is recognized when control of the goods or services are transferred to the customer at an amount that reflects the consideration to which the Group expects to be entitled in exchange for those goods or services. The Group has generally concluded that it is the principal in its revenue arrangements, except for the provisioning of water, electricity, air-conditioning and common use service area in its mall retail spaces and office leasing activities, wherein it is acting as agent.

The disclosures of significant accounting judgments, estimates and assumptions relating to revenue from contracts with customers are provided in Note 5 to the consolidated financial statements.

*Real estate sales.* The Group derives its real estate revenue from the sale of lots, house and lot and condominium units. Revenue from the sale of these real estate projects under pre-completion stage are recognized over time during the construction period (or percentage of completion) since based on the terms and conditions of its contract with the buyers, the Group's performance does not create an asset with an alternative use and the Group has an enforceable right to payment for performance completed to date.

In measuring the progress of its performance obligation over time, the Group uses output method. The Group recognizes revenue on the basis of direct measurements of the value to customers of the goods or services transferred to date, relative to the remaining goods or services promised under the contract. Progress is measured using survey of performance completed to date/ milestones reached/ time elapsed. This is based on the monthly project accomplishment report prepared by the project



inspector as approved by the project manager which integrates the surveys of performance to date of the construction activities for both sub-contracted and those that are fulfilled by the developer itself.

Estimated development costs of the real estate project include costs of land, land development, building costs, professional fees, depreciation of equipment directly used in the construction, payments for permits and licenses. Revisions in estimated development costs brought about by increases in projected costs in excess of the original budgeted amounts, form part of total project costs on a prospective basis.

Any excess of progress of work over the right to an amount of consideration that is unconditional, recognized as installment contract receivables, under trade receivables, is included in the "Contract assets" account in the asset section of the consolidated statement of financial position.

Any excess of collections over the total of recognized installment contract receivables is included in the "Trade and other payables" account in the liabilities section of the consolidated statement of financial position.

*Room Revenue*. Room revenue is recognized when services are performed. Deposits received from customers in advance on rooms or other services are recorded as liabilities until services are provided to the customers.

Cinema, Mall and Other Revenues. Revenue is recognized when services are rendered.

*Membership Dues (presented under Other Revenue).* Membership dues are recognized as revenue in the applicable membership period. Membership dues received in advance are recorded as part of "Trade and other payables - others" under the current liabilities section of the consolidated statement of financial position.

*Income from Recreational Facilities (presented under Other Revenue).* Revenue is recognized as the services are provided to or the rights are used by the members.

Room, cinema, mall and other revenues, membership dues and income from recreational facilities are recognized at a point in time.

#### Interest Income

Revenue is recognized using the effective interest, which is the rate that exactly discounts estimated future cash receipts through the expected life of the financial instrument or a shorter period, where appropriate, to the net carrying amount of the financial asset. Unearned discount is recognized as income over the terms of the related financial assets at amortized cost (i.e., loans and receivables) using the effective interest method and is shown as deduction to the related financial assets.

#### Cost recognition

The Group recognizes costs relating to satisfied performance obligations as these are incurred taking into consideration the contract fulfillment assets such as land and connection fees. These include costs of land, land development costs, building costs, professional fees, depreciation, permits and licenses and capitalized borrowing costs. These costs are allocated to the saleable area, with the portion allocable to the sold area being recognized as costs of sales while the portion allocable to the unsold area being recognized as part of real estate inventories.

In addition, the Group recognizes as an asset only costs that give rise to resources that will be used in satisfying performance obligations in the future and that are expected to be recovered.



## - 26 -

## Contract Balances

*Receivables.* A receivable represents the Group's right to an amount of consideration that is unconditional (i.e., only the passage of time is required before payment of the consideration is due).

*Contract Assets.* A contract asset is the right to consideration in exchange for goods or services transferred to the customer. If the Group performs by transferring goods or services to a customer before the customer pays consideration or before payment is due, a contract asset is recognized for the earned consideration that is conditional.

In September 2019, the Philippine Interpretations Committee (PIC) issued additional guidance to the real estate industry on the implementation of PFRS 15, including guidance on the recording of the difference between the consideration received from the customer and the transferred goods to the customer (i.e., measured based on percentage-of-completion). The PIC allowed real estate companies to recognize the difference as either a contract asset or unbilled receivable. If presented as a contract asset, the disclosures required under PFRS 15 should be complied with. Otherwise, the disclosures required under PFRS 9 should be provided.

The Group opted to retain its existing policy of recording the difference between the consideration received from the customer and the transferred goods to the customer as contract asset.

*Contract Liabilities*. A contract liability is the obligation to transfer goods or services to a customer for which the Group has received consideration (or an amount of consideration is due) from the customer. If a customer pays consideration before the Group transfers goods or services to the customer, a contract liability is recognized when the payment is made or the payment is due (whichever is earlier). Contract liabilities are recognized as revenue when the Group performs under the contract.

The contract liabilities also include payments received by the Group from the customers for which revenue recognition has not yet commenced.

*Costs to Obtain Contract.* The incremental costs of obtaining a contract with a customer are recognized as an asset if the Group expects to recover them. The Group has determined that commissions paid to brokers and marketing agents on the sale of pre-completed real estate units are deferred when recovery is reasonably expected and are charged to expense in the period in which the related revenue is recognized as earned. Commission expense is included in the "Real estate costs and expenses" account in the consolidated statement of income.

Costs incurred prior to obtaining contract with customer are not capitalized but are expensed as incurred.

*Contract Fulfillment Assets.* Contract fulfillment costs are divided into: (i) costs that give rise to an asset; and (ii) costs that are expensed as incurred. When determining the appropriate accounting treatment for such costs, the Group firstly considers any other applicable standards. If those standards preclude capitalization of a particular cost, then an asset is not recognized under PFRS 15.

If other standards are not applicable to contract fulfillment costs, the Group applies the following criteria which, if met, result in capitalization: (i) the costs directly relate to a contract or to a specifically identifiable anticipated contract; (ii) the costs generate or enhance resources of the entity that will be used in satisfying (or in continuing to satisfy) performance obligations in the future; and (iii) the costs are expected to be recovered. The assessment of this criteria requires the application of judgment, in particular when considering if costs generate or enhance resources to be used to satisfy future performance obligations and whether costs are expected to be recoverable.



The Group's contract fulfillment assets pertain to connection fees and land acquisition costs.

# Amortization, Derecognition and Impairment of Contract Fulfillment Assets and Capitalized Costs to Obtain a Contract.

The Group amortizes contract fulfillment assets and capitalized costs to obtain a contract to cost of sales over the expected construction period using percentage of completion following the pattern of real estate revenue recognition. The amortization is included under cost of real estate.

A contract fulfillment asset or capitalized costs to obtain a contract is derecognized either when it is disposed of or when no further economic benefits are expected to flow from its use or disposal.

At each reporting date, the Group determines whether there is an indication that contract fulfillment asset or cost to obtain a contract maybe impaired. If such indication exists, the Group makes an estimate by comparing the carrying amount of the assets to the remaining amount of consideration that the Group expects to receive less the costs that relate to providing services under the relevant contract. In determining the estimated amount of consideration, the Group uses the same principles as it does to determine the contract transaction price, except that any constraints used to reduce the transaction price will be removed for the impairment test.

Where the relevant costs or specific performance obligations are demonstrating marginal profitability or other indicators of impairment, judgment is required in ascertaining whether or not the future economic benefits from these contracts are sufficient to recover these assets. In performing this impairment assessment, management is required to make an assessment of the costs to complete the contract. The ability to accurately forecast such costs involves estimates around cost savings to be achieved over time, anticipated profitability of the contract, as well as future performance against any contract-specific performance indicators that could trigger variable consideration, or service credits. Where a contract is anticipated to make a loss, there judgments are also relevant in determining whether or not an onerous contract provision is required and how this is to be measured.

## Revenue and Cost Recognition prior to January 1, 2018

Revenue is recognized to the extent that it is probable that the economic benefits will flow to the Group and the revenue can be reliably measured, regardless of when the payment is being made. Revenue is measured at the fair value of the consideration received or receivable, taking into account contractually defined terms of payment. The Group assesses its revenue arrangements against specific criteria to determine if it is acting as principal or agent. The Group has concluded that it is acting as a principal in all of its revenue arrangements. The following specific recognition criteria must also be met before revenue is recognized:

*Sale of Real Estate.* The Group assesses whether it is probable that the economic benefits will flow to the Group when the sales prices are collectible. Collectability of the sales price is demonstrated by the buyer's commitment to pay, which in turn is supported by substantial initial and continuing investments that give the buyer a stake in the property sufficient that the risk of loss through default motivates the buyer to honor its obligation to the seller. Collectability is also assessed by considering factors such as the credit standing of the buyer, age and location of the property.

Revenue from sale of completed real estate projects is accounted for using the full accrual method.

For revenue from sales of uncompleted real estate projects, in accordance with Philippine Interpretation Committee Q&A No. 2006-01, the percentage-of-completion method is used to recognize income from sales of projects where the Group has material obligations under the sales contract to complete the project after the property is sold, the equitable interest has been transferred to the buyer, construction is beyond preliminary stage (i.e., engineering and design work, execution of



construction contracts, site clearance and preparation, excavation, and completion of the building foundation are finished), and the costs incurred or to be incurred can be reliably measured. Under this method, revenue is recognized as the related obligations are fulfilled, measured principally on the basis of the estimated completion of a physical proportion of the contract work.

If any of the criteria under the full accrual or percentage-of-completion method is not met, the deposit method is applied until all the conditions for recording a sale are met. Pending recognition of sale, cash received from buyers is recognized as "Deposits from pre-selling of condominium units" account under "Trade and other payables" account in the consolidated statement of financial position.

Any excess of collections over the recognized receivables are presented as part of "Trade and other payables" account in the consolidated statement of financial position.

Cost of real estate sold is recognized consistent with the revenue recognition method applied. Cost of condominium units sold before completion of the development is determined on the basis of the acquisition cost of the land plus its full development costs, which include estimated costs for future development works, as determined by in-house technical staff.

The cost of inventory recognized in profit or loss on disposal is determined with reference to the specific costs incurred on the property, allocated to saleable area based on relative size and takes into account the percentage of completion used for revenue recognition purposes.

Contract costs include all direct materials and labor costs and those direct costs related to contract performance. Expected losses on contracts are recognized immediately when it is probable that the total contract costs will exceed total contract revenue. Changes in contract performance, contract conditions and estimated profitability, including those arising from contract penalty provisions, and final contract settlements which may result in revisions to estimated costs and gross margins are recognized in the year in which the changes are determined.

Other costs incurred during the pre-selling stage to sell real estate are capitalized as prepaid costs and shown as part of "Other current assets" account in the consolidated statement of financial position if they are directly associated with and their recovery is reasonably expected from the sale of real estate that are initially being accounted for as deposits. Capitalized selling costs shall be charged to expense in the period in which the related revenue is recognized as earned.

*Interest.* Revenue is recognized using the effective interest, which is the rate that exactly discounts estimated future cash receipts through the expected life of the financial instrument or a shorter period, where appropriate, to the net carrying amount of the financial asset. Unearned discount is recognized as income over the terms of the related financial assets at amortized cost (i.e., loans and receivables) using the effective interest method and is shown as deduction to the related financial assets.

*Lease*. Lease income arising from operating leases on investment properties is accounted for on a straight-line basis over the lease terms or based on the terms of the lease, as applicable.

*Room Revenue*. Room revenue is recognized when services are performed. Deposits received from customers in advance on rooms or other services are recorded as liabilities until services are provided to the customers.

Cinema, Mall and Other Revenues. Revenue is recognized when services are rendered.



*Membership Dues (presented under Other Revenue).* Membership dues are recognized as revenue in the applicable membership period. Membership dues received in advance are recorded as part of "Trade and other payables - others" under the current liabilities section of the consolidated statement of financial position.

*Income from Recreational Facilities (presented under Other Revenue).* Revenue is recognized as the services are provided to or the rights are used by the members.

#### Leases

The Group assesses at contract inception whether a contract is, or contains, a lease. That is, if the contract conveys the right to control the use of an identified asset for a period of time in exchange for consideration.

#### Group as a Lessor prior to and upon Adoption of PFRS 16

Leases where the Group does not transfer substantially all the risks and benefits of ownership of the asset are classified as operating leases. Initial direct costs incurred in negotiating an operating lease are added to the carrying amount of the leased asset and recognized over the lease term on the same bases as rental income. Contingent rents are recognized as revenue in the period in which they are earned.

#### Group as a Lessee upon Adoption of PFRS 16

The Group applies a single recognition and measurement approach for all leases, except for shortterm leases and leases of low-value assets. The Group recognizes lease liabilities to make lease payments and right-of-use assets representing the right to use the underlying assets.

*Lease Liabilities.* At the commencement date of the lease, the Group recognizes lease liabilities measured at the present value of lease payments to be made over the lease term. The lease payments include fixed payments (including in-substance fixed payments) less any lease incentives receivable, variable lease payments that depend on an index or a rate, and amounts expected to be paid under residual value guarantees. The lease payments also include the exercise price of a purchase option reasonably certain to be exercised by the Group and payments of penalties for terminating the lease, if the lease term reflects the Group exercising the option to terminate. Variable lease payments that do not depend on an index or a rate are recognized as expenses (unless they are incurred to produce inventories) in the period in which the event or condition that triggers the payment occurs.

In calculating the present value of lease payments, the Group uses its incremental borrowing rate at the lease commencement date because the interest rate implicit in the lease is not readily determinable. After the commencement date, the amount of lease liabilities is increased to reflect the accretion of interest and reduced for the lease payments made. In addition, the carrying amount of lease liabilities is remeasured if there is a modification, a change in the lease term, a change in the lease payments (e.g., changes to future payments resulting from a change in an index or rate used to determine such lease payments) or a change in the assessment of an option to purchase the underlying asset.

*Short-term Leases and Leases with Low-value Assets.* The Group applies the short-term lease recognition exemption to its short-term leases of equipment (i.e., those leases that have a lease term of 12 months or less from the commencement date and do not contain a purchase option). It also applies the lease of low-value assets recognition exemption to leases of equipment that are considered to be low value. Lease payments on short-term leases and leases of low-value assets are recognized as expense on a straight-line basis over the lease term.



## Group as a Lessee Prior to Adoption of PFRS 16

Leases in which the Group does not transfer substantially all the risks and benefits of ownership of an asset are classified as operating leases. Initial direct costs incurred in negotiating an operating lease are added to the carrying amount of the leased asset and recognized over the lease term on the same bases as lease income. Operating lease payments are recognized as expense in the consolidated statement of comprehensive income or capitalized in the consolidated statement of financial position (in case of leases directly related to construction) on a straight-line basis over the lease term.

## Equity

When the Parent Company issues its par value shares, the proceeds shall be credited to the "Capital stock" account in the consolidated statement of financial position to the extent of the par value, with any excess being reflected as "Additional paid-in-capital" account in the consolidated statement of financial position. Incremental costs directly attributable to the issuance of new shares are shown in equity as a deduction from proceeds, net of tax.

Other equity adjustments represent the difference between the fair value of the consideration and the book value of the shares sold of the non-controlling interests.

Retained earnings represent the Group's accumulated earnings, net of dividends declared. This includes the accumulated equity in undistributed earnings of the consolidated subsidiaries which are not available for dividends until declared by the subsidiaries.

#### **Treasury Shares**

Acquisitions of treasury shares are recorded at cost. Own equity instruments which are reacquired are deducted from equity. No gain or loss is recognized in the consolidated statement of comprehensive income on the purchase, sale, issuance or the cancellation of the Parent Company's own equity instruments.

#### Share-based Payment Transactions

Employees (including directors) of the Parent Company receive remuneration in the form of sharebased payment transactions, whereby employees render services as consideration for equity instruments (equity-settled transactions).

*Equity-settled Transactions.* The cost of equity-settled transactions with employees is measured by reference to the fair value of the stock options at the date the option is granted. The fair value is determined using Binomial Pricing Model. In valuing equity-settled transactions, no account is taken of any performance conditions, other than the conditions linked to the price of the shares of the Parent Company ("market conditions"), if applicable.

The cost of equity-settled transactions is recognized in profit or loss with a corresponding increase in "Share-based payments" account in equity, over the period in which the performance and/or service conditions are fulfilled.

The cumulative expense recognized for equity-settled transactions at each reporting date until the vesting date reflects the extent to which the vesting period has expired and the Parent Company's best estimate of the number of equity instruments that will ultimately vest at that date. The cost of share-based payment is recognized in the consolidated statement of comprehensive income as part of "Personnel expenses" account under "General and administrative expenses" account.

No expense is recognized for awards that do not ultimately vest.

When the terms of an equity-settled transaction award are modified, the minimum expense recognized is the expense as if the terms had not been modified, if the original terms of the award are met. An additional expense is recognized for any modification that increases the total fair value of the share-based payment transaction, or is otherwise beneficial to the employee as measured at the date of modification.

When an equity-settled award is cancelled with payment, it is treated as if it vested on the date of cancellation, and any expense not yet recognized for the award is recognized immediately. This includes any award where non-vesting conditions within the control of either the entity or the employee are not met. However, if a new award is substituted for the cancelled award, and designated as a replacement award on the date that it is granted, the cancelled and new awards are treated as if they were a modification of the original award, as described in the previous paragraph.

The dilutive effect of outstanding options is reflected as additional share dilution in the computation of diluted earnings per share.

#### Pension Costs and Other Employee Benefits

The Group has a funded, noncontributory defined benefit pension plan covering all regular and permanent employees. The cost of providing benefits under the defined benefit plan is determined using the projected unit credit actuarial valuation method.

*Defined Benefit Plans*. The net defined benefit liability or asset is the aggregate of the present value of the defined benefit obligation at the end of the reporting period reduced by the fair value of plan assets (if any), adjusted for any effect of limiting a net defined benefit asset to the asset ceiling. The asset ceiling is the present value of any economic benefits available in the form of refunds from the plan or reductions in future contributions to the plan.

Defined benefit costs comprise the following:

- Service cost
- Net interest on the net defined benefit obligation or asset
- Remeasurements of net defined benefit obligation or asset

Service costs which include current service costs, past service costs and gains or losses on nonroutine settlements are recognized as part of general and administrative and selling expenses in the consolidated statement of comprehensive income. Past service costs are recognized when plan amendment or curtailment occurs.

Net interest on the net defined benefit obligation or asset is the change during the period in the net defined benefit obligation or asset that arises from the passage of time which is determined by applying the discount rate based on government bonds to the net defined benefit liability or asset. Net interest on the net defined benefit obligation or asset is recognized under general and administrative expenses in the consolidated statement of comprehensive income.

Remeasurements comprising actuarial gains and losses, return on plan assets and any change in the effect of the asset ceiling (excluding net interest on defined benefit obligation) are recognized immediately in other comprehensive income in the period in which they arise. Remeasurements are not reclassified to profit or loss in subsequent periods. Remeasurements recognized in other comprehensive income are closed to retained earnings at the end of every reporting period.



Plan assets are assets that are held by a long-term employee benefit fund. Fair value of plan assets is based on market price information. When no market price is available, the fair value of plan assets is estimated by discounting expected future cash flows using a discount rate that reflects both the risk associated with the plan assets and the maturity or expected disposal date of those assets (or, if they have no maturity, the expected period until the settlement of the related obligations).

The Group's right to be reimbursed of some or all of the expenditure required to settle a defined benefit obligation is recognized as a separate asset at fair value when and only when reimbursement is virtually certain.

*Employee Leave Entitlement*. Employee entitlements to annual leave are recognized as a liability when they are accrued to the employees. The undiscounted liability for leave expected to be settled wholly before 12 months after the end of the annual reporting period is recognized for services rendered by employees up to the end of the reporting period. Employee entitlements beyond 12 months are recognized as part of the noncurrent portion of other employee benefits liability.

## Income Tax

*Current Income Tax.* Current income tax assets and liabilities for the current period are measured at the amount expected to be recovered from or paid to the taxation authority. The tax rates and tax laws used to compute the amount are those that are enacted or substantively enacted at the financial reporting date. Current income tax relating to items recognized directly in equity is recognized in equity and not in the consolidated statement of comprehensive income.

*Deferred Tax.* Deferred tax is provided using the liability method on temporary differences between the tax bases of assets and liabilities and their carrying amounts for financial reporting purposes at the financial reporting date.

Deferred tax liabilities are recognized for all taxable temporary differences. Deferred tax assets are recognized for all deductible temporary differences and carryforward benefits of unused net operating loss carryover (NOLCO) and excess of minimum corporate income tax (MCIT) over regular corporate income tax (RCIT) to the extent that it is probable that taxable profit will be available against which the deductible temporary differences and carryforward benefits of unused NOLCO and excess of MCIT over RCIT can be utilized. Deferred tax assets and liabilities, however, are not recognized when the deductible and taxable temporary differences arise from the initial recognition of an asset or liability in a transaction that is not a business combination and, at the time of the transaction, affects neither the accounting profit nor taxable profit or loss.

The carrying amount of deferred tax assets is reviewed at each financial reporting date and reduced to the extent that it is no longer probable that sufficient future taxable profit will be available to allow all or part of the deferred tax assets to be utilized. Unrecognized deferred tax assets are reassessed at each financial reporting date and are recognized to the extent that it has become probable that future taxable profit will allow the deferred tax assets to be recovered.

Deferred tax assets and liabilities are measured at the tax rates that are expected to apply in the year when the asset is realized or the liability is settled, based on tax rates (and tax laws) that have been enacted or substantively enacted at the financial reporting date.

Deferred income tax relating to items recognized outside profit or loss is recognized outside profit or loss. Deferred tax items are recognized in correlation to the underlying transaction either in other comprehensive income or directly in equity. Deferred tax on share-based payments is recognized directly in equity.



Deferred tax assets and deferred tax liabilities are offset, if a legally enforceable right exists to offset current tax assets against current tax liabilities and the deferred taxes relate to the same taxable entity and the same taxation authority.

## Value-added Tax (VAT)

Revenues, expenses and assets are recognized net of the amount of VAT except: where the VAT incurred on a purchase of assets or services is not recoverable from the tax authority, in which case the sales tax is recognized as part of the cost of acquisition of the asset or as part of the expense item as applicable; and receivables and payables that are stated with the amount of VAT included.

The net amount of VAT recoverable from and payable to the tax authority is included as part of "Other current assets" and "Trade and other payables" accounts in the consolidated statement of financial position. Deferred output VAT, however, is shown separately under "Trade and other payables" account in the consolidated statement of financial position.

Deferred input VAT relating to the unpaid portion of the acquisition cost of the asset expected to be settled beyond the succeeding year is recognized under "Other noncurrent assets" account in the consolidated statement of financial position.

## Foreign Currency-Denominated Transactions

The consolidated financial statements are presented in Philippine peso, which is the Group's functional and presentation currency. Transactions in foreign currencies are initially recorded at the functional currency rate at the date of the transaction. Monetary assets and liabilities denominated in foreign currencies are retranslated at the functional currency rate of exchange ruling at the financial reporting date. Non-monetary items that are measured in terms of historical cost in a foreign currency are translated using the exchange rates as at the dates of the initial transactions. Non-monetary items measured at fair value in a foreign currency are translated using the exchange rates at the date when the fair value was determined.

#### Borrowing Costs

Borrowing costs directly attributable to the acquisition or construction of an asset that necessarily takes a substantial period of time to get ready for its intended use are capitalized as part of the cost of the respective assets (included in "Property and equipment" and "Investment properties" accounts in the consolidated statement of financial position). Capitalization ceases when pre-selling of real estate inventories under construction commences. All other borrowing costs are expensed in the period in which they occur. Borrowing costs consist of interest and other costs that an entity incurs in connection with the borrowing of funds.

The interest capitalized is calculated using the Group's weighted average cost of borrowings after adjusting for borrowings associated with specific developments. Where borrowings are associated with specific developments, the amounts capitalized is the gross interest incurred on those borrowings less any investment income arising on their temporary investment.

The capitalization of finance costs is suspended if there are prolonged periods when development activity is interrupted. Interest is also capitalized on the purchase cost of a site of property acquired specifically for redevelopment but only where activities necessary to prepare the asset for redevelopment are in progress.

#### Provisions

Provisions are recognized when the Group has a present obligation (legal or constructive) as a result of a past event, it is probable that an outflow of resources embodying the economic benefits will be required to settle the obligation and a reliable estimate can be made of the amount of the obligation. When the Group expects a provision to be reimbursed, such as under an insurance contract, the reimbursement is recognized as a separate asset but only when the reimbursement is virtually certain.



If the effect of the time value of money is material, provisions are determined by discounting the expected future cash flows at a pre-tax rate that reflects current market assessments of the time value of money and, where appropriate, the risks specific to the liability. Where discounting is used, the increase in the provision due to the passage of time is recognized as an interest expense.

#### Contingencies

Contingent liabilities are not recognized in the consolidated financial statements. They are disclosed in the notes to consolidated financial statements unless the possibility of an outflow of resources embodying economic benefits is remote. Contingent assets are not recognized in the consolidated financial statements but are disclosed in notes to the consolidated financial statements when an inflow of economic benefits is probable.

#### Events after the Reporting Period

Post-year-end events that provide additional information about the Group's financial position at the financial reporting date (adjusting events) are reflected in the consolidated financial statements. Post-year-end events that are not adjusting events are disclosed in the notes to the consolidated financial statements when material.

#### Basic/Diluted Earnings Per Share

Basic earnings per share is calculated by dividing the net income attributable to equity holders of the Parent Company by the weighted average number of common shares issued and outstanding.

Diluted earnings per share attributable to equity holders of the Parent Company is calculated in the same manner assuming that, the weighted average number of common shares outstanding is adjusted for potential common shares from the assumed exercise of convertible stock options. Outstanding convertible stock options will have a dilutive effect only when the average market price of the underlying common shares during the year exceeds the exercise price of the option. Where the outstanding convertible stock options have no dilutive effect, diluted earnings per share is the same as basic earnings per share attributable to equity holders of the Parent Company.

## Segment Reporting

The Group's operating businesses are organized and managed separately into three business activities. Such business segments are the bases upon which the Group reports its operating segment information. The Group operates in one geographical area where it derives its revenue. Financial information on segment reporting is presented in Note 33.

## 5. Significant Accounting Judgments, Estimates and Assumptions

The preparation of the accompanying consolidated financial statements requires management to make judgments, estimates and assumptions that affect amounts reported in the consolidated financial statements and related notes at the end of the reporting period. However, uncertainty about these assumptions and estimates could result in outcomes that require a material adjustment to the carrying amount of the asset and liability affected in future periods.

#### Judgments

In the process of applying the Group's accounting policies, management has made the following judgments, which have the most significant effect on the amounts recognized in the consolidated financial statements:



*Determination of Business Models.* The Group determines its business model at the level that best reflects how it manages groupings of financial assets to achieve its business objective. The Group's business model is not assessed on an instrument-by-instrument basis, but at a higher level of aggregated portfolios and is based on observable factors such as:

- How the performance of the business model and the financial assets held within that business model are evaluated and reported to the entity's key management personnel;
- The risks that affect the performance of the business model (and the financial assets held within that business model) and, in particular, the way those risks are managed; and
- The expected frequency, value and timing of sales are also important aspects of the Group's assessment.

The business model assessment is based on reasonably expected scenarios without taking 'worst case' or 'stress case' scenarios into account. If cash flows after initial recognition are realized in a way that is different from the Group's original expectations, the Group does not change the classification of the remaining financial assets held in that business model, but incorporates such information when assessing newly originated or newly purchased financial assets going forward.

*Definition of Default and Credit-impaired Financial Assets.* The Group defines a financial instrument as in default, which is fully aligned with the definition of credit-impaired, when it meets one or more of the following criteria:

- Quantitative criteria
  - Installment contracts receivable
    - For individual customers upon issuance of Final Notice of Cancellation ("FNOC") when monthly payments are 90 days past due
    - For corporate customers when monthly payments are 30 days past due, and upon issuance of FNOC.
- *Qualitative criteria*

The customer meets unlikeliness to pay criteria, which indicates the customer is in significant financial difficulty. These are instances where:

- a. The customer is experiencing financial difficulty or is insolvent
- b. The customer is in breach of financial covenant(s)
- c. An active market for that financial assets has disappeared because of financial difficulties
- d. Concessions have been granted by the Group, for economic or contractual reasons relating to the customer's financial difficulty
- e. It is becoming probable that the customer will enter bankruptcy or other financial reorganization

The criteria above have been applied to the financial instruments held by the Group and are consistent with the definition of default used for internal credit risk management purposes. The default definition has been applied consistently to model the Probability of Default (PD), Loss Given Default (LGD) and Exposure at Default (EAD) throughout the Group's expected loss calculation.

*Significant Increase in Credit Risk.* The criteria for determining whether credit risk has increased significantly vary by portfolio and include quantitative changes in PDs and qualitative factors.

The Group's cash and cash equivalents and accounts receivable are graded in the top investment category by globally recognized credit rating agencies such as S&P, Moody's and Fitch and, therefore, are considered to be low credit risk investments. It is the Group's policy to measure ECLs



on such instruments on a 12-month basis. However, when there has been a significant increase in credit risk since origination, the allowance will be based on the lifetime ECL. The Group uses the ratings from these credit rating agencies both to determine whether the debt instrument has significantly increased in credit risk and to estimate ECLs

Using its expert credit judgment and, where possible, relevant historical experience, the Group may determine that an exposure has undergone a significant increase in credit risk based on particular qualitative indicators that it considers are indicative of such and whose effect may not other otherwise be fully reflected in its quantitative analysis on a timely basis.

The Group monitors the effectiveness of the criteria used to identify significant increases in credit risk by regular reviews to confirm that:

- the criteria are capable of identifying significant increase in credit risk before an exposure is in default;
- the criteria do not align with the point in time when an asset falls below an investment grade; and
- there is no unwarranted volatility in loss allowance from transfers between 12-month PD (stage 1) and lifetime PD (stage 2).

*Existence of a Contract.* The Group's primary document for a contract with a customer is a signed contract to sell. It has determined, however, that in cases wherein contract to sell are not signed by both parties, the combination of its other signed documentation such as reservation agreement, official receipts, quotations sheets and other documents, would contain all the criteria to qualify as contract with the customer under PFRS 15.

In addition, part of the assessment process of the Group before revenue recognition is to assess the probability that the Group will collect the consideration to which it will be entitled in exchange for the real estate property that will be transferred to the customer. In evaluating whether collectability of an amount of consideration is probable, an entity considers the significance of the customer's initial payments in relation to the total contract price. Collectability is also assessed by considering factors such as past history customer, age and pricing of the property. Management regularly evaluates the historical cancellations and back-outs if it would still support its current threshold of customers' equity before commencing revenue recognition.

*Revenue Recognition Method, Measure of Progress and Timing of Revenue Recognition.* The Group concluded that revenue for real estate sales is to be recognized over time because (a) the Group's performance does not create an asset with an alternative use and; (b) the Group has an enforceable right to payment for performance completed to date. The promised property is specifically identified in the contract and the contractual restriction on the Group's ability to direct the promised property for another use is substantive. This is because the property promised to the customer is not interchangeable with other properties without breaching the contract and without incurring significant costs that otherwise would not have been incurred in relation to that contract. In addition, under the current legal framework, the customer is contractually obliged to make payments to the developer up to the performance completed to date.

The Group has determined that output method used in measuring the progress of the performance obligation faithfully depicts the Group's performance in transferring control of real estate development to the customers.

The Group concluded that rooms, cinema and other revenues are to be recognized at a point in time because the Group has a right to payment for the service once the customer obtains the ability to direct the use of, and obtain substantially all of the remaining benefits from, the asset in exchange.



Revenue from sale of real estate recognized over time amounted to P10,825.3 million and P11,360.4 million in 2019 and 2018, respectively, while room, cinema and other revenues recognized at a point in time amounted to P1,318.2 million and P1,043.8 million in 2019 and 2018, respectively (see Note 21).

*Identifying Performance Obligation.* The Group has contracts to sell covering the sale of condominium unit and parking lot. The Group concluded that there is one performance obligation in these contracts because, the developer has the obligation to deliver the condominium unit and parking lot duly constructed in a specific lot and fully integrated into the serviced land in accordance with the approved plan. Included also in this performance obligation is the Group's service is to transfer the title of the real estate unit to the customer.

*Operating Lease Commitments (Group as a Lessor).* The Group has entered into commercial property leases on its investment property portfolio. The Group has determined, based on an evaluation of the terms and conditions of the arrangements, that it retains all the significant risks and rewards of ownership of these properties, which are leased out under operating lease arrangements.

Lease income earned from investment properties amounted to  $\mathbb{P}1,845.2$  million,  $\mathbb{P}1,499.1$  million and  $\mathbb{P}1,007.0$  million in 2019, 2018 and 2017, respectively (see Note 11).

*Interest in a Joint Venture.* Management has assessed that it has joint control in its joint venture agreement with Meralco and both parties have rights to the net assets of the arrangement. Under the Joint Venture Agreement, each party's share in any proceeds, profits, losses, and other economic value derived under the Joint Venture as well as any economic benefits and losses derived from the utilization of the access ways and open spaces of the joint venture property shall be proportional to the respective financial contributions made by each party (see Note 13).

*Interest in an Associate.* The Parent Company owns 14.7% as at December 31, 2018. The contractual arrangement relative to the JV Agreement with Carmelray shareholders does not give two or more of those parties joint control over the arrangement. Joint control is the contractually agreed sharing of control of an arrangement, which exists only when decisions about the relevant activities require the unanimous consent of the parties sharing control. However, considering the percentage shareholdings of each party to the JVA and the agreement on quorum and voting, multiple combinations of parties could collectively control the arrangement.

PAS 28 provides that if an investor holds, directly or indirectly, less than 20.00% of the voting power of the investee, it is presumed that the investor does not have significant influence, unless such influence can be clearly demonstrated. Hence, the Parent Company's management has assessed that it has significant influence in its joint venture agreement with Carmelray shareholders as the Parent Company has representation in the BOD of the joint venture company, participation in the policy-making processes and provision of essential technical information as the sole project developer and marketing and sales agent (see Note 13).

*Contingencies.* The Group is currently involved in various legal proceedings. The estimate of the probable costs for the resolution of these claims has been developed in consultation with outside counsel handling the defense in these matters and is based upon an analysis of potential results. The Group currently does not believe these proceedings will have a material effect on the financial position and results of operations. It is possible, however, that future results of operations could be materially affected by changes in the estimates or in the effectiveness of the strategies relating to these proceedings (see Note 29). No provision for contingencies was recognized in 2019, 2018 and 2017.



## Estimates and Assumptions

The key assumptions concerning the future and other key sources of estimation uncertainty at the financial reporting date, that have a significant risk of causing a material adjustment to the carrying amounts of assets and liabilities within the next financial year are discussed below. The Group based its assumptions and estimates on parameters available when the consolidated financial statements were prepared. Existing circumstances and assumptions about future developments, however, may change due to market changes or circumstances arising beyond the control of the Group. Such changes are reflected in the assumptions when they occur.

*Purchase Price Allocation in Business Combinations and Acquisition of Associate and Goodwill.* The Group accounts for the acquired businesses using the acquisition method which requires extensive use of accounting judgments and estimates to allocate the purchase price to the fair market values of the acquiree's identifiable assets and liabilities and contingent liabilities, if any, at the acquisition date. Any difference in the purchase price and the fair values of the net assets acquired is recorded as either goodwill, a separate account in the consolidated statement of financial position, or gain on bargain purchase in the consolidated statement of comprehensive income. Thus, the numerous judgments made in estimating the fair value to be assigned to the acquiree's assets and liabilities can materially affect the Group's financial position and performance.

The Group's acquisition of a subsidiary has resulted in recognition of gain on bargain purchase amounting to ₱191.1 million for the year ended December 31, 2019 (see Note 6).

### Estimates upon Adoption of PFRS 9

*Measurement of Expected Credit Losses.* ECLs are derived from unbiased and probability-weighted estimates of expected loss, and are measured as follows:

- *Financial assets that are not credit-impaired at the reporting date:* as the present value of all cash shortfalls over the expected life of the financial asset discounted by the effective interest rate. The cash shortfall is the difference between the cash flows due to the Group in accordance with the contract and the cash flows that the Group expects to receive.
- *Financial assets that are credit-impaired at the reporting date:* as the difference between the gross carrying amount and the present value of estimated future cash flows discounted by the effective interest rate.

Except for installment contracts receivable, the Group uses low credit risk operational simplification to identify whether the credit risk of financial assets has significantly increased.

*Inputs, Assumptions and Estimation Techniques.* The ECL is measured on either a 12-month or lifetime basis depending on whether a significant increase in credit risk has occurred since initial recognition or whether an asset is considered to be credit-impaired. Expected credit losses are the discounted product of the Probability of Default (PD), Loss Given Default (LGD), and Exposure at Default (EAD), defined as follows:

• Probability of default

The PD represents the likelihood of a customer defaulting on its financial obligation, either over the next 12 months, or over the remaining life of the obligation. PD estimates are estimates at a certain date, which are calculated based on statistical rating models, and assessed using rating tools tailored to the various categories of counterparties and exposures. These statistical models are based on internally compiled data comprising both quantitative and qualitative factors. Where it is available, market data may also be used to derive the PD for large corporate



counterparties. If a counterparty or exposure migrates between rating classes, then this will lead to a change in the estimate of the associated PD. PDs are estimated considering the contractual maturities of exposures and estimated prepayment rates.

The 12-months and lifetime PD represent the expected point-in-time probability of a default over the next 12 months and remaining lifetime of the financial instrument, respectively, based on conditions existing at the balance sheet date and future economic conditions that affect credit risk.

• Loss given default

Loss Given Default represents the Group's expectation of the extent of loss on a defaulted exposure, taking into account the mitigating effect of collateral, its expected value when realized and the time value of money. LGD varies by type of counterparty, type of seniority of claim and availability of collateral or other credit support. LGD is expressed as a percentage loss per unit of exposure at the time of default (EAD). LGD is calculated on a 12-month or lifetime basis, where 12-month LGD is the percentage of loss expected to be made if the default occurs in the next 12 months and lifetime LGD is the percentage of loss expected to be made if the default occurs over the remaining expected lifetime of the loan.

• Exposure at default

EAD is based on the amounts the Group expects to be owed at the time of default, over the next 12 months or over the remaining lifetime. For example, for a revolving commitment, the Group includes the current drawn balance plus any further amount that is expected to be drawn up to the current contractual limit by the time of default, should it occur.

The ECL is determined by projecting the PD, LGD, and EAD for each future month and for each individual exposure or collective segment. These three components are multiplied together and adjusted for the likelihood of survival (i.e. the exposure has not prepaid or defaulted in an earlier month). This effectively calculates an ECL for each future month, which is then discounted back to the reporting date and summed. The discount rate used in the ECL calculation is the original effective interest rate or the customer's borrowing rates.

The lifetime PD is developed by applying a maturity profile to the current 12-month PD. The maturity profile looks at how defaults develop on a portfolio from the point of initial recognition throughout the lifetime of the loans. The maturity profile is based on historical observed data and is assumed to be the same across all assets within a portfolio. This is supported by historical analysis.

The 12-month and lifetime EADs are determined based on the contractual repayments owed by the customer. Early repayment/refinance assumptions, when allowed, are also incorporated into the calculation.

The 12-month and lifetime LGDs are determined based on the factors which impact the recoveries made post default. These vary by project and by completion status.

*General Approach for Cash and Cash Equivalents.* The Group recognizes a loss allowance based on either 12-month ECLs or lifetime ECLs, depending on whether there has been a significant increase in credit risk on the financial instrument since initial recognition. The changes in the loss allowance balance are recognized in profit or loss as an impairment gain or loss. The Group uses external credit rating approach to calculate ECL for cash and cash equivalents, accounts receivable and receivable from ultimate parent. This approach leverages on available market data (i.e., S&P and Moody's and Fitch credit ratings for default rates). S&P, Moody's, Fitch and Reuters are reliable market data sources that provide default and recovery rate data. This information is widely used by investors and stakeholders in decision-making in terms of investment, credit activities, etc.



*Simplified Approach for Installment Contracts Receivable.* The Group uses vintage analysis to calculate ECLs for installment contracts receivable. The PD rates using vintage analysis are based on default counts of contract issuances in a given period for groupings of various customer segments that have similar loss patterns (i.e., individual, and corporate).

The vintage analysis is initially based on the Group's historical observed default rates. The Group will calibrate the matrices to adjust the historical credit loss experience with forward-looking information. For instance, if forecast economic conditions (i.e., CPI) are expected to deteriorate over the next year which can lead to an increased number of defaults in the real estate sector, the historical default rates are adjusted. At every reporting date, the historical observed default rates are updated and changes in the forward-looking estimates are analyzed.

The assessment of the relationship between historical observed default rates, forecast economic conditions and ECLs is a significant estimate. The amount of ECLs is sensitive to changes in circumstances and of forecast economic conditions. The Group's historical credit loss experience and forecast of economic conditions may also not be representative of customer's actual default in the future.

There have been no significant changes in estimation techniques or significant assumptions made during the reporting period.

*Incorporation of Forward-looking Information*. The Group incorporates forward-looking information into both its assessment of whether the credit risk of an instrument has increased significantly since its initial recognition and its measurement of ECL.

The Group considers a range of relevant forward-looking macro-economic assumptions for the determination of unbiased general industry adjustments and any related specific industry adjustments that support the calculation of ECLs. Based on the Group's evaluation and assessment and after taking into consideration external actual and forecast information, the Group formulates a 'base case' view of the future direction of relevant economic variables as well as a representative range of other possible forecast scenarios. This process involves developing two or more additional economic scenarios and considering the relative probabilities of each outcome. External information includes economic data and forecasts published by governmental bodies, monetary authorities and selected private-sector and academic institutions.

The base case represents a most-likely outcome and is aligned with information used by the Group for other purposes such as strategic planning and budgeting. The other scenarios represent more optimistic and more pessimistic outcomes. Periodically, the Group carries out stress testing of more extreme shocks to calibrate its determination of these other representative scenarios.

The Group has identified and documented key drivers of credit risk and credit losses of each portfolio of financial instruments and, using an analysis of historical data, has estimated relationships between macro-economic variables and credit risk and credit losses.

Predicted relationship between the key indicators and default and loss rates on various portfolios of financial assets have been developed based on analyzing historical data over the past one year and three months. The methodologies and assumptions including any forecasts of future economic conditions are reviewed regularly.

The Group has not identified any uncertain event that it has assessed to be relevant to the risk of default occurring but where it is not able to estimate the impact on ECL due to lack of reasonable and supportable information.



*Grouping of Instruments for Losses Measured on Collective Basis.* For expected credit loss provisions modelled on a collective basis, a grouping of exposures is performed on the basis of shared risk characteristics, such that risk exposures within a group are homogenous. In performing this grouping, there must be sufficient information for the Group to be statistically credible. Where sufficient information is not available internally, the Group has considered benchmarking internal/external supplementary data to use for modelling purposes.

The Group grouped its installment contracts receivable for collective measurement into (i) individuals and (ii) corporate customers. No impairment losses were recognized in 2019 and 2018.

Exposures that have not deteriorated significantly since origination, or where the deterioration remains within the Group's investment grade criteria are considered to have a low credit risk. The provision for credit losses for these financial assets is based on a 12-month ECL. The low credit risk exemption has been applied on debt investments that meet the investment grade criteria of the Group in accordance with externally available ratings.

*Revenue and Cost Recognition (prior to PFRS 15 adoption).* The Group's revenue recognition policies require management to make use of estimates and assumptions that may affect the reported amounts of revenue and costs. This is generally driven by the buyer's commitment to pay and percentage of completion.

The Group's revenue from sale of real estate is recognized using the percentage-of-completion method. This is measured principally on the basis of the estimated completion of a physical proportion of the contract work, and by reference to the actual costs incurred to date over the estimated total costs of the project.

The Group has set a certain percentage of collection over the total selling price in demonstrating the buyer's commitment to pay. The percentage is representative of the buyer's substantial investment that gives the buyer a stake in the project sufficient that the risk of loss through default motivates the buyer to honor its obligation to the Group.

In addition, the Group's project development costs used in the computation of the cost of real estate sold are based on estimated cost components determined by the Group's project development engineers. There is no assurance that such use of estimates may not result to material adjustments in future periods.

Revenue from sale of real estate and cost of real estate sold amounted to P10,777.6 million and P8,156.7 million, respectively, in 2017.

*Impairment of Financial Assets prior to PFRS 9 Adoption.* The Group maintains allowance for doubtful accounts at a level considered adequate to provide for potential uncollectible trade receivables. The level of this allowance is evaluated by management based on the results of the specific and collective assessments of impairment of financial assets, considering the Group's collection experience and other factors that affect the collectability of the accounts. These factors include, but are not limited to, the length of the Group's relationship with the customers, the customers' payment behavior and known market factors. The amount and timing of recorded expenses for any period would therefore differ depending on the judgments and estimates made for each year.

Provision for doubtful accounts amounted to P0.06 million in 2017.

*Fair Value of Financial Assets and Financial Liabilities.* Entities are required to disclose for each class of financial assets and liabilities the fair value of that class of assets and liabilities in a way that permits it to be compared with the corresponding carrying amount in the consolidated statement of financial position, which requires the use of accounting judgment and estimates. While significant components of fair value measurement are determined using verifiable objective evidence (i.e., foreign exchange rates and interest rates), the timing and amount of changes in fair value would differ with the valuation methodology used. Any change in the fair value of these financial assets and liabilities would affect the disclosures made by management. The fair values of the Group's financial assets and liabilities are set out in Note 31.

*Evaluation of Net Realizable Value of Real Estate Inventories.* Real estate inventories are carried at the lower of cost or NRV. The carrying value of real estate inventories are adjusted when the NRV becomes lower than cost due to changes in estimated selling prices less cost to sell. Real estate inventories, stated at cost, amounted to P12,017.1 million and P10,486.7 million as at December 31, 2019 and 2018, respectively (see Note 9).

*Estimating Useful Lives of Investment Properties and Property and Equipment.* The useful life of each of the Group's investment properties and property and equipment is estimated based on the period over which the asset is expected to be available for use. Such estimation is based on a collective assessment of industry practice, internal technical evaluation and experience with similar assets. The estimated useful life of each asset is reviewed periodically and updated if expectations differ from previous estimates due to physical wear and tear, technical or commercial obsolescence and legal or other limits on the use of the asset. It is possible, however, that future results of operations could be materially affected by changes in the amounts and timing of recorded expenses brought about by changes in the factors mentioned above. A reduction in the estimated useful life of any items of property and equipment, and investment properties would increase the recorded depreciation expense and decrease investment properties and property and equipment accounts.

There were no changes in the estimated useful lives of investment properties and property and equipment in 2019, 2018 and 2017.

Investment properties, net of accumulated depreciation, (excluding land and investment properties in progress) amounted to P11,414.2 million and P9,747.2 million as at December 31, 2019 and 2018, respectively (see Note 11).

Property and equipment, net of accumulated depreciation and amortization, (excluding land and construction in progress) amounted to P2,013.0 million and P2,276.5 million as at December 31, 2019 and 2018, respectively (see Note 12).

*Impairment of Nonfinancial Assets.* PFRS requires that an impairment review be performed when certain impairment indicators are present. If any such indication exists, or when annual impairment testing for an asset is required, the Group makes an estimate of the asset's recoverable amount.

Determining the recoverable amounts of investment properties, investment in joint venture and property and equipment, which requires the determination of future cash flows expected to be generated from the continued use and ultimate disposition of such assets, requires the use of estimates and assumptions that can materially affect the consolidated financial statements. Future events could indicate that investment properties, investment in joint venture and property and equipment are impaired. Any resulting impairment loss could have a material adverse impact on the financial position and results of operations of the Group.



The preparation of estimated future cash flows involves significant judgment and estimations. While the Group believes that its assumptions are appropriate and reasonable, significant changes in these assumptions may materially affect its assessment of recoverable values and may lead to future additional impairment charges under PFRS.

Noncurrent assets that are subject to impairment testing when impairment indicators are present are as follows:

	2019	2018
Investment properties (see Note 11)	₽14,412,263	₽12,517,057
Property and equipment (see Note 12)	5,618,342	3,899,687
Investment in joint venture and associate (see Note 13)	2,943,581	3,357,375

The fair value of the investment properties amounted to P27.2 billion and P25.7 billion as at December 31, 2019 and 2018, respectively (see Note 11).

No impairment loss was recognized in 2019, 2018 and 2017.

*Deferred Tax Assets.* Management uses judgment in reviewing the carrying amount of deferred tax assets. The carrying amount of deferred tax assets is reviewed at each financial reporting date and reduced to the extent that it is no longer probable that sufficient taxable profit will be available to allow all or part of such deferred tax assets to be utilized. However, there is no assurance that sufficient taxable profit will be generated to allow all or part of the deferred tax assets to be utilized.

Deferred tax assets recognized in the consolidated statements of financial position amounted to  $\mathbb{P}45.9$  million and  $\mathbb{P}313.7$  million as at December 31, 2019 and 2018, respectively. Unrecognized deferred tax assets amounted to  $\mathbb{P}93.1$  million and  $\mathbb{P}25.4$  million as at December 31, 2019 and 2018, respectively (see Note 26).

*Pension Costs and Other Employee Benefits.* The determination of the Group's obligation and cost of pension and other employee benefits is dependent on the selection of certain assumptions used by actuaries in calculating such amounts. Those assumptions are described in Note 24 and include, among others, discount rate and expected rate of salary increase. Due to the complexity of the valuation and its long-term nature, a defined benefit obligation is highly sensitive to changes in these assumptions.

Pension liability and other employee benefits amounted to P287.9 million and P161.9 million as at December 31, 2019 and 2018, respectively. Since there is no minimum funding requirement, the resulting net asset or net liability recognized in the consolidated statements of financial position was determined as the lower of the surplus of the plan and the present value of the future service cost to the Group (see Note 25).

## 6. Business Combination and Non-controlling Interests

## a. RCDC

On August 8, 2018, the Parent Company entered into a Joint Venture Agreement with San Ramon Holdings, Inc., CVY Property Holdings, Inc. and various individuals (collectively "Carmelray shareholders") to develop the residential project in Canlubang, Laguna called "Rockwell South at Carmelray". Pursuant to the Agreement, RCDC was designated by the Parent Company and the Carmelray shareholders to handle the development of "Rockwell South at Carmelray" project. As at December 31, 2018, the Parent Company held 14.7% interest in RCDC, equivalent to 450,000 common shares (eventually converted into 44.1 million Class A redeemable preferred



shares and 900,000 common shares on May 27, 2019), and was accounted for as an investment in associate (see Note 13).

On November 20, 2019, the Parent Company subscribed to an additional 240.9 million Class A redeemable preferred shares, representing 37.6% of the total issued and outstanding shares of RCDC, for a total purchase price of ₱2,409.0 million, subject to SEC approval of RCDC's increase in authorized capital stock. On December 18, 2019, the SEC approval has been obtained and RCDC became Rockwell Land's subsidiary

As a result, the Parent Company's ownership interest in RCDC increased from 14.7% to 52.3% and the transaction was accounted for as a business combination using the acquisition method. Accordingly, the Parent Company's previously held interest of 14.7% was remeasured at acquisition date resulting in recognition of gain on remeasurement of P58.5 million in the 2019 consolidated statement of comprehensive income.

The provisional fair values and the corresponding carrying amounts of the identifiable assets and liabilities of RCDC at acquisition date are as follows:

	Provisional	
	Fair Value	Carrying Value
Cash and cash equivalents	₽1,080,634	₽1,080,634
Receivables and contract assets	2,215,644	2,215,644
Real estate inventories	3,120,964	2,543,464
Other current assets	126,271	126,271
Trade and other payables	440,701	440,701
Deferred tax liability (asset) - net	133,410	(39,840)
Net assets	5,969,402	5,565,152
Non-controlling interests (47.7% of fair value of	-	
net assets acquired)	(2,845,954)	
Fair value of previously held interest	(523,379)	
Gain on bargain purchase	(191,069)	
Consideration transferred	₽2,409,000	

The identifiable net assets included in the December 31, 2019 consolidated statement of financial position were based on a provisional assessment of their fair value while the Group sought an independent valuation for the real estate inventories of RCDC. The valuation had not been completed by June 25, 2020.

The receivables and contract assets have not been impaired and it is expected that the full contractual amounts can be collected.

The non-controlling interests were recognized as a proportion of the fair value of the identifiable net assets acquired.

Non-controlling interest in RCDC amounted to ₱2,846.0 million as at December 31, 2019.



RCDC did not contribute any revenues and net income to the 2019 consolidated revenues and consolidated net income of the Group. If the acquisition had taken place at the beginning of the year, RCDC's contributions to the 2019 consolidated revenue and consolidated net income would have been P363.3 million and P151.8 million, respectively. Transaction costs incurred for the acquisition amounted to P24.1 million which were recorded as part of "Taxes and licenses" included under "General and administrative expenses" account in the 2019 consolidated statement of comprehensive income (see Note 23).

The gain on bargain purchase was the result of the higher increase in the fair value of RCDC's real estate inventories as compared to the consideration transferred by the Parent Company.

As at and for the year ended December 31, 2019, RCDC's summarized financial information follows:

	Amount
Current assets	₽5,564,259
Noncurrent assets	441,594
Current liabilities	411,933
Noncurrent liabilities	2,048
Revenues	363,287
Total comprehensive income	97,818
Cash flows:	
Operating	(205,225)
Financing	835,774

## b. Rockwell Primaries South

On December 22, 2014, Rockwell Primaries entered into a Memorandum of Agreement with ATR Holdings, Inc. and Dragon Eagle International Limited for the joint and collective investment in and acquisition of all of the outstanding common shares of Maybank ATR Kim Eng Capital Partners, Inc. (Maybank ATR) in Rockwell Primaries South, the developer of East Bay Residences (East Bay) project. Rockwell Primaries acquired 1,860,000 common shares, equivalent to 60% ownership interest, through a Deed of Absolute Sale for a consideration of P591.1 million (initial consideration of P561.6 million plus payment of indemnity premium of P29.5 million). Initial payment representing 25% of the purchase price was made at closing date and the remaining 75% is payable over five years with 5% interest per annum (see Notes 5 and 9). The unpaid purchase price of P92.7 million as at December 31, 2018 is presented as part of "Notes payable" under "Interest-bearing loans and borrowings" account in the 2018 consolidated statement of financial position. The note payable was paid in full in 2019 (see Note 16).

On July 29, 2019, Rockwell Primaries, ATR Holdings, Inc. and Dragon Eagle International Limited entered into a Share Sale and Purchase Agreement wherein Rockwell Primaries will purchase the 1,240,000 common shares held by ATR Holdings, Inc. and Dragon Eagle International Limited, equivalent to 40% ownership interest, for a total consideration of ₱208.0 million. As a result, Rockwell Primaries South became a wholly owned subsidiary of Rockwell Primaries effective July 2019 and non-controlling interests was reduced by ₱249.2 million, representing the carrying value of non-controlling interests as of the date of additional acquisition. The difference between the consideration paid and carrying value of the non-controlling interest of ₱41.2 million, was credited to other equity adjustment. The total consideration was paid in full in 2019.

Non-controlling interest in Rockwell Primaries South amounted to  $\cancel{P}260.3$  million as at December 31, 2018.



c. Rock MFA

On July 14, 2017, the Parent Company entered into a Joint Venture Agreement with Mitsui Fudosan (Asia) Pte. Ltd. (Mitsui) to develop the residential component of its project in Quezon City called "The Arton by Rockwell". In accordance with the Agreement, Rock MFA was incorporated on August 22, 2017 by the Parent Company and Mitsui through SEAI Metro Manila One, Inc. (MFAP) to handle the development of "The Arton by Rockwell". As at December 31, 2019 and 2018, the Parent Company owns 80% interest in Rock MFA.

Non-controlling interest in Rock MFA amounted to ₱292.6 million and ₱287.5 million as at December 31, 2019 and 2018, respectively.

## 7. Cash and Cash Equivalents

This account consists of:

	2019	2018
Cash on hand and in banks	₽1,574,009	₽646,204
Short-term investments	4,131,853	1,409,276
	₽5,705,862	₽2,055,480

Cash in banks earn interest at the respective bank deposit rates. Short-term investments consist of peso and dollar-denominated placements made for varying periods of up to three months depending on the immediate cash requirements of the Group, and earn interest at the respective short-term investment rates.

Interest income earned from cash in banks and short-term investments amounted to P26.0 million, P5.0 million and P10.2 million in 2019, 2018 and 2017 respectively (see Note 22).

## 8. Trade and Other Receivables and Contract Assets

Trade and other receivables consist of:

	2019	2018
Trade receivables from:		
Sale of real estate (see Note 21)	₽4,367,513	₽3,677,506
Lease	234,784	378,403
Advances to officers and employees (see Note 28)	44,736	43,067
Others - net of allowance for doubtful accounts		
of ₽2.0 million in 2019 and 2018	175,524	163,316
	₽4,822,557	₽4,262,292

Trade receivables from sale of real estate lots consist of installment contract receivables from real estate customers. Installment contract receivables are collectible in equal monthly installments with terms typically up to five years for high-rise projects and up to three years for horizontal projects. These are noninterest-bearing and are carried at amortized cost. The fair value at initial recognition is derived using discounted cash flow model.



As of December 31, contract assets consist of:

2019	2018
₽6,873,196	₽11,034,645
6,278,211	5,158,949
₽13,151,407	₽16,193,594
	₽6,873,196 6,278,211

Contract assets represent excess of recognized revenues from contracts with real estate customers determined based on percentage of completion against amounts billed to customers. As at December 31, 2019, the movement in contract assets comprises of the reclassifications to installment contracts receivables from sale of real estate, and unbilled revenues recognized for the year amounting to ₱4,367.5 million and ₱13,151.4 million, respectively. As at December 31, 2018, the movement in contract assets is due to the reclassifications from current and noncurrent trade receivables from sale of real estate upon adoption of PFRS 15 as at January 1, 2018 and unbilled revenues recognized for the year amounting to ₱12,602.5 million and ₱3,591.1 million, respectively (see Note 21).

Interest income earned from sale of real estate amounted to  $\mathbb{P}1.7$  billion,  $\mathbb{P}1.8$  billion and  $\mathbb{P}1.5$  billion in 2019, 2018 and 2017, respectively (see Note 22). Unamortized uncarned interest on these receivables and contract assets amounted to  $\mathbb{P}2.5$  billion and  $\mathbb{P}3.2$  billion as at December 31, 2019 and 2018, respectively.

Movements of unearned interest on trade receivables from sale of real estate and contract assets follow:

	2019	2018
Trade receivables/contract assets at nominal amount	₽19,993,913	₽23,017,504
Less unearned interest:		
Balance at beginning of year	3,146,404	3,112,043
Unearned interest	980,621	1,803,792
Amortization (see Note 22)	(1,652,032)	(1,769,431)
Balance at end of year	2,474,993	3,146,404
Trade receivables/contract assets at discounted amount	₽17,518,920	₽19,871,100

Trade receivables and contract assets were subjected to impairment assessment in 2019 and 2018 using ECL model. No expected credit losses on trade receivables and contract assets were recognized in 2019 and 2018.

Trade receivables were collectively assessed for impairment in 2017. No impairment losses on trade receivables were recognized in 2017.

In 2019 and 2018, the Group entered into loan financing agreements with financial institutions whereby the Group assigned its installment contracts receivables on a with recourse basis. These receivables are used as collateral to secure the corresponding loans payable obtained. The Group still retains the assigned receivables in the trade receivables account and recognizes the proceeds from the loan availment as loans payable. As at December 31, 2019, the carrying value of installment contracts receivables and contract assets, and the corresponding loans payable amounted to P4,657.9 million and P5,420.1 million, respectively (see Note 16). As at December 31, 2018, the carrying value of installment contracts receivables and contract assets, and the corresponding loans payable amounted to payable amounted to P4,403.3 million and P4,496.1 million, respectively (see Note 16).



Trade receivables from lease represent short-term receivables from the "Power Plant" Mall tenants and from other commercial establishments on properties held for lease within the Rockwell Center, The Grove, The Rockwell Business Center (RBC) Sheridan, Santolan Town Plaza, 53 Benitez, The Arton Strip, The Vantage Gallery and East Bay Retail Row which are normally collectible within 30 days from billing date.

Advances to officers and employees mainly representing cash advances to be used for operations are noninterest-bearing and will be liquidated within one year.

Other receivables mainly consist of claims from contractors and receivable from various third parties. These are noninterest-bearing and are due and demandable.

There is no movement in the allowance for doubtful accounts on other receivables in 2019 and 2018.

## 9. Real Estate Inventories

This account consists of:

	2019	2018 (As restated - see Note 3)
Land and development costs:		
Rockwell South	₽3,120,964	₽-
The Arton	1,579,418	1,241,382
East Bay Residences (see Note 6)	1,167,581	1,448,641
Proscenium (see Note 17)	1,023,308	2,737,523
Mactan	826,461	1,261,177
Bacolod	361,249	_
Terreno South	357,725	_
32 Sanson	212,393	402,684
Stonewell	178,393	198,637
The Vantage	128,776	456,891
Edades Suites	7,638	128,150
Land held for future development and other		
developments costs	2,753,229	2,367,567
Condominium units for sale	299,925	244,054
	₽12,017,060	₽10,486,706



The rollforward analysis of this account follows:

		2018
		(As restated -
	2019	see Note 3)
At January 1, as previously reported	₽10,795,787	₽9,884,565
Add effect of adoption of:		
IFRIC Agenda Decision on Over Time Transfer		
of Constructed Goods (IAS 23, Borrowing		
Costs) for the Real Estate Industry		
(see Note 3)	(309,081)	(344,181)
At January 1, as restated	10,486,706	9,540,384
Cost of real estate sold (shown as part of "Cost of		
real estate" account in the consolidated		
statements of comprehensive income)	(7,327,049)	(7,769,076)
Effect of business combination (see Note 6)	3,120,964	_
Construction/development costs incurred		
(see Note 29)	5,440,607	6,993,401
Land acquired	1,247,949	1,721,997
Transfers to property and equipment		
(see Note 12)	(952,117)	_
Balance at end of year	₽12,017,060	₽10,486,706

Details related to on-going projects as at December 31 are as follows:

		Expected			
		Completion		Estimated Cost t	o Complete
Project	Structure and Location	Date	Construction Stage*	2019	2018
The Arton:					
West	Highrise condominium, Quezon City	2022	Superstructure	₽1,544,990	₽2,016,559
North	Highrise condominium, Quezon City	2023	Substructure	2,126,939	2,414,719
East Bay Residences:					
Fordham	Midrise condominium, Muntinlupa City	2021	Superstructure	650,217	1,027,797
Larsen	Midrise condominium, Muntinlupa City	2023	Site development	1,179,575	1,213,163
Rockwell South:					
Cluster 1	Residential lots, Laguna	2022	Land development	1,150,713	-
Cluster 2	Residential lots, Laguna	2022	Site development	425,320	-
Proscenium:			_		
Lorraine	Highrise condominium, Rockwell Center	2020	Superstructure	305,938	356,543
Residences	Highrise condominium, Rockwell Center	2022	Superstructure	2,188,780	2,240,195
32 Sanson Solihiya	Low rise condominium, Cebu City	2021	Superstructure	293,803	671,788
The Vantage			<u>^</u>		
West	Midrise condominium, Pasig City	2021	Superstructure	262,477	401,721
East	Midrise condominium, Pasig City	2021	Superstructure	285,559	456,016
Stonewell:			<u>^</u>		
Acacia	Low rise residential buildings, Batangas	2020	Superstructure	3,513	29,516
Royal Palms	Low rise residential buildings, Batangas	2022	Superstructure	214,323	-
Edades Suites	Highrise condominium, Rockwell Center	2020	Superstructure	360,586	672,484
Terreno South	Residential lots, Batangas	2022	Land development	37,260	-
				₽11,029,993	₽11,500,501

\*Construction stage as at December 31, 2019.

As at December 31, 2019 and 2018, land held for future development and other development costs mainly pertain to land acquisitions in Manila and certain provinces.

As at December 31, 2019 and 2018, advances to contractors, shown separately in the consolidated statements of financial position, mainly pertain to advances related to the development of various projects.

The cost of real estate inventories (i.e., land and development costs and condominium units for sale) consists of the costs of land and direct development costs incurred in connection to its development.



Total cash received from pre-selling activities amounted to P1,149.3 million and P788.0 million as at December 31, 2019 and 2018, respectively (see Notes 15, 18 and 21).

## 10. Other Current Assets

This account consists of:

	2019	2018
Creditable withholding tax	₽774,761	₽331,807
Prepaid costs (see Notes 17 and 21)	608,855	197,945
Input VAT	586,681	232,132
Refundable deposits	73,594	78,368
Supplies	16,230	29,802
Restricted cash (see Note 14)	15,416	400,000
Others	42,966	18,929
	₽2,118,503	₽1,288,983

Prepaid costs primarily pertain to costs to obtain a contract which consist of sales commission pertaining to real estate sold capitalized as deferred selling expense (see Note 21).

Refundable deposits mainly consist of security deposits and advance rent in accordance with lease agreement.

As at December 31, 2019, restricted cash represents funds in escrow intended for the payment of land acquired during the year. As at December 31, 2018, restricted cash represents funds in escrow initially intended as the Parent Company's contribution to the Joint Venture Agreement (JV Agreement) with Carmelray shareholders (see Note 13). Actual disbursement was made by the Parent Company from another bank account in December 2018. The escrow fund was released in January 2019 following the actual disbursement.

## 11. Investment Properties

The rollforward analysis of this account follows:

			2019		
	Land	Buildings and Improvements	Right-of-use Assets	Investment Properties in Progress	Total
At January 1, 2019, net of accumulated					
depreciation and amortization, as previously reported	₽2,622,994	₽9,747,215	₽-	₽146,848	₽12,517,057
Add effect of adoption of PFRS 16					
(see Note 3)	_	_	524,486	_	524,486
At January 1, 2019, net of accumulated					
depreciation and amortization, as restated	2,622,994	9,747,215	524,486	146,848	13,041,543
Additions:					
Land acquisition	154,160	-	-	-	154,160
Construction costs (see Note 29)	-	1,448,511	-	178,966	1,627,477
Reclassification	-	104,952	-	(104,952)	-
Depreciation and amortization (see Note 23)	_	(395,649)	(15,268)	_	(410,917)
At December 31, 2019, net of accumulated					
depreciation and amortization	₽2,777,154	₽10,905,029	₽509,218	₽220,862	₽14,412,263



			2019		
	Land	Buildings and Improvements	Right-of-use Assets	Investment Properties in Progress	Total
At January 1, 2019:					
Cost, as previously reported Add effect of adoption of	₽2,622,994	₽12,378,678	₽-	₽146,848	₽15,148,520
PFRS 16 (see Note 3)	-	_	524,486	-	524,486
Cost, as restated Accumulated depreciation and	2,622,994	12,378,678	524,486	146,848	15,673,006
amortization	-	(2,631,463)	-	-	(2,631,463)
Net carrying amount	₽2,622,994	₽9,747,215	₽524,486	₽146,848	₽13,041,543
At December 31, 2019:					
Cost	₽2,777,154	₽13,932,141	₽524,486	₽220,862	₽17,454,643
Accumulated depreciation and					
amortization	-	(3,027,112)	(15,268)	-	(3,042,380)
Net carrying amount	₽2,777,154	₽10,905,029	₽509,218	₽220,862	₽14,412,263

			2018	
			Investment	
		Buildings and	Properties in	
	Land	Improvements	Progress	Total
At January 1, 2018, net of accumulated depreciation				
and amortization	₽2,622,994	₽9,278,880	₽196,392	₽12,098,266
Construction costs (see Note 29)	_	646,605	146,848	793,453
Reclassification	_	196,392	(196,392)	_
Depreciation and amortization (see Note 23)	_	(374,662)	_	(374,662)
At December 31, 2018, net of accumulated		·		
depreciation and amortization	₽2,622,994	₽9,747,215	₽146,848	₽12,517,057

			2018	
			Investment	
		Buildings and	Properties in	
	Land	Improvements	Progress	Total
At January 1, 2018:				
Cost	₽2,622,994	₽11,535,681	₽196,392	₽14,355,067
Accumulated depreciation and amortization	_	(2,256,801)	_	(2,256,801)
Net carrying amount	₽2,622,994	₽9,278,880	₽196,392	₽12,098,266
At December 31, 2018:				
Cost	₽2,622,994	₽12,378,678	₽146,848	₽15,148,520
Accumulated depreciation and amortization	_	(2,631,463)	_	(2,631,463)
Net carrying amount	₽2,622,994	₽9,747,215	₽146,848	₽12,517,057

Investment properties are carried at cost. Investment properties consist of the "Power Plant" Mall ( $\clubsuit$ 3.8 billion as at December 31, 2019 and 2018), other investment properties held for lease within the Rockwell Center, The Grove, Santolan Town Plaza, 53 Benitez, RBC Sheridan, East Bay Retail Row, The Vantage Gallery and The Arton Strip ( $\clubsuit$ 9.6 billion and  $\clubsuit$ 8.0 billion as at December 31, 2019 and 2018, respectively) and land held for appreciation ( $\clubsuit$ 954.8 million and  $\clubsuit$ 800.6 million as at December 31, 2019 and 2018, respectively).

Investment properties in progress include costs incurred for the construction of One Proscenium in 2019 and One Proscenium and The Arton Strip in 2018. General borrowing costs capitalized as part of investment properties amounted to  $\mathbb{P}11.1$  million and nil in 2019 and 2018, respectively (see Note 16). Average capitalization rates used for all ongoing projects are 5.54% and 5.44% in 2019 and 2018, respectively. As at December 31, 2019 and 2018, unamortized borrowing costs capitalized as part of investment properties amounted to  $\mathbb{P}570.1$  million and  $\mathbb{P}587.7$  million, respectively.

Accretion of interest expense on installment payable, capitalized as part of construction costs, amounted to  $\mathbb{P}3.0$  million and  $\mathbb{P}2.9$  million in 2019 and 2018, respectively (see Note 17).



Amortization of discount on retention payable, capitalized as part of construction costs, amounted to  $\mathbb{P}2.8$  million in 2019 and 2018 (see Note 18).

As at December 31, 2019 and 2018, advances to contractors, included under "Other noncurrent assets" account in the consolidated statements of financial position, amounting to ₱349.9 million and ₱386.8 million, respectively, primarily pertain to advances related to the development of "Mall Expansion" and "One Proscenium" projects; and "Mall Expansion" project, respectively.

Lease income earned from investment properties amounted to  $\mathbb{P}1,845.2$  million,  $\mathbb{P}1,499.1$  million and  $\mathbb{P}1,007.0$  million in 2019, 2018 and 2017, respectively. Direct operating expenses incurred amounted to  $\mathbb{P}633.6$  million,  $\mathbb{P}596.8$  million and  $\mathbb{P}398.4$  million in 2019, 2018 and 2017, respectively.

The aggregate fair value of the Group's Power Plant Mall and Mall Expansion amounted to P13.0 billion and P12.5 billion as at December 31, 2019 and 2018, respectively. The aggregate fair value of other investment properties held for lease within the Rockwell Center, The Grove, RBC Sheridan, 8 Rockwell, Santolan Town Plaza, 53 Benitez, East Bay Retail Row, The Vantage Gallery, The Arton Strip and land held for appreciation amounted to P14.2 billion and P13.2 billion as at December 31, 2019 and 2018, respectively.

The fair value as at December 31, 2019 and 2018 was determined by independent professionally qualified appraisers. The fair value represents the amount at which the assets could be exchanged between a knowledgeable, willing buyer and a knowledgeable willing seller in an arm's length transaction at the date of valuation.

The fair value of the mall and investment properties held for lease within the Rockwell Center, The Grove, RBC Sheridan,8 Rockwell, Santolan Town Plaza, 53 Benitez, East Bay Retail Row, The Vantage Gallery and The Arton Strip was arrived at through the use of the "Income Approach," particularly the "Discounted Cash Flow Analysis" which is a financial modelling technique based on explicit assumptions regarding the prospective cash flow to a property. This analysis involves the projection of a series of periodic cash flows to an operating property. To this projected cash flow series, an appropriate discount rate is applied to establish an indication of the present value of the income stream associated with the property being valued. In an operating property, periodic cash flow is typically estimated as gross revenue less operating expenses and other outgoings. The series of periodic net operating incomes, along with an estimate of the terminal value, anticipated at the end of the projection period, is then discounted at the discount rate, being a cost of capital or a rate of return used to convert a monetary sum, payable or receivable in the future, into present value. This is included under Level 3 in the fair value hierarchy (see Note 31).

The fair value of land held for appreciation and land component of assets under construction was arrived at through the use of the "Market Data Approach." "Market Data Approach" is based on the assumption that no prudent purchaser will buy more than what it will cost him to acquire an equally desirable substitute parcel or site. This approach is primarily based on sales and listings, which are adjusted for time of sale, location, and general characteristics of comparable lots in the neighborhood where the subject lot is situated. This is included under Level 2 in the fair value hierarchy (see Note 31).

The fair value of assets recently completed and undergoing construction was arrived at through the use of the "Cost Approach". "Cost Approach" is based on the amount required to replace the service capacity of an asset (frequently referred to as current replacement cost). This approach is applied by estimating the amount that currently would be required to construct a substitute software asset of comparable utility. This is included under Level 3 in the fair value hierarchy (see Note 31).



## The rollforward analysis of this account follows:

			2	019		
	Land	Buildings and Improvements	Office Furniture and Other Equipment	Transportation Equipment	Construction in Progress	Total
Cost	Dunu	impi o ( emenus	Equipment	Equipment	in rogross	1000
At January 1	₽155,781	₽2,595,255	₽1,763,092	₽323,428	₽1,467,384	₽6,304,940
Additions during the year	_	-	170,692	56,911	1,030,110	1,257,713
Transfers from real estate inventories						
(see Note 9)	952,117	-	-	_	-	952,117
Disposals	-	-	(12,518)	(11,838)	-	(24,356)
At December 31	1,107,898	2,595,255	1,921,266	368,501	2,497,494	8,490,414
Accumulated Depreciation and Amortization						
At January 1	_	807,805	1,351,733	245,716	_	2,405,254
Depreciation and amortization		<i>,</i>		,		, ,
(see Note 22)	_	214,019	219,263	57,892	_	491,174
Disposals	-		(12,518)	(11,838)	-	(24,356)
At December 31	-	1,021,824	1,558,478	291,770	-	2,872,072
Net Book Value at December 31	₽1,107,898	₽1,573,431	₽362,788	₽76,731	₽2,497,494	₽5,618,342

			20	18		
			Office			
		Buildings	Furniture			
		and	and Other	Transportation	Construction	
	Land	Improvements	Equipment	Equipment	in Progress	Total
Cost						
At January 1	₽155,781	₽2,508,473	₽1,670,726	₽294,434	₽376,487	₽5,005,901
Additions during the year	_	86,782	116,876	47,609	1,090,897	1,342,164
Disposals	-	-	(24,510)	(18,614)	-	(43,124)
At December 31	155,781	2,595,255	1,763,092	323,429	1,467,384	6,304,941
Accumulated Depreciation and						
Amortization						
At January 1	-	708,188	1,229,559	226,708	-	2,164,455
Depreciation and amortization						
(see Note 22)	-	99,617	146,684	37,622	-	283,923
Disposals	-	-	(24,510)	(18,614)	-	(43,124)
At December 31	-	807,805	1,351,733	245,716	_	2,405,254
Net Book Value at December 31	₽155,781	₽1,787,450	₽411,359	₽77,713	₽1,467,384	₽3,899,687

Property and equipment account includes the portion of Edades used in the hotel operations (referred to as "Edades Serviced Apartments"). The net book value of Edades Serviced Apartments included in property and equipment account amounted to P610.1 million and P638.4 million as at December 31, 2019 and 2018, respectively.

Borrowing costs capitalized as part of property and equipment amounted to P71.5 million and P34.4 million in 2019 and 2018, respectively (see Note 16). Average capitalization rates used are 5.54% and 5.44% in 2019 and 2018, respectively.

As at December 31, 2019 and 2018, advances to contractors, included under "Other noncurrent assets" account in the consolidated statements of financial position, amounting to ₱235.9 million and ₱116.4 million, respectively, primarily pertain to advances related to the development of "Aruga Makati" and "Mactan Hotel" projects; and "Aruga Makati" project, respectively.



## 13. Investment in Joint Venture and Associate

This account consists of:

	2019	2018
Investment in:		
Joint venture	₽2,943,581	₽2,907,375
Associate	_	450,000
	₽2,943,581	₽3,357,375

#### Investment in Joint Venture

On March 25, 2008, the Parent Company entered into a 25-year JV Agreement with Meralco to form an unincorporated and registered JV (70% for the Parent Company and 30% for Meralco), referred to as "unincorporated JV." Under the JV Agreement, the parties agreed to pool their allocated areas in the first two towers of the BPO Building, including the right to use the land, and to operate and manage the combined properties for lease or any similar arrangements to third parties under a common property management and administration. Consequently, the Parent Company's contribution to the unincorporated JV is presented as "Investment in joint venture" account in the consolidated statements of financial position. The unincorporated JV started commercial operations in July 2009.

In accordance with the terms of the JV Agreement, the Parent Company acts as the Property Manager of the unincorporated JV. Management fees recognized by the Parent Company, which is shown as part of "Others" account in the consolidated statements of comprehensive income, amounted to  $\mathbb{P}8.3$  million,  $\mathbb{P}11.4$  million and  $\mathbb{P}9.7$  million in 2019, 2018 and 2017, respectively (see Note 28). The unincorporated JV will be managed and operated in accordance with the terms of the JV Agreement and with the Property Management Plan provided for in the JV Agreement. The principal place of business of the unincorporated JV is at Meralco Compound, Ortigas Center, Pasig City.

On November 25, 2009, Meralco and the Parent Company agreed to revise the sharing of earnings before depreciation and amortization to 80% for the Parent Company and 20% for Meralco until 2014 or until certain operational indicators are reached, whichever comes first. Sharing of depreciation and amortization is proportionate to their contribution.

On December 6, 2013, Meralco and the Parent Company entered into a Supplemental Agreement to the JV Agreement to include their respective additional rights and obligations, including the development and construction of the third tower of the BPO Building. Under the Supplemental Agreement, Meralco shall contribute the corresponding use of the land where the third BPO Building will be constructed while the Parent Company shall provide the additional funds necessary to cover the construction costs. Construction of the third tower was completed in December 2014.

2019 2018 ₽1.076.008 ₽857.592 Current assets 3,712,320 3,741,084 Noncurrent assets Current liabilities 382,044 162,178 Noncurrent liabilities 201,168 283,106 Cash and cash equivalents 827,326 684,649 Current financial liabilities (excluding trade and other payables and provisions) 91,367 58.289 Noncurrent financial liabilities (excluding trade and other payables and provisions) 190,027 123,826

The joint venture's statements of financial position include the following:



	2019	2018	2017
Revenue	₽738,588	₽704,283	₽689,392
General and administrative expenses	4,278	31,247	30,117
Depreciation and amortization expense	184,499	175,609	175,609
Interest income	19,788	10,675	9,046
Provision for income tax	129,789	123,565	114,479
Total comprehensive income/net income	439,810	384,537	378,233

The joint venture's statements of comprehensive income include the following:

The carrying value of the Parent Company's investment in joint venture consists of:

	2019	2018
Cost	₽2,536,691	₽2,536,691
Accumulated share in net income:		
Balance at beginning of year	370,684	344,425
Share in net income*	307,867	270,595
Dividend distribution	(271,661)	(244,336)
Balance at end of year	406,890	370,684
Carrying value	₽2,943,581	₽2,907,375

\*Shown as part of "Share in net income of joint venture and associate" account in the consolidated statements of comprehensive income.

Below is the reconciliation of the summarized financial information of the unincorporated JV to the carrying amount of the Parent Company's investment therein:

	2019	2018
Net assets of the unincorporated JV	₽4,205,116	₽4,153,392
Interest of the Parent Company in the net asset		
of the unincorporated JV	70%	70%
Carrying amount of investment in joint venture	₽2,943,581	₽2,907,375

As at December 31, 2019 and 2018, the unincorporated JV has no commitments and contingencies.

#### Investment in Associate

On August 8, 2018, the Parent Company entered into a JV Agreement with Carmelray shareholders, through RCDC (formerly Carmelray Property Holdings, Inc.) (JV Co.), a newly incorporated entity, to jointly develop lots, house and lots, townhouses, and midrise condominium in Calamba, Laguna.

As at December 31, 2018, Rockwell Land contributed ₱450.0 million to the JV Co. in exchange for 450,000 common shares (eventually converted into 44.1 million Class A redeemable preferred shares and 900,000 common shares on May 27, 2019) for a total ownership of 14.7%. An escrow account was initially established for the purpose of the contribution (see Note 10).

The Parent Company and Carmelray shareholders will eventually own 70% and 30% of JV Co., respectively. The shareholding of the shareholders shall be adjusted to approximate the actual capital contribution in the JV Co.

The Parent Company assessed that it has significant influence over the JV Co. as at December 31, 2018 and accounted for its investment as an associate.



On November 20, 2019, the Parent Company infused P602.3 million in RCDC for subscription to an additional 240,900,000 Class A redeemable preferred shares at an aggregate amount of P2,409.0 million, subject to SEC approval of RCDC's increase in authorized capital stock. On December 18, 2019, the SEC approval has been obtained and RCDC became Rockwell Land's subsidiary. Accordingly, the investment in associate was reclassified to investment in subsidiary and the additional subscription was accounted for as a business combination (see Note 6).

The Parent Company's share in the profit or loss/total comprehensive income of the associate in 2019 prior to additional subscription amounting to ₱14.9 million is presented as part of the "Share in net income of joint venture and associate" account in the 2019 consolidated statement of comprehensive income. The Parent Company's share in the profit or loss/total comprehensive income of the associate in 2018 is not material to the consolidated financial statements.

## 14. Investment in Equity Instruments at FVOCI

As at December 31, this account consists of:

	2019	2018
Quoted	₽38,211	₽20,000
Unquoted	3,308	3,308
	₽41,519	₽23,308

## **Quoted Equity Shares**

This primarily consists of investment in Manila Polo Club shares. Movement in the balance follows:

	2019	2018
Balance at beginning of year	₽20,000	₽16,350
Additional investment	12,000	_
Unrealized gain on fair value adjustments (gross of		
tax effect of ₱900 in 2019 and ₱548 in 2018)	6,211	3,650
Balance at end of year	₽38,211	₽20,000

#### Unquoted Equity Shares

Unquoted equity securities consist of investments in Meralco preferred shares which were issued to the Parent Company when Meralco meters were connected and will only be disposed of upon termination of service. These shares have no quoted market price and any fair value gain or loss on these investments is not material to the consolidated financial statements. As at financial reporting date, the Parent Company has no plans of disposing these unquoted equity securities.



## 15. Trade and Other Payables

This account consists of:

	2019	2018
Trade	₽735,805	₽626,706
Accrued expenses:		
Project costs	968,235	2,369,177
Taxes and licenses	654,162	489,243
Selling, marketing and promotions	303,877	63,806
Interest	176,345	386,515
Utilities	80,635	59,777
Repairs and maintenance	49,240	29,764
Producers' share	31,248	24,735
Others (see Notes 18 and 25)	105,750	113,227
Due to related party (see Note 28)	488,808	611,851
Deferred output VAT	1,765,746	2,061,559
Contract liabilities:		
Excess of collections over recognized		
receivables (see Notes 18 and 21)	940,957	1,085,506
Deposits from pre-selling of condominium units		
(see Notes 9, 18 and 21)	220,999	436,359
Advance payments from members and		
customers (see Note 21)	12,812	11,727
Current portions of:		
Security deposits (see Note 18)	262,024	221,259
Retention payable (see Note 18)	201,252	146,427
Deferred lease income (see Note 18)	162,882	114,210
Lease liabilities (see Note 29)	31,807	_
Output VAT	214,634	187,855
Others	81,111	24,337
	₽7,488,329	₽9,064,040

Trade payables and accrued project costs are noninterest-bearing and are normally settled on a 30-day term.

Accrued taxes mainly consist of transfer fees payable and taxes payable other than income tax.

Accrued expenses are normally settled within 12 months.

Deposits from pre-selling of condominium units represent cash received from buyers of certain projects with pending recognition of revenue. The current portion of these deposits are expected to be applied against receivable from sale of condominium units the following year (see Notes 9 and 21).

Advance payments from members and customers mainly include membership dues received but are not yet due as at reporting period.



## 16. Interest-bearing Loans and Borrowings

This account consists of:

	Effective Interest Rate	2019	2018
Current			
CTS loans	6.0%, 5.9%, 5.7%, 5.5%, 5.3%, 5.0%,		
	6.25% fixed	₽1,777,449	₽837,775
Corporate notes	5.1%, 4.8%, 4.7% fixed	1,528,000	1,612,000
Term loan	5.6%, 4.4%, 5.9%, 5.8%, 5.6%, 6.0%,		
	6.1%, 6.7% fixed, 4.1%, 5.6%, 4.5%		
	floating	1,202,259	836,123
Short-term loans	6.3%, 6.1%, 5.8%, 5.0%, 4.9% fixed	750,000	1,800,000
Notes payable	5.0% fixed	_	117,446
		5,257,708	5,203,344
Less unamortized loan transaction costs		18,864	29,615
		₽5,238,844	₽5,173,729
Noncurrent			
Term loan	5.6%, 4.4%, 5.9%, 5.8%, 5.6%, 6.0%,		
	6.1%, 6.7% fixed, 4.1%, 5.6%, 4.5%		
	floating	₽11,912,238	₽8,910,216
Bonds payable	5.3% fixed	5,000,000	5,000,000
CTS loans	6.0%, 5.9%, 5.7%, 5.5%, 5.3%, 5.0%,		
	6.25% fixed	3,642,635	3,658,364
Corporate notes	5.1%, 4.8%, 4.7% fixed	-	1,528,000
		20,554,873	19,096,580
Less unamortized loan transaction costs		57,972	43,493
		₽20,496,901	₽19,053,087

## Corporate Notes

On November 27, 2012, the Parent Company entered into a Fixed Rate Corporate Notes Facility Agreement ("the Notes") with First Metro Investment Corporation (FMIC), PNB Capital and Investment Corporation, Metropolitan Bank and Trust Company (MBTC) - Trust Banking Group, and Philippine National Bank (PNB) - Trust Banking Group for the ₱10.0 billion Notes for the purpose of refinancing the existing ₱4.0 billion fixed rate corporate notes and to finance the Parent Company's capital expenditures and land acquisitions. Details of the drawdown is as follows:

Drawdown	Drawdown Date	Amount (in billions)
1	January 7, 2013	₽4.0
2	March 7, 2013	2.0
3	May 2013	1.0
4	July 26, 2013	1.5
5	August 27, 2013	1.5
		₽10.0

The Notes are payable in 22 quarterly payments which started in October 2014. A portion of Tranche 2 amounting to  $\mathbb{P}1.2$  billion is paid annually at 1% of the principal amount from the issue date for six (6) years while the remaining 94% of the principal amount is payable in 2020. The Notes contain a negative pledge.

Interest is fixed up to maturity at 75 to 90 bps over the seven-year or ten-year PDST-F, grossed-up for gross receipts tax.

The outstanding balance of the Notes, net of unamortized loan transaction costs, amounted to ₱1,527.9 million and ₱3,136.8 million as of December 31, 2019 and 2018, respectively.



#### Term Loan

On May 25, 2016 and December 19, 2019, the Parent Company entered into credit facilities with PNB each amounting to P5.0 billion, for a total of P10.0 billion. The Parent Company will pay 70% of the loan amounts quarterly over the term of the loans and the balance upon maturity. Details of drawdowns are as follows:

			Start of	No. of	
			Principal	Quarterly	Amount
Drawdown	Drawdown Date	Maturity	Payment	Payments	(in billions)
1	May 2016	10 years	August 2018	31	₽1.0
2	August 2017	7 years	August 2019	20	1.0
3	September 2017	7 years	September 2019	20	1.0
4	October 2017	7 years	October 2019	20	1.0
5	December 2017	7 years	December 2019	20	1.0
6	December 2019	7 years	December 2021	20	1.0
					₽6.0

As at December 31, 2019, the total undrawn amount from the credit facilities with PNB amounted to  $\mathbb{P}4.0$  billion. On November 18, 2019, the Parent Company entered into a credit facility with MBTC amounting to  $\mathbb{P}5.0$  billion. The Parent Company will pay 50% of the loan amount quarterly over the term of the loan and the balance upon maturity. Schedule of drawdowns are shown below.

			Start of	No. of	A
			Principal	Quarter	Amount
Drawdown	Drawdown Date	Maturity	Payment	Payments	(in billions)
1	November 2019	7 years	February 2022	19	₽2.0
2	December 2019	7 years	February 2022	19	1.0
					₽3.0

As at December 31, 2019, the total undrawn amount of this credit facility with MBTC amounted to ₱2.0 billion.

On June 14, 2016, the Parent Company entered into a credit facility with MBTC amounting to  $\mathbb{P}4.0$  billion. The Parent Company will pay 70% of the loan amount quarterly over the term of the loan and the balance upon maturity. Schedule of drawdowns are shown below.

			Start of Principal	No. of Quarter	Amount
Drawdown	Drawdown Date	Maturity	Payment	Payments	(in billions)
1	June 2016	7 years	September 2018	19	₽1.0
2	June 2016	10 years	September 2018	31	1.0
3	September 2016	7 years	December 2018	19	0.5
4	June 2017	10 years	September 2018	31	1.0
5	October 2017	10 years	September 2018	31	0.5
					₽4.0

On June 14, 2016, Retailscapes entered into a credit facility with MBTC amounting to  $\mathbb{P}1.0$  billion to finance the development of Santolan Town Plaza. Retailscapes will pay 70% of the loan amount quarterly over the term of the loan and the balance upon maturity.



Schedule of drawdowns are shown below.

			Start of	No. of	
			Principal	Quarterly	Amount
Drawdown	Drawdown Date	Maturity	Payment	Payments	(in billions)
1	June 2016	10 years	September 2018	31	₽0.5
2	May 2017	10 years	September 2018	31	0.5
					₽1.0

On June 5, 2018, Rockwell MFA entered into a shareholder loan agreement with the Parent Company and Mitsui, through SEAI Metro Manila One, Inc., for the purpose of funding "The Arton by Rockwell" project.

As at December 31, the loan proceeds received by Rockwell MFA from the Parent Company and SEAI Metro Manila One, Inc. follow:

	2019	2018
Parent Company	₽422,400	₽164,000
SEAI Metro Manila One, Inc.	105,600	41,000
	₽528,000	₽205,000

The loan bears an interest rate equal to the base rate plus the applicable spread of 150 bps. The base rate may be any benchmark rate relevant to the currency and term of the loan. The outstanding loan shall be payable in lumpsum on December 31, 2022.

The outstanding balance of the term loans, net of unamortized loan transaction costs, amounted to P13,066.5 million and P9,720.8 million as of December 31, 2019 and 2018, respectively.

#### **Bonds** Payable

On November 15, 2013, the Parent Company issued P5.0 billion unsecured fixed rate retail peso bonds. The bonds have a term of seven (7) years and one (1) quarter from the issue date, with fixed interest rate equivalent to 5.0932% per annum. Interest on the bonds is payable quarterly in arrears commencing on February 15, 2014.

The bonds were offered to the public at face value and were issued in scripless form, with the Philippine Depository & Trust Corporation maintaining the Electronic Registry of Bondholders, as the Registrar of the Bonds. On issue date, the bonds were listed in Philippine Dealing & Exchange Corporation to facilitate secondary trading.

The bonds shall be redeemed at par (or 100% of face value) on February 15, 2021, its maturity date, unless the Parent Company exercises its early redemption option in accordance with certain conditions. The embedded early redemption is clearly and closely related to the host debt contract; thus, not required to be bifurcated and accounted for separately from the host contract.

The outstanding balance of the bonds payable, net of unamortized loan transaction costs, amounted to  $\mathbb{P}4,991.1$  million and  $\mathbb{P}4,983.6$  million as of December 31, 2019 and 2018, respectively.

## Notes Payable

On December 22, 2014, Rockwell Primaries issued promissory notes to Maybank ATRKE Capital for the remaining unpaid balance of the acquisition cost of 60% interest in Rockwell Primaries South amounting to P421.2 million (see Note 6). Said notes are payable over five years and bear interest of 5% per annum and are not secured by collateral.



In 2019 and 2018, Rockwell Primaries made principal payments on the loan amounting to P92.7 million and P88.3 million, respectively. In 2019 and 2018, interest expense incurred and paid amounted to P4.6 million and P9.0 million, respectively (see Note 23). The note payable was paid in full in 2019.

On December 23, 2014, Rockwell Primaries South obtained a loan from Maybank ATRKE Capital in the aggregate principal amount of ₱112.7 million to pay off its obligations to a third party pursuant to the termination of the existing Joint Venture Agreement. Said notes are payable over five years and bear interest of 5% per annum and are not secured by collateral.

In 2019 and 2018, Rockwell Primaries South made principal payments on the loan amounting to  $\mathbb{P}24.7$  million and  $\mathbb{P}88.2$  million, respectively. In 2019 and 2018, interest expense incurred and paid amounted to  $\mathbb{P}1.2$  million and  $\mathbb{P}9.0$  million, respectively (see Note 23). The note payable was paid in full in 2019.

The outstanding balance of the notes payable, net of unamortized loan transaction costs, amounted to ₱117.4 million as of December 31, 2018.

#### Contracts to Sell (CTS) Loan Financing

In 2019 and 2018, the Group entered into loan financing agreements with financial institutions to fund the ongoing construction of its projects whereby the Group assigned its installment contracts receivables under its CTS on a with recourse basis. These receivables are used as collateral to secure the corresponding loans obtained (see Note 8).

The CTS loans bear fixed interest rates ranging from 5.0% to 6.0%. Principal payments on the loan amounting to P1,060.8 million and P350.5 million were made in 2019 and 2018, respectively.

			Start of Principal	No. of	Amount
Drawdown	Drawdown Date	Maturity	Payment	Payments	(in billions)
1	March 2018	3 years	June 2018	12	₽0.54
2	March 2018	2 years	Mar 2019	2	0.57
3	March 2018	2 years	Mar 2018	22	0.32
4	April 2018	3 years	Jul 2018	12	0.29
5	April 2018	2 years	Apr 2019	2	0.43
6	May 2018	3 years	Jun 2018	36	0.53
7	June 2018	3 years	Jul 2018	36	0.47
8	July 2018	3 years	Oct 2018	12	0.16
9	August 2018	3 years	Sep 2018	40	0.22
10	August 2018	3 years	_	Lumpsum	0.42
11	August 2018	3 years	Sep 2018	36	0.36
12	September 2018	3 years	_	Lumpsum	0.21
13	October 2018	3 years	_	Lumpsum	0.33
14	March 2019	3 years	Apr 2019	39	0.50
15	June 2019	3 years	Jul 2019	39	0.42
16	June 2019	3 years	Jul 2019	29	0.56
17	September 2019	2 years	_	Lumpsum	0.28
18	September 2019	2 years	_	Lumpsum	0.12
19	September 2019	2 years	_	Lumpsum	0.12
					₽6.85

Schedule of drawdowns are set out below:

The outstanding balance of the CTS loans, net of unamortized loan transaction costs, amounted to P5,350.2 million and P4,468.0 million as of December 31, 2019 and 2018, respectively.



#### Short-term Loans

In 2019 and 2018, the Parent Company obtained short-term loans from various financial institutions bearing interest rates ranging from 4.80% to 5.75% with terms of four to six months and ranging from 3.5% to 6.1% with terms of two months up to one year, respectively. As at December 31, 2019 and 2018, outstanding short-term loans amounted to P0.8 billion and P1.8 billion, respectively.

*Loan Transaction Costs.* As at December 31, 2019 and 2018, loan transaction costs consisting of documentary stamp tax and underwriting fees on the corporate notes and bonds were capitalized and presented as a deduction from the related loan balance.

The movement in the balance of the capitalized loan transaction costs are as follows:

	2019	2018
Balance at beginning of year	₽73,108	₽72,534
Additions	40,546	38,516
Amortization (see Notes 3 and 23)	(36,818)	(37,942)
Balance at end of year	₽76,836	₽73,108

Interest expense. Interest expense on interest-bearing loans and borrowings amounted to  $\mathbb{P}1,238.1$  million,  $\mathbb{P}1,081.2$  million and  $\mathbb{P}645.4$  million in 2019, 2018 and 2017, respectively (see Note 23). Interest expense capitalized as part of investment properties amounted to  $\mathbb{P}9.6$  million and nil in 2019 and 2018, respectively (see Note 11). Interest expense capitalized as part of property and equipment amounted to  $\mathbb{P}71.9$  million and  $\mathbb{P}34.4$  million in 2019 and 2018, respectively (see Note 13).

*Principal Repayments*. The principal repayments of all loans and borrowings based on existing terms are scheduled as follows:

Year	Amount
2020	₽5,257,308
2021	8,884,555
2022	2,580,958
2023	1,953,491
2024 and onwards	7,136,269
	₽25,812,581

*Covenants.* The loan contains, among others, covenants regarding incurring additional long-term debt and paying out dividends, to the extent that such will result in a breach of the required debt-to-equity ratio, current ratio and debt service covenant ratio. As at December 31, 2019 and 2018, the Group has complied with these covenants (see Note 30).

## 17. Installment Payable

In November 2011, the Parent Company entered into a Deed of Sale with Futura Realty, Inc. for the purchase of land for development adjacent to the Rockwell Center. This is the location where the "Proscenium" Project of the Parent Company is being constructed (see Note 9).



Under the Deed of Sale, the Parent Company will pay for the cost of the property in installment until 2015 and a one-time payment in 2020. As at December 31, 2019 and 2018, the remaining undiscounted installment payable due in June 2020 amounted to P655.8 million.

The installment payable and the corresponding land held for development were recorded at present value using the discount rate of 8%. Accretion of interest expense on installment payable, capitalized as part of investment properties in the consolidated statements of financial position, amounted to P3.0 million and P2.9 million in 2019 and 2018, respectively (see Note 11). Accretion of interest expense amounting to P25.2 million and P23.9 million, P21.4 million in 2019, 2018 and 2017, respectively, was recognized as part of the "Interest expense" account in the consolidated statements of comprehensive income (see Note 23).

As at December 31, 2019 and 2018, the carrying value of the installment payable amounted to P600.0 million and P571.7 million, respectively.

Installment payable is secured by Stand-By Letters of Credit (SBLC) from MBTC and FMIC totaling P2.4 billion until 2020. These SBLC provides for a cross default provision wherein the SBLC shall automatically be due and payable in the event the Parent Company's other obligation is not paid when due or a default in any other agreement shall have occurred, entitling the holder of the obligation to cause such obligation to become due prior to its stated maturity. As at December 31, 2019 and 2018, the Parent Company has not drawn from the facility.

Unamortized prepaid premium on the SBLC as at December 31, 2019 and 2018 amounting to P0.4 million, is presented as part of "Prepaid costs" under "Other current assets" account in the consolidated statements of financial position (see Note 10).

As at December 31, 2019 and 2018, the related deferred input VAT amounting to ₱70.3 million is recognized as part of "Other noncurrent assets" account in the consolidated statements of financial position. This deferred input VAT will be claimed against output VAT upon payment of the related installment payable.

#### 18. Deposits and Other Liabilities

This account consists of:

	2019	2018
Retention payable - net of current portion of		
₽201.3 million in 2019 and ₽146.4 million in		
2018 (see Note 15)	₽1,169,921	₽1,224,578
Security deposits - net of current portion of		
₽262.0 million in 2019 and ₽221.3 million in		
2018 (see Note 15)	252,298	258,731
Deferred lease income - net of current portion of		
₽162.9 million in 2019 and ₽114.2 million in		
2018 (see Note 15)	156,509	158,709

(Forward)



	2019	2018
Contract liabilities:		
Deposits from pre-selling of condominium		
units - net of current portion of		
₽221.0 million in 2019 and		
₽436.6 million in 2018		
(see Notes 9, 15 and 21)	₽928,261	₽351,588
Excess of collections over recognized		
receivables - net of current portion of		
₽941.0 million in 2019 (see Notes 15		
and 21)	21,505	_
Condominium and utility deposits	130,769	73,512
Others (see Notes 15 and 25)	46,371	88,504
	₽2,705,634	₽2,155,622

Retention payable is the portion of the amount billed by contractors that is being withheld as security in case the Parent Company incurs costs during the defects and liability period, which is one year after a project's completion. This is subsequently released to the contractors after the said period.

As discussed in Note 4, the Group uses discounted cash flow analysis to measure the fair value of retention payable. The resulting difference between the transaction price and fair value at initial recognition is recognized in the consolidated statements of financial position as a reduction from "Real estate inventories". The retention payable is carried at amortized cost using effective interest method. The amortization of discount on retention payable is expensed as part of the "Interest expense" account in the consolidated statements of comprehensive income (see Note 23).

The following table shows a reconciliation of unamortized discount on retention payable as at yearend.

	2019	2018
Balance at beginning of year	₽19,675	₽18,455
Additions	24,434	28,323
Amortization (see Notes 3, 11 and 23)	(16,118)	(27,104)
Balance at end of year	<b>₽27,991</b>	₽19,675

Security deposits mainly consist of the four months deposits paid by mall tenants at the beginning of the lease term, to be refunded at the end of the contract.

Deferred lease income pertains to two months advance rent included in the initial billing to mall tenants, which shall be applied to the monthly rental at the end of the lease term.

## 19. Share-based Payment Plans

The Parent Company has an Employee Stock Option Plan (ESOP) that was approved by the BOD and stockholders on May 2, 2012 and August 3, 2012, respectively. The ESOP is offered to all regular employees of the Parent Company including employees seconded to other affiliates or other individuals that the Board of Administrators may decide to include. The aggregate number of ESOP shares that may be issued shall not at any time exceed 3% of the issued capital stock or 192,630,881 common shares of the Parent Company on a fully diluted basis and may be issued upon the exercise by the eligible participants of the stock option plans. The maximum numbers of shares a participant is entitled to shall be determined as a multiple of the gross basic monthly salary based on rank and performance for the year preceding the award. The option is exercisable anytime within the Option



Term once vested. The ESOP was approved by the SEC on December 6, 2012 and was communicated to the employees on January 3, 2013.

The terms of the ESOP include, among others, a limit as to the number of shares a qualified regular employee of the Parent Company including employees seconded to other affiliates or other individuals that the Board of Administrators may decide to include may purchase. Options are expected to be granted annually over a period of 5 years. Options granted are vested after one year. All qualified participants are given until 10th year of the grant date to exercise the stock option.

The primary terms of the grants follow:

Grant date	January 3, 2013
Number of options granted	63,918,000
Offer price per share	1.46
Option value per share	1.43

The fair value of equity-settled share options granted is estimated as at the date of grant using the binomial option pricing model, taking into account the terms and conditions upon which the options were granted.

The following table lists the inputs to the model used for the option grants:

Expected volatility (%)	36.94
Exercise price (₱)	1.46
Spot price (₽)	2.52
Risk-free interest rate (%)	4.19
Term to maturity (years)	10.0
Dividend yield (%)	1.91

The expected volatility reflects the average historical volatility of peer companies based on a lookback period consistent with the term to maturity of the option. This may likewise not necessarily be the actual volatility outcome. The effects of expected early exercise, including the impact of the vesting period and blackout periods, are captured in the binomial model. No other features of the option grants were incorporated into the measurement of the fair value of the options.

On April 25, 2019, the Parent Company's BOD approved the extension of plan expiry date of ESOP shares from December 31, 2022 to December 31, 2025.

There were no share options granted or exercised in 2019 and 2018.

As at December 31, 2019 and 2018, the outstanding ESOP shares are as follows:

	2019	2018
Number of grants	63,918,000	63,918,000
Cancellations	(3,510,000)	(3,186,000)
Exercised	(15,000,000)	(15,000,000)
Remaining shares	45,408,000	45,732,000

As at December 31, 2019 and 2018, total share-based payment transactions, net of applicable tax, amounting to P69.7 million are presented as "Share-based payments" account under the equity section of the consolidated statements of financial position.



## 20. Equity

#### a. Capital Stock

As at December 31, 2019 and 2018, capital stock consists of:

	Number of Shares	Amount
Authorized		
Common - ₽1 par value	8,890,000,000	₽8,890,000
Preferred - ₱0.01 par value	11,000,000,000	110,000
	19,890,000,000	₽9,000,000
	Number of Shares	Amount
Issued		
Common - ₽1 par value	6,243,382,344	₽6,243,382
Preferred - ₱0.01 par value	2,750,000,000	27,500
	8,993,382,344	₽6,270,882

The preferred shares are of equal rank, preference and priority with the common shares and are identical in all respects regardless of series, except as to the issue value which may be specified by the BOD from time to time. It has voting rights and are non-participating in any other or further dividends beyond that specifically on such preferred shares. Each preferred share shall not be convertible to common shares. Other features of the preferred shares shall be at the discretion of the BOD at the time of such issuance. All preferred shares currently outstanding earn 6% cumulative dividend per annum. On January 31, 2012, the Parent Company fully redeemed these preferred shares at par value, including dividends in arrears of P4.1 million. On February 28, 2012, the BOD authorized the reissuance of these preferred shares at a later date. On April 10, 2012, the Parent Company issued to FPHC all preferred shares at par value.

Below is the track record of issuance of the Parent Company's common stock:

		New	
	Authorized	Subscriptions/	Issue/
Date of SEC Approval	Capital Stock	Issuances	Offer Price
May 2012, listing by way of			
introduction	8,890,000,000	6,228,382,344	₽1.46
Exercise of ESOP shares (see Note 19)	_	15,000,000	
	8,890,000,000	6,243,382,344	

As of December 31, 2019, and 2018, the Parent Company has total shareholders of 46,339 and 46,772, respectively, on record. For this purpose, public shares held under PCD Nominee are counted as two (one for PCD Nominee - Filipino and another for PCD Nominee - Foreign).

## b. Other Equity Adjustments

This account represents the difference between the consideration received from the sale of the proprietary shares and the carrying value of the related interest amounting to P291.2 million as at December 31, 2019 and 2018.



c. Treasury Shares

In May 2012, Rockwell Land acquired 126,620,146 common shares from Meralco, representing the foreign shareholders' entitlement from property dividend distribution made by Meralco, at  $\mathbb{P}1.4637$  per share (see Note 1).

d. Retained Earnings

As at December 31, 2019 and 2018, the unappropriated consolidated retained earnings include undistributed net earnings of subsidiaries amounting to P865.8 million and P426.3 million, respectively. Such undistributed net earnings are not currently available for dividend distribution unless declared by the BOD of the subsidiaries. Retained earnings are further restricted to the extent of the cost of treasury shares.

In 2018, the Parent Company's BOD approved the appropriation of retained earnings amounting to  $\mathbb{P}7.0$  billion (after reversal of  $\mathbb{P}5.0$  billion appropriation) for capital expenditures and asset acquisitions to be implemented in the next 2 years. As at December 31, 2019 and 2018, appropriated retained earnings amounted to  $\mathbb{P}7.0$  billion.

On February 3, 2020, the Parent Company's BOD approved the appropriation of retained earnings amounting to  $\cancel{P}9.0$  billion (after reversal of  $\cancel{P}7.0$  billion appropriation) out of the total retained earnings as of December 31, 2019 to partially fund capital expenditure of the Parent Company.

e. Dividends

On July 19, 2019, the Parent Company's BOD approved the declaration of a regular cash dividend of ₱0.0831 per share to all common shareholders of record as at August 2, 2019 amounting to ₱503.3 million and 6% per annum cumulative cash dividend from July 1, 2018 to June 30, 2019 to all preferred shareholders amounting to ₱1.7 million. Payments of cash dividends for common shares were made on August 29, 2019.

On July 19, 2018, the Parent Company's BOD approved the declaration of a regular cash dividend of P0.0683 per share to all common shareholders of record as at August 3, 2018 amounting to P417.7 million and 6% per annum cumulative cash dividend from July 1, 2017 to June 30, 2018 to all preferred shareholders amounting to P1.7 million. Payments of cash dividends for common shares were made on August 17, 2018.

On June 8, 2017, the Parent Company's BOD approved the declaration of a regular cash dividend of P0.0594 per share to all common shareholders of record as at June 23, 2017 amounting to P363.3 million and 6% per annum cumulative cash dividend from July 1, 2016 to June 30, 2017 to all preferred shareholders amounting to P1.7 million. Payments of cash dividends for common shares were made on July 19, 2017.

As at December 31, 2019 and 2018, unpaid cumulative dividends on preferred shares amounted to P0.8 million for each year.



# 21. Revenue from Contracts with Customers

<u>Disaggregated Revenue Information</u> The Group derives revenue from the transfer of goods and services over time and at a point in time, in different product types and in geographical locations within the Philippines. The Group's disaggregation of revenue from contracts with customers by primary geographical market and major products/service lines and the reconciliation of the disaggregated revenue with the Group's three strategic divisions are presented below (excluding interest and lease income):

		2019	
	Residential	Commercial	
	Development	Development	Hotel
Primary geographical markets	•	•	
National Capital Region	₽10,138,116	₽585,981	₽221,326
Cebu	729,233	_	_
Laguna	318,302	_	_
Batangas	190,244	_	_
	₽11,375,895	₽585,981	₽221,326
Major product/service lines			
Sale of high-end residential			
condominium units	₽10,009,150	₽_	₽_
Sale of residential lots	393,337	_	_
Sale of affordable housing units	115,209	_	_
Sale of office spaces	_	307,571	_
Room revenue	_		221,326
Cinema revenue	_	278,410	
Others	858,199	_	_
	₽11,375,895	₽585,981	₽221,326
Transferred over time Transferred at a point in time	₽10,517,696 858,199 ₽11,375,895	₽307,571 278,410 ₽585,981	₽- 221,326 ₽221,326
	F11,575,675	1505,701	1221,520
		2018	
	Residential	Commercial	
	Development	Development	Hotel
Primary geographical markets			
National Capital Region	₽11,047,210	₽319,726	₽220,194
Cebu	690,794	_	_
Batangas	126,260	_	_
	₽11,864,264	₽319,726	₽220,194
Major product/service lines	₽11,864,264	₽319,726	₽220,194
Major product/service lines Sale of high-end residential	₽11,864,264	₽319,726	₽220,194
	<u>₽11,864,264</u> ₽11,192,098	₽319,726 ₽-	₽220,194 ₽-
Sale of high-end residential condominium units Sale of affordable housing units		₽	
Sale of high-end residential condominium units Sale of affordable housing units Sale of office spaces	₽11,192,098		₽_ 
Sale of high-end residential condominium units Sale of affordable housing units Sale of office spaces Room revenue	₽11,192,098	₽_ 	
Sale of high-end residential condominium units Sale of affordable housing units Sale of office spaces Room revenue Cinema revenue	₽11,192,098 126,260 	₽	₽ 
condominium units Sale of affordable housing units Sale of office spaces Room revenue	₽11,192,098	₽_ 	₽ 





		2018	
	Residential	Commercial	
	Development	Development	Hotel
Timing of revenue recognition			
Transferred over time	₽11,318,358	₽42,029	₽
Transferred at a point in time	545,906	277,697	220,194
	₽11,864,264	₽319,726	₽220,194

#### Contract Balances

The table below shows the contract balances arising from revenue from contracts with customers as at December 31.

	2019	2018
Trade receivables* (see Note 8)	₽4,367,513	₽3,677,506
Contract assets (see Note 8)	13,151,407	16,193,594
Deposits from pre-selling of condominium units**		
(see Notes 15 and 18)	1,149,260	787,947
Excess of collections over recognized receivables**		
(see Note 15 and 18)	962,462	1,085,506
Advances payments from members and customers**		
(see Note 15)	12,812	11,727

\*Included under "Trade and other receivables" account

\*\*Included under "Trade and other payables" and "Deposits and other liabilities" accounts

As of December 31, 2019, trade receivables consist of installment contract receivables from sale of condominium units, house and lot and residential lots. As of December 31, 2018, trade receivables consist of installment contract receivables from sale of condominium units and house and lot. Installment contracts receivables arising from real estate sales are collectible in equal monthly installments with various terms up to a maximum of five years. These are recognized at amortized cost using the effective interest method. The corresponding titles to the residential units sold under this arrangement are transferred to the customers only upon full payment of the contract price. The movement in installment contracts receivables is mainly due to billings to customers during the year. Trade receivables arising from room revenue, cinema revenue and other service income are noninterest-bearing and are generally on terms of 30 days.

Contract assets represent the right to consideration that was already delivered by the Group in excess of the amount recognized as installment contracts receivable. This is reclassified as installment contracts receivable when the monthly amortization of the customer is already due for collection. In 2019, the movement in contract assets is mainly due to revenue recognized relative to the increase in percentage of completion of certain projects and the collection of outstanding receivables of completed residential condominium units. In 2018, the movement in contract assets is mainly due to revenue recognized relative to the increase in percentage of completion of certain projects and the collection of certain projects.

No allowance for expected credit losses related to trade receivables and contract assets was recognized as at December 31, 2019 and 2018.

Contract liabilities consist of deposits from pre-selling of condominium units (i.e., collections from real estate customers which have not reached the equity threshold to qualify for revenue recognition, excess of collections over recognized receivables (i.e., excess of collections over the goods and services transferred by Group based on percentage of completion) and advance payments from members and customers (membership dues received but are not yet due as at reporting period). In 2019, the movement in contract liabilities is mainly due to additional deposits received from preselling of condominium units in the "Mactan" project, excess of collections over revenue recognized of certain projects and the collection of outstanding receivables of completed residential



condominium units of certain projects. In 2018, the movement in contract liabilities is mainly due to additional deposits received from pre-selling of condominium units in the "The Arton" and "Mactan" projects.

Revenue recognized from amounts included in contract liabilities at the beginning of 2019 and 2018 amounted to P11,741.2 million and P8,588.8 million, respectively. For the year ended December 31, 2019 and 2018, revenue recognized from performance obligations satisfied in previous periods amounted to P18,339.7 million and nil, respectively.

#### Performance Obligations

Information about the Group's performance obligations are summarized below:

### Real estate sales

The Group entered into contracts to sell with one identified performance obligation which is the sale of the real estate unit together with the services to transfer the title to the buyer upon full payment of contract price. The amount of consideration indicated in the contract to sell is fixed and has no variable consideration. The sale of real estate unit may cover either the (i) house and lot; (ii) condominium unit and parking lot; and (iii) residential lot, and the Group concluded that there is one performance obligation in each of these contracts. The Group recognizes revenue from the sale of these real estate projects under pre-completed contract over time during the course of the construction.

Payment commences upon signing of the contract to sell and the consideration is payable in cash or under various financing schemes entered with the customer. The financing scheme would include payment of 5% or 10% of the contract price spread over a period of one year at a fixed monthly payment with the remaining balance payable (a) in full at the end of the period either through cash or external financing; or (b) through in-house financing which ranges from two (2) to five (5) years with fixed monthly payment. The amount due for collection under the amortization schedule for each of the customer does not necessarily coincide with the progress of construction, which results to either a contract asset or contract liability.

After the delivery of the completed real estate unit, the Group provides one year warranty to repair minor defects on the delivered serviced lot and house and condominium unit. This is assessed by the Group as a quality assurance warranty and not treated as a separate performance obligation.

The transaction price allocated to the remaining performance obligations (unsatisfied or partially satisfied) as at December 31 follows:

	2019	2018
Within one year	<b>₽8,651,715</b>	₽6,837,645
More than one year	16,874,651	6,615,460
	₽25,526,366	₽13,453,105

The remaining performance obligations expected to be recognized within one year and in more than one year relate to the continuous development of the Group's real estate projects. The Group's condominium units and house and lots are expected to be completed within three to four years from start of construction while residential lots are expected to be completed within two years from start of construction.

#### Room, cinema and other revenues

The performance obligation is satisfied as the related services are rendered.



#### Costs to Obtain Contract and Contract Fulfillment Assets

The Group pays sales commission to its brokers and sales agents for each contract that they obtain from real estate customers. This sales commission is considered incremental costs of obtaining the contract and has been capitalized in accordance with PFRS 15 since the Group expects that sales commission is recoverable.

As at December 31, 2019 and 2018, sales commission pertaining to real estate sold capitalized as deferred selling expense as part of "Prepaid costs" included under "Other current assets" in the consolidated statements of financial position amounted to P526.8 million and P412.6 million, respectively (see Note 10). For the year ended December 31, 2019 and 2018, the amortization related to incremental costs to obtain a contract recorded under "Selling expenses" account in the consolidated statements of comprehensive income amounted to P497.1 million and P413.6 million, respectively (see Note 23). No impairment loss was recognized in the consolidated statements of comprehensive income for the year ended December 31, 2019 and 2018 related to the Group's incremental costs to obtain a contract.

The Group considers land as contract fulfillment asset. Additions to land is disclosed in Note 9 to the consolidated financial statements. No impairment on contract fulfillment asset was recognized for the year ended December 31, 2019 and 2018.

In preparing the consolidated financial statements, the Group undertook a comprehensive review of its major contracts to identify indicators of impairment of contract fulfilment assets. The Group determined whether or not the contract fulfilment assets were impaired by comparing the carrying amount of the asset to the remaining amount of consideration that the Group expects to receive less the costs that relate to providing services under the relevant contract. In determining the estimated amount of consideration, the Group used the same principles as it does to determine the contract transaction price, except that any constraints used to reduce the transaction price were removed for the impairment test.

In line with the Group's accounting policy, as set out in Note 4, if a contract or specific performance obligation exhibited marginal profitability or other indicators of impairment, judgment was applied to ascertain whether or not the future economic benefits from these contracts were sufficient to recover these assets. In performing this impairment assessment, management is required to make an assessment of the costs to complete the contract. The ability to accurately forecast such costs involves estimates around cost savings to be achieved over time, anticipated profitability of the contract, as well as future performance against any contract-specific key performance indicators that could trigger variable consideration, or service credits.

#### 22. Interest Income

This account consists of:

2019	2018	2017
₽1,652,032	₽1,769,431	₽1,467,038
40,453	1,794	1,670
25,995	5,000	10,185
2,296	4,783	1,014
₽1,720,776	₽1,781,008	₽1,479,907
	40,453 25,995 2,296	₱1,652,032       ₱1,769,431         40,453       1,794         25,995       5,000         2,296       4,783



# 23. Expenses

# Depreciation and Amortization

Depreciation and amortization expense included in the consolidated statements of comprehensive income is as follows:

	2019	2018	2017
Included in:			
General and administrative			
expenses (see Notes 11			
and 12)	₽506,442	₽283,923	₽302,393
Cost of real estate			
(see Note 11)	395,649	374,662	189,318
	₽902,091	₽658,585	₽491,711

# General and Administrative Expenses

General and administrative expenses pertain to the following businesses:

	2019	2018	2017
Real estate	₽1,718,710	₽1,745,684	₽1,406,303
Cinema	256,055	260,984	186,408
Hotel	137,872	148,619	216,558
	₽2,112,637	₽2,155,287	₽1,809,269

### a. Real Estate

	2019	2018	2017
Depreciation and amortization			
(see Notes 11 and 12)	₽463,016	₽237,644	₽248,379
Taxes and licenses (see Note 6)	393,022	455,060	258,122
Personnel (see Notes 24 and 25)	348,241	416,804	346,684
Repairs and maintenance	101,705	97,621	80,171
Entertainment, amusement and			
recreation	62,775	60,241	92,709
Professional fees	62,027	61,741	73,629
Utilities	57,478	54,660	38,433
Contracted services	45,499	53,512	41,570
Fuel and oil	32,629	36,993	20,834
Dues and subscriptions	31,007	36,167	26,308
Marketing and promotions	29,603	29,256	36,956
Insurance	16,595	18,804	16,423
Security services	15,728	17,913	34,425
Office supplies	7,393	7,315	7,077
Bank charges	6,774	11,388	7,832
Transportation and travel	4,938	4,016	5,108
Rent expense (see Note 3)	-	64,019	9,456
Others	40,280	82,530	62,187
	₽1,718,710	₽1,745,684	₽1,406,303



# b. Cinema

	2019	2018	2017
Producers' share	₽107,238	₽108,314	₽83,527
Utilities	51,789	52,569	27,595
Personnel (see Notes 24 and 25)	23,492	26,279	17,867
Snack bar	23,040	25,390	14,120
Depreciation and amortization			
(see Note 12)	20,828	21,477	21,637
Amusement tax	19,105	18,774	14,590
Others	10,563	8,181	7,072
	₽256,055	₽260,984	₽186,408

#### c. Hotel

	2019	2018	2017
Personnel (see Notes 24 and 25)	₽24,034	₽26,002	₽12,393
Depreciation and amortization			
(see Note 12)	22,598	24,802	32,377
Utilities	18,977	19,293	24,217
Accommodations	14,276	15,564	17,647
Rental expense	10,673	10,012	35,652
Contracted services	9,146	11,231	33,128
Dues and subscriptions	8,246	8,205	17,121
Taxes and licenses	7,057	6,108	8,325
Supplies	4,847	4,706	8,665
Security services	4,458	4,280	6,549
Insurance	1,289	1,377	1,844
Others	12,271	17,039	18,640
	₽137,872	₽148,619	₽216,558

<u>Selling expenses</u> Selling expenses are comprised of:

	2019	2018	2017
Commissions and amortization of			
prepaid costs (see Notes 4			
and 10)	₽497,104	₽413,587	₽514,392
Marketing and promotions	365,339	382,630	184,472
Personnel (see Notes 24 and 25)	111,376	112,190	116,919
Contracted services	14,583	12,093	12,290
Usufruct	4,176	3,404	2,668
Utilities	13,958	886	6,768
Others	56,656	40,128	40,193
	₽1,063,192	₽964,918	₽877,702



#### - 74 -

# Interest Expense

Interest expense is comprised of:

	2019	2018 (As restated - see Note 3)	2017 (As restated - see Note 3)
Interest expense on interest-			
bearing loans and borrowings			
(see Notes 3 and 16)	₽1,238,145	₽1,081,233	₽645,412
Interest expense on lease			
liabilities (see Notes 3			
and 29)	43,759	_	_
Amortization of:			
Loan transaction costs			
(see Note 16)	36,818	37,942	28,347
Discount on installment			
payable (see Note 17)	25,220	23,936	21,357
Discount on retention payable			
(see Note 18)	13,359	18,768	21,582
Amortization of deferred security			
deposit	-	—	1,315
	₽1,357,301	₽1,161,879	₽718,013

# 24. Personnel Expenses

Personnel expenses included in general and administrative expenses and selling expenses are comprised of:

2019	2018	2017
B420 724	<b>B5</b> 00 160	<b>B</b> /20 211
· · ·	¥308,108	₽429,211
51,777	54,889	53,622
₽491,523	₽563,057	₽482,833
	₽439,724 51,799	<b>₽439,724</b> ₽508,168 <b>51,799</b> 54,889

#### 25. Pension Costs and Other Employee Benefits

a. Pension Costs

The Group has a funded, noncontributory defined benefit pension plan covering all qualified and permanent employees.

Under the existing regulatory framework, Republic Act 7641 requires a provision for retirement pay to qualified private sector employees in the absence of any retirement plan in the entity, provided however that the employee's retirement benefits under any collective bargaining and other agreements shall not be less than those provided under the law. The law does not require minimum funding of the plan. The Group's retirement plan meets the minimum retirement benefit specified under Republic Act 7541.



The following tables summarize the components of the net pension costs recognized in the consolidated statements of comprehensive income and the fund status and amounts recognized in the consolidated statements of financial position for the plan:

Net Pension Costs

	2019	2018	2017
Current service cost	₽48,065	₽49,995	₽45,688
Interest cost	3,734	4,894	7,934
Net pension cost	₽51,799	₽54,889	₽53,622

Net Pension Liability

	2019	2018
Present value of benefit obligation	<b>₽</b> 869,851	₽625,760
Fair value of plan assets	(658,386)	(528,760)
Net pension liability	₽211,465	₽97,000

The changes in the present value of benefit obligation are as follows:

	2019	2018
Defined benefit obligation at beginning of year	₽625,760	₽596,808
Current service cost	48,065	49,995
Interest cost	34,435	26,911
Actuarial loss (gain) in other comprehensive		
income/loss due to:		
Experience adjustments	(22,303)	18,285
Change in assumptions	187,746	(62,158)
Benefits paid	(3,852)	(4,081)
Defined benefit obligation at end of year	₽869,851	₽625,760

The changes in the fair values of plan assets of the Group are as follows:

	2019	2018
Fair values of plan assets at beginning of year	₽528,760	₽494,174
Interest income included in net interest cost	30,701	22,017
Actual contributions	85,211	65,727
Gain (loss) on return on plan assets in other		
comprehensive income/loss	17,566	(49,077)
Benefits paid	(3,852)	(4,081)
Fair values of plan assets at end of year	₽658,386	₽528,760

The Group expects to contribute ₱83.3 million to its pension plan in 2019.



The major categories of plan assets as percentage of the fair value of total plan assets are as follows:

	2019	2018
Investments in:		
Government securities	41.60%	35.71%
Loans and debt instruments	2.42%	2.56%
Other securities	55.98%	61.73%
	100.00%	100.00%

The principal assumptions used as at December 31, 2019 and 2018 in determining pension cost obligation for the Group's plans are as follows:

	2019	2018
Discount rate	5.05%-5.19%	7.39%-7.42%
Future salary rate increases	10.00%	10.00%

The plan assets of the Group are maintained by the trustee banks, BDO Unibank, Inc. (BDO) and MBTC.

As at December 31, the carrying values of the plan approximate their fair values:

	2019	2018
Cash in banks:		
MBTC	₽6,148	₽26,978
BDO	724	10,335
Receivables - net of payables:		
MBTC	12,544	3,345
BDO	371	664
Investments held for trading:		
MBTC	433,114	308,624
BDO	201,325	178,814
	₽654,226	₽528,760

Cash in banks are composed of current account, savings deposits and special savings deposits.

Receivables - net of payables are composed of loans receivables, interest receivables and accrued trust fees.

Investments held for trading are investments in government securities, corporate bonds and stocks.

- i. Government securities' maturities range from 1 to 20 years with interest rates ranging from 3.00% to 10.125%.
- ii. The Corporate bonds are certificates of indebtedness issued by top and usually listed corporations exhibiting sound financial performance and enjoying good credit from reputable/accredited agencies. Maturity dates range from 1 to 5 years with interest rates ranging from 4.41% to 7.06%.
- iii. Investment in stocks represents equity securities of companies listed in the PSE.

The Retirement Plan has investment in shares of stock of the Parent Company amounting to P73.8 million and P84.8 million as at December 31, 2019 and 2018, respectively.



The Group's retirement fund is exposed to a short term risk since 50% of it is in equities. On the long term, should there be any major corrections in the local equities market, the correction should have a positive impact of the fund since historically the equities market have always outperformed the fixed income market in the long term.

There are no outstanding balances arising from transactions between the Retirement Plan and the Group as at December 31, 2019 and 2018. Except as stated above, there were no other transactions entered into during the year by the Retirement Plan relating to the Group.

In 2019, the sensitivity analysis below has been determined based on reasonably possible changes of each significant assumption on the defined benefit obligation as at the end of the reporting period, assuming all other assumptions were held constant:

	Increase (Decrease)	Increase (Decrease) in
	in Basis Points	Defined Benefit Obligation
Discount rate	+100	(₽74,947)
	-100	91,698
Future salary increases	+100	91,527
	-100	(77,054)

The Group does not currently employ any asset-liability matching.

Shown below is the maturity analysis of the undiscounted benefit payments as at December 31:

Year	2019	2018
Less than 1 year	₽305,126	₽296,568
More than 1 year to 5 years	84,215	66,203
More than 5 years to 10 years	332,902	126,906
More than 10 years to 15 years	322,127	447,504
More than 15 years to 20 years	569,939	451,528
More than 20 years	3,848,183	2,832,406

b. Other Employee Benefits

Other employee benefits consist of accumulated employee vacation and sick leave benefit amounting to P12.1 million and P7.3 million in 2019 and 2018, respectively (see Notes 23 and 24).

The present value of the defined benefit obligation of other employee benefits amounted to P85.7 million and P64.9 million as at December 31, 2019 and 2018, respectively (see Notes 15 and 18).

# 26. Income Taxes

The components of provision for income tax for the years ended December 31 follow:

		2018	2017
		(As restated -	(As restated -
	2019	see Note 3	see Note 3)
Current	₽644,398	₽715,213	₽638,511
Deferred	374,544	250,507	196,030
	₽1,018,942	₽965,720	₽834,541



The provision for income current tax represents the regular corporate income tax (RCIT)/minimum corporate income tax (MCIT) of the Parent Company and certain subsidiaries.

For income tax purposes, full revenue recognition is applied when greater than 25% of the selling price has been collected in the year of sale, otherwise, the installment method is applied.

The components of the Group's deferred tax assets and liabilities shown in the consolidated statements of financial position are as follows:

	2019	2018 (As restated - see Note 3)
Deferred tax liabilities:		
Unrealized gain on real estate	₽2,071,777	₽1,387,479
Excess of fair value over carrying value of asset		
acquired in a business combination	173,250	_
Deferred selling expense	75,010	88,263
Capitalized interest	74,340	77,457
Collections after the ITH period on low-cost		
housing project (Stonewell)	2,896	5,089
Unrealized gain on available-for-sale		
investments	2,890	1,991
Unrealized foreign exchange gain and others	1,833	1,031
	2,401,996	1,561,310
Deferred tax assets:		
Capitalized interest	362,590	110,119
Deferred lease income	82,825	70,830
Unfunded pension costs	62,168	25,594
NOLCO	43,358	77,011
Lease liabilities, net of right-of-use assets	38,724	_
Unrealized loss on real estate	36,391	_
Other employee benefits	25,721	19,449
Unamortized past service cost	23,682	14,995
Share-based payment	22,574	22,574
MCIT	9,803	3,836
Allowance for doubtful accounts and others	4,143	5,140
Unrealized foreign exchange loss	28	_
	712,007	349,548
	₽1,689,989	₽1,211,762

The above components of deferred tax assets and liabilities are presented in the consolidated statements of financial position as follows:

	2019	2018
Deferred tax assets - net	₽45,862	₽272,736
Deferred tax liabilities - net	(1,735,851)	(1,484,498)
	(₽1,689,989)	(₽1,211,762)



The details of the subsidiaries' deductible temporary differences, NOLCO and MCIT for which no deferred tax assets are recognized since management believes that there are no sufficient taxable profits against which the deferred tax assets can be utilized are as follows:

	2019	2018
NOLCO	₽25,596	₽229
Advances from members	15,286	14,257
Unfunded pension costs	6,271	8,013
MCIT	1,502	2,301
Allowance for doubtful accounts	731	553
	₽49,386	₽25,353

As at December 31, 2019, MCIT of subsidiaries which can be claimed as deduction from regular taxable income due as follows:

Year Paid	Expiry Year	Amount
2017	2020	₽1,454
2018	2021	3,248
2019	2022	6,603
		₽11,305

MCIT amounting to  $\mathbb{P}1.2$  million,  $\mathbb{P}1.2$  million and  $\mathbb{P}1.5$  million expired in 2019, 2018 and 2017, respectively.

As at December 31, 2019, NOLCO of certain subsidiaries can be carried forward and claimed as deduction against regular taxable income as follows:

Year Incurred	Expiry Date	Amount
2017	2020	₽631
2018	2021	118,964
2019	2022	50,528
		₽170,123

The reconciliation of the statutory income tax rate to effective income tax rate as shown in the consolidated statements of comprehensive income is summarized as follows:

	2019	2018	2017
Statutory income tax rate	30.0%	30.0%	30.0%
Additions to (deductions from) income tax resulting from:			
Share in net income of joint venture and associate	(2.41%)	(2.3%)	(2.7%)
Nontaxable income and others	(0.6%)	(0.4%)	0.4%
Effective income tax rate	26.9%	27.3%	27.7%

Revenue Memorandum Circular (RMC) No. 35-2012

On August 3, 2012, RMC No. 35-2012 was issued to clarify the taxability of clubs organized and operated exclusively for pleasure, creation and non-profit purposes.

In accordance with this RMC, Rockwell Club pays output VAT under protest starting August 3, 2012 and income tax effective January 1, 2013.



On August 13, 2019, the Supreme Court declared that membership fees, assessment dues and fees of similar nature collected by recreational clubs, which are organized and operated exclusively for pleasure, recreation and other nonprofit purposes, are not necessarily subject to income tax as well VAT. Accordingly, Rockwell Club ceased paying output VAT and income tax from its membership dues prospectively starting from August 2019.

# 27. Registration with the Board of Investments

On June 6, 2013, the Board of Investments approved the Parent Company's registration as new operator of Tourist Accommodation Facility for its Edades Serviced Apartments in accordance with the provisions of Omnibus Investments Code of 1987 with entitlement to Income Tax Holiday (ITH) of four years reckoning on February 2014.

On May 27, 2014, the BOI approved the amendments of specific terms and conditions under the Certificate of Registration particularly the registered capacity to cover 94 serviced apartment units and the corresponding change in projections.

Commercial operations of Edades Serviced Apartments started on July 1, 2014. ITH incentive enjoyed by the Parent Company amounted to ₱17.7 million and ₱12.5 million in 2019 and 2018, respectively (see Note 26).

On January 8, 2015, the Parent Company requested for amendments of investment and project timetable and sales revenue projection under the above mentioned BOI certification due to unforeseen circumstances affecting the construction and changes from projected launch. The request was approved on April 13, 2015.

On June 24, 2015, request for status upgrade of said BOI registration from Non-pioneer to Pioneer status was made. The Parent Company's request for status upgrade for its Edades Serviced Apartments, under BOI Certificate of Registration No 2013-121, was approved on November 4, 2015. Consequently, the ITH period was also amended from 4 years (February 2014-January 2016) to 6 years (February 2014-January 2020).

# 28. Related Party Transactions

Parties are considered to be related if one party has the ability to control, directly or indirectly, the other party or exercise significant influence over the other party in making financial and operating decisions. Parties are also considered to be related if they are subject to common control.



Related Parties	Relationship	Nature of Transaction	Period	Transaction Ov Amount Re	Amounts wed from (to) elated Parties	Terms	Conditions
Rockwell - Meralco BPO	Joint venture	Advances (see Note 15)	<b>2019</b> 2018 2017	( <b>₽123,043)</b> 84,196 22,931	( <b>₽488,808</b> ) (611,851)	90-day; noninterest- bearing	Unsecured
		Management fee (see Note 13)	<b>2019</b> 2018 2017	<b>6,765</b> 11,387 9,684	19,589	On demand; non- interest-bearing	Unsecured, no impairment
SEAI Metro Manila One, Inc.	Non-controlling shareholder	Loan payable (see Note 16): Principal	<b>2019</b> 2018 2017	<b>64,600</b> 41,000	(105,600) (41,000)	Payable on December 31, 2022; interest- bearing	Unsecured
		Interest	<b>2019</b> 2018 2017	<b>5,024</b> 1,446	-		
Carmelray shareholders	Non-controlling shareholders	Advances (included under "Other noncurrent assets" account in the consolidated statement of financial position	,	400,000	400,000	3 years from the launch of the Phase 1 of the "Rockwell South" project; noninterest- bearing	Unsecured
Advances to officers and employees		Advances (see Note 8)	<b>2019</b> 2018 2017	<b>3,894</b> (19,268) 14,125	<b>44,736</b> 43,067	30-day; noninterest- bearing	Unsecured; no impairment

#### The following table summarizes these significant transactions with related parties:

Other transactions with related parties pertain to the Project Development and JV Agreement with Meralco (see Note 15).

#### Terms and Conditions of Transactions with Related Parties

Purchases from related parties are made at normal market prices. Outstanding balances at year-end are unsecured, interest-free, settlement occurs in cash and collectible/payable on demand. There have been no guarantees provided for or received for any related party receivables or payables. For the years ended December 31, 2019, 2018 and 2017, the Group has not made any provision for doubtful accounts relating to amounts owed by related parties. This assessment is undertaken at each financial year through examination of the financial position of the related party and the market in which the related party operates.

#### Compensation of Key Management Personnel of the Group

	2019	2018	2017
Short-term employee benefits	₽102,213	₽93,283	₽84,203
Post-employment pension and			
other benefits (Note 25)	37,927	37,551	38,144
Total compensation attributable			
to key management personnel	₽140,140	₽130,834	₽122,347

#### 29. Commitments and Contingencies

#### Lease Commitments

The Group has entered into agreements for the lease of land to be used for various commercial projects. These noncancelable leases have remaining terms of twenty-one years and are automatically renewable for additional ten to twenty-five years. All leases include a clause to enable upward revision of the rental charge on an annual basis according to prevailing market conditions.



The Group also has certain leases of machinery and equipment with lease terms of 12 months or less and leases of office equipment with low value. The Group applies the 'short-term lease' and 'lease of low-value assets' recognition exemptions for these leases.

The following are the amounts recognized in the 2019 consolidated statement of comprehensive income:

	Amount
Depreciation expense of right-of-use assets included in investment	
properties (see Notes 11 and 23)	₽15,268
Interest expense on lease liabilities (see Note 23)	43,759
Expenses relating to short-term leases (included under "General and	
administrative expenses" account) (see Note 23)	1,939
	₽60,966

The rollforward analysis of lease liabilities in 2019 follows:

	Amount
As at January 1, 2019, as previously reported	₽-
Effect of adoption of PFRS 16 (see Note 3)	627,520
At January 1, 2019, as restated	627,520
Interest expense (see Note 23)	43,759
Payments	(33,520)
As at December 31, 2019	637,759
Less current portion (see Note 15)	31,807
Noncurrent portion	₽605,952

Future minimum lease payments are as follows:

	Amount
Year	(in thousands)
2020	₽35,482
2021	36,398
2022	37,661
2023	38,986
2024 and after	2,036,857
	₽2,185,384

#### Capital Commitment

The Group entered into contracts covering construction works related to various projects with different contractors and suppliers. The contract sum awarded amounted to P12.3 billion, inclusive of all pertinent local and national taxes, overhead and cost of labor and materials and all cost necessary for the proper execution of works. As at December 31, 2019 and 2018, P11.5 billion and P9.4 billion, respectively, has been incurred.

#### Contingencies

The Group is contingently liable for lawsuits or claims filed by third parties, which are either pending decision by the courts or under negotiations, the outcomes of which are not presently determinable. It is the opinion of management and its outside legal counsel that it is possible, but not probable that the lawsuits and claims will be settled. Accordingly, no provision for any liability has been made in the consolidated financial statements.



# 30. Financial Risk Management Objectives and Policies

The Group's principal financial instruments comprise of cash and cash equivalents, investment in equity instruments at FVOCI, and interest-bearing loans and borrowings. The main purpose of these financial instruments is to finance the Group's operations. The Group has various other financial assets and liabilities such as trade and other receivables, refundable deposits, trade and other payables, installment payable, retention payable and security deposits which arise directly from its operations.

The Group also occasionally enters into derivative transactions, specifically foreign currency forward contracts to sell US\$. The primary purpose was to manage currency risks arising from its foreign currency-denominated receivables from sale of condominium units.

The main risks arising from the Group's financial instruments are cash flow interest rate risk, credit risk and liquidity risk. The BOD reviews and approves the policies for managing each of these risks and they are summarized below.

#### Cash Flow Interest Rate Risk

Cash flow interest rate risk is the risk that the future cash flows of financial instruments will fluctuate because of the changes in market interest rates. The Group's exposure to the risk for changes in market interest rates relates primarily to the Group's interest-bearing loans and borrowings.

The Group's policy is to manage its interest cost using a mix of fixed and variable rate debts. As at December 31, 2019 and 2018, approximately 95% of the Group's borrowings are at a fixed rate of interest.

The following tables set out the principal amounts, by maturity, of the Group's interest-bearing financial instruments.

			2019		
	Within			More than	
	1 Year	1-2 Years	2-3 Years	3 Years	Total
Fixed Rate					
Interest-bearing loans and					
borrowings	₽5,093,308	₽8,720,405	₽2,416,758	₽8,309,060	₽24,539,531
Floating Rate					
Interest-bearing loans and					
borrowings	164,000	164,150	164,200	780,700	1,273,050
Short-term investments	4,131,853	-	-	-	4,131,853
			2018		
	Within			More than	
	1 Year	1-2 Years	2-3 Years	3 Years	Total
Fixed Rate					
Interest-bearing loans					
and borrowings	₽5,039,743	₽4,116,821	₽8,116,888	₽5,589,871	₽22,863,323
Floating Rate					
Interest-bearing loans and					
borrowings	163,600	164,000	164,100	944,900	1,436,600
Short-term investments	1,317,872			- -	1,317,872



Interest on financial instruments is fixed until the maturity of the instrument. The other financial instruments of the Group that are not included in the above tables are noninterest-bearing and are therefore not subject to interest rate risk.

	2019 Effect on income before income tax i (decrease)			
Change in basis points	+100 basis points	-100 basis points		
Floating rate borrowings	(11,853)	11,853		
	2018 Effect on income be (decre			
Change in basis points	+100 basis points	-100 basis points		
Floating rate borrowings	(8,641)	(8,641)		

#### Credit Risk

Credit risk is the risk that a counterparty will meet its obligation under a financial instrument or customer contract, leading to a financial loss. The Group is exposed to credit risks from its operating activities (primarily from trade receivables and loans) and from its financing activities, including deposits with banks and financial institutions, foreign exchange transactions and other financial instruments.

The Group trades only with recognized, creditworthy third parties. It is the Group's policy that all customers who wish to trade on credit terms are subject to credit verification procedures. Default or delinquency on the part of buyers of condominium units are being monitored on an ongoing basis to enable the Group to determine the appropriate action, usually cancelling the sale and holding the units open for sale. Lease receivables are closely monitored based on aging of the accounts. Accounts determined to be uncollectible are recommended for write off. With regard to the other financial assets of the Group, these are also monitored regularly with the result that the Group's exposure to bad debts is not significant.

Trade receivables from sale of condominium units are secured with pre-completed condominium units. The legal title and ownership of these units will only be transferred to the customers upon full payment of the contract price. For other receivables, since the Group trades only with recognized third parties, there is no requirement for collateral.

The table below summarizes the maximum exposure to credit risk of each class of financial assets.

	2019			
-			<b>Financial Effect</b>	
	Gross		of Collateral	
	Maximum		or Credit	
	Exposure	Net Exposure	Enhancement	
Cash and cash equivalents*	₽5,703,879	₽5,686,546	₽17,333	
Trade receivables from:				
Sale of real estate	4,367,513	190,740	4,176,773	
Lease	234,784	_	234,784	
Advances to officers and employees	44,736	44,736	-	
Other receivables	175,524	175,524	-	
Investment in equity instruments at FVOCI:				
Quoted	38,211	38,211	-	
Unquoted	3,308	3,308	_	
Refundable deposits**	73,594	73,594	_	
Restricted cash**	15,416	14,916	500	
Due from related parties***	400,000	400,000	_	
	₽11,056,965	₽6,627,575	₽4,429,390	



	2018			
			Financial Effect	
	Gross		of Collateral	
	Maximum		or Credit	
	Exposure	Net Exposure	Enhancement	
Cash and cash equivalents*	₽2,053,688	₽2,038,518	₽15,170	
Trade receivables from:				
Sale of real estate	3,677,506	258,910	3,418,596	
Lease	378,403	18,032	360,371	
Other receivables	163,316	163,316	_	
Investment in equity instruments at FVOCI:				
Quoted	20,000	20,000	_	
Unquoted	3,308	3,308	_	
Refundable deposits**	78,368	78,368	_	
Restricted cash**	400,000	350,000	50,000	
	₽6,774,589	₽2,930,452	₽3,844,137	

\*Excluding cash on hand amounting to P1,983 and P1,792 as at December 31, 2019 and 2018, respectively. \*\*Presented as part of "Other current assets" account in the consolidated statements of financial position. \*\*\*Presented as part of "Other noncurrent assets" account in the consolidated statements of financial position.

There are no significant concentrations of credit risk because the Group trades with various third parties.

The tables below show the credit quality by class of financial asset based on the Group's credit rating system.

	2019		
-	A Rating	<b>B</b> Rating	Total
Cash and cash equivalents	₽5,705,862	₽-	₽5,705,862
Trade receivables from:			
Sale of real estate	3,817,321	550,192	4,367,513
Lease	191,026	43,758	234,784
Advances to officers and employees	44,736	_	44,736
Other receivables	175,524	_	175,524
Investment in equity instruments			
at FVOCI:			
Quoted	38,211	_	38,211
Unquoted	3,308	_	3,308
Refundable deposits	73,594	_	73,594
Restricted cash	15,416	_	15,416
Due from related parties	400,000	_	400,000
	₽10,464,998	₽593,950	₽11,058,948



		2018	
	A Rating	B Rating	Total
Cash and cash equivalents	₽2,055,480	₽_	₽2,055,480
Trade receivables from:			
Sale of real estate	3,288,046	389,460	3,677,506
Lease	311,483	66,920	378,403
Advances to officers and employees	43,067	—	43,067
Other receivables	163,316	—	163,316
Investment in equity instruments at FVOCI:			
Quoted	20,000	_	20,000
Unquoted	3,308	_	3,308
Refundable deposits	78,368	_	78,368
Restricted cash	400,000	—	400,000
	₽6,363,068	₽456,380	₽6,819,448

For trade receivables from sale of real estate, customers who have no history of delayed payment are classified as having a credit rating of "A" while customers who have history of delayed payment but is currently updated are given a credit rating of "B".

Trade receivables from lease are classified as having a credit rating of "A" when tenants pay within the discount period and "B" when tenants pay on or before due date.

As at December 31, 2019 and 2018, the analyses of the age of financial assets are as follows:

	2019							
	Current	Less than 30 Days	31 to 60 Days	61 to 90 Days	More than 90 Days	Impaired Financial Assets	Total	
Cash and cash equivalents	₽5,705,862	₽-	₽-	₽-	₽-	₽-	₽5,705,862	
Trade receivables from:								
Sale of real estate	4,208,977	37,571	15,771	13,442	91,752	-	4,367,513	
Lease	202,107	21,597	6,821	1,389	2,870	-	234,784	
Advances to officers and employees	44,736	-	-	-	-	-	44,736	
Other receivables	175,524	-	-	-	-	-	175,524	
Investment in equity instruments								
at FVOCI:		-	-	-	-	-		
Quoted	38,211	-	-	-	-	-	38,211	
Unquoted	3,308	-	-	-	-	-	3,308	
Refundable deposits	29,634	3,223	36,495	53	4,189	-	73,594	
Due from related parties	-	_	· _		400,000	-	400,000	
	₽10,408,359	₽62,391	₽59,087	<b>₽</b> 14,884	₽498,811	₽-	₽11,043,532	

	2018								
	Current	Less than 30 Days	31 to 60 Days	61 to 90 Days	More than 90 Days	Impaired Financial Assets	Total		
Cash and cash equivalents	₽2,055,480	₽	₽	₽	₽	₽	₽2,055,480		
Trade receivables from:									
Sale of real estate	3,378,973	121,064	26,462	14,601	136,406	-	3,677,506		
Lease	336,227	37,795	3,154	-	1,227	-	378,403		
Advances to officers and employees	43,067	_	_	-	-	-	43,067		
Other receivables	163,316	-	-	-	-	-	163,316		
Investment in equity instruments									
at FVOCI:		_	—	_	-	_			
Quoted	20,000	_	_	-	-	-	20,000		
Unquoted	3,308	_	—	_	-	_	3,308		
Refundable deposits	22,505	4,096	46,377	67	5,323	-	78,368		
	₽6,022,876	₽162,955	₽75,993	₽14,668	₽142,956	₽-	₽6,419,448		

Financial assets are considered past due when collections are not received on due date.



Past due accounts which pertain to trade receivables from sale of real estate and club shares are recoverable since the legal title and ownership of the real estate and club shares will only be transferred to the customers upon full payment of the contract price. In case of cancellation, the real estate and club shares become available for sale. The fair value of the real estate amounted to P29.5 billion and P21.9 billion as at December 31, 2019 and 2018, respectively. The fair value of the club shares amounted to P0.2 million and P0.2 million as at December 31, 2019 and 2018.

Past due accounts pertaining to lease are recoverable because security deposits and advance rent paid by the tenants are sufficient to cover the balance in case of default or delinquency of tenants.

Set out below is the information about the credit risk exposure on the Group's trade receivables and contract assets using vintage analysis in 2019 and 2018:

		2019	
	High-end	Affordable	Total
Expected credit loss rate	0.0%	0.0%	0.0%
Estimated total gross carrying			
amount at default	₽17,403,711	<b>₽</b> 115,209	₽17,518,920
		2018	
	High-end	Affordable	Total
Expected credit loss rate	0.0%	0.0%	0.0%
Estimated total gross carrying			
amount at default	₽19,797,103	₽73,997	₽19,871,100

#### Liquidity Risk

The Group's objective is to maintain a balance between continuity of funding and flexibility through the use of bank loans. As at December 31, 2019 and 2018, 20% and 21% of the Group's debt will mature in less than one year as at December 31, 2019 and 2018, respectively.

The liquidity risk of the Group arises from their financial liabilities. The tables below summarized the maturity profile of the Group's financial liabilities at December 31, 2019 and 2018 based on contractual undiscounted payments.

	2019							
	Due Between							
		Due Within	3 and	Due After				
	On Demand	3 Months	12 Months	12 Months	Total			
Trade and other payables*	₽-	₽2,192,848	₽3,423,808	₽-	₽5,616,656			
Interest-bearing loans and borrowings								
Principal	_	2,129,631	3,128,077	20,554,873	25,812,581			
Interest**	_	4,704,799	828,365	2,367,957	7,901,121			
Installment payable	_	_	655,799	_	655,799			
Lease liabilities	_	8,871	26,611	2,149,902	2,185,384			
Retention payable***	_	_	201,252	1,169,921	1,371,173			
Security deposits***	_	_	262,024	252,298	514,322			
	₽_	₽9,036,149	₽8,525,936	₽26,494,951	₽44,057,036			



	2018							
	Due Between							
		Due Within	3 and	Due After				
	On Demand	3 Months	12 Months	12 Months	Total			
Trade and other payables*	₽-	₽2,527,453	₽4,459,181	₽-	₽6,986,634			
Interest-bearing loans and borrowings								
Principal	_	1,550,322	3,653,022	19,096,580	24,299,924			
Interest**	-	1,004,442	860,318	3,196,322	5,061,082			
Installment payable	_	_	_	655,799	655,799			
Retention payable***	-	_	146,427	1,224,578	1,371,005			
Security deposits***	_	_	221,259	258,731	479,990			
	₽_	₽5,082,217	₽9,340,207	₽24,432,010	₽38,854,434			

\*Excluding the current portion of retention payable and security deposits, lease liability, deposits from pre-selling of condominium units and excess of collections over recognized receivables and other statutory payables.

\*\*Future interest payments.

\*\*\*Presented as part of "Trade and other payables" and "Deposits and other liabilities" accounts in the consolidated statements of financial position.

#### Maturity Profile of Financial Assets and Contract Assets Held for Liquidity Purposes

The table below shows the maturity profile of the Group's financial assets and contract assets based on contractual undiscounted cash flows as at December 31:

	2019						
		Within			Over		
	On Demand	30 Days	31 to 60 Days	61 to 90 Days	90 Days	Total	
Cash and cash equivalents	₽1,574,009	₽4,131,853	₽-	₽-	₽-	₽5,705,862	
Trade receivables from:							
Sale of real estate	-	4,246,548	15,771	13,442	91,752	4,367,513	
Lease	202,107	21,597	6,821	1,389	2,870	234,784	
Contract assets	-	1,592,350	387,929	239,185	19,054,443	21,273,907	
Investment in equity instruments							
at FVOCI	-	-	-	-	41,519	41,519	
Due from related parties	-	_	-	-	400,000	400,000	
	₽1,776,116	₽9,992,348	₽410,521	₽254,016	₽19,590,584	₽32,023,585	

	2018						
		Within			Over		
	On Demand	30 Days	31 to 60 Days	61 to 90 Days	90 Days	Total	
Cash and cash equivalents	₽646,204	₽1,409,276	₽-	₽-	₽-	₽2,055,480	
Trade receivables from:							
Sale of real estate	-	3,677,506	_	_	_	3,677,506	
Lease	336,227	37,795	3,154	-	1,227	378,403	
Contract assets	-	336,126	2,530,540	667,538	19,483,301	23,017,505	
Investment in equity instruments	_	_	_	_			
at FVOCI					23,308	23,308	
	₽982,431	₽5,460,703	₽2,533,694	₽667,538	₽19,507,836	₽29,152,202	

# Capital Management Policy

The primary objective of the Group's capital management is to maximize shareholder value by maintaining a healthy balance between debt and equity (capital) financing in support of its business requirements.

The Group manages its capital structure and makes adjustments to it, in light of changes in economic conditions. To maintain or adjust the capital structure, the Group may adjust the dividend payment to shareholders or issue new shares. No changes were made in the objectives, policies or processes during the years ended December 31, 2019 and 2018.

The Group monitors its capital adequacy using the net debt-to-equity ratio, which is interest-bearing loans and borrowings less cash and cash equivalents divided by equity. The Group's policy is to limit the net debt-to-equity ratio to 1.0x.



The Group is required to maintain debt-to-equity ratio as set forth in the Fixed Rate Corporate Notes Facility Agreement and Bonds. The Agreement provides for a higher debt to equity ratio than the internal limit set by the Group (see Note 16).

	2019	2018
Interest-bearing loans and borrowings	₽25,735,745	₽24,226,816
Less cash and cash equivalents	5,705,862	2,055,480
Net debt	20,029,883	22,171,336
Equity	24,348,794	19,072,096
Net debt-to-equity ratio	0.82	1.16

# 31. Fair Value Measurement

Set out below is a comparison by class of carrying values and fair values of the Group's assets and liabilities for which fair values are determined for measurement and/or disclosure as at December 31, 2019 and 2018.

			2019		
	Carrying Value	Fair Value	Level 1	Level 2	Level 3
Assets					
Investment properties	₽14,419,708	₽27,228,446	₽-	₽7,240,446	₽19,988,000
Due from related parties	400,000	357,420	-	-	357,420
Investment in equity instruments at FVOCI	41,519	41,519	38,211	-	3,308
	₽14,861,227	₽27,627,385	₽38,211	₽7,240,446	₽20,348,728
Liabilities					
Interest-bearing loans and borrowings					
(including noncurrent portion)	₽25,738,348	₽25,965,667	₽-	₽-	₽25,965,667
Installment payable	599,975	641,611	-	-	641,611
Retention payable (including noncurrent portion)	1,371,173	1,356,487	-	-	1,356,487
Security deposits (including noncurrent portion)	445,902	430,447	_	-	430,447
	₽28,155,398	₽28,394,212	₽-	₽-	₽28,394,212
			2018		
	Carrying Value	Fair Value	Level 1	Level 2	Level 3
Assets					
Investment properties (see Note 12)	₽12,517,057	₽25,723,787	₽-	₽6,648,687	₽19,224,000
Investment in equity instruments at FVOCI	23,308	23,308	20,000	_	3,308
	₽12,540,365	₽25,747,095	₽20,000	₽6,648,687	₽19,227,308
Liabilities					
Interest-bearing loans and borrowings					
(including noncurrent portion)	₽24,226,816	₽21,888,599	₽-	₽-	₽21,888,599
Installment payable	571,748	583,511	_	_	583,511
Retention payable (including noncurrent portion)	1,371,005	1,210,777	_	_	1,210,777
Security deposits (including noncurrent portion)	479,990	343,241	_	_	343,241
	₽26,649,559	₽24,026,129	₽_	₽_	₽24,026,129

The following methods and assumptions were used to estimate the fair value of each class of financial instrument for which it is practicable to estimate such value:

Cash and Cash Equivalents, Trade Receivables from Sale of Real Estate, Trade Receivables from Lease, Other Receivables, Restricted Cash, Refundable Deposits and Trade and Other Payables. Due to the short-term nature of transactions, the carrying values of these instruments approximate the fair values as at financial reporting period.



*Investments in Equity Securities.* The fair values of quoted equity securities were determined by reference to published two-way quotes of brokers as at financial reporting date. Unquoted equity securities for which no other reliable basis for fair value measurement is available, were valued at cost, net of impairment, if any.

*Due from Related Parties.* The fair value was calculated by discounting the expected future cash flows at prevailing credit adjusted BVAL interest rate of 3.82% as at December 31, 2019.

*Interest-bearing Loans and Borrowings*. The fair values of fixed rate loans were calculated by discounting the expected future cash flows at prevailing credit adjusted BVAL interest rates ranging 3.1% to 5.2% as at December 31, 2019 and 5.4% to 7.5% as at December 31, 2018.

*Installment Payable.* The fair value of installment payable were calculated by discounting the expected cash flows at prevailing credit adjusted BVAL interest rates ranging from 3.1% to 5.2% as at December 31, 2019 and 5.4% to 7.5% as at December 31, 2018.

*Retention Payable and Security Deposits.* The fair values were calculated by discounting the expected future cash flows at prevailing credit adjusted BVAL interest rates ranging from 3.0% to 5.2% as at December 31, 2019 and 5.4% to 7.5% as at December 31, 2018.

For the years ended December 31, 2019 and 2018, there were no transfers between Level 1 and Level 2 fair value measurements, and no transfers into and out of Level 3 fair value measurements.

	2019	2018	2017
	(In Thousands, Except	Numbers of Shares and	Per Share Data)
Net income attributable to equity holders of the Parent			
Company	₽2,956,553	₽2,571,417	₽2,191,631
Dividends on preferred shares	(1,650)	(1,650)	(1,650)
Net income attributable to common shares (a)	2,954,903	2,569,767	2,189,981
Common shares at beginning of year	6,116,762,198	6,116,762,198	6,116,762,198
Weighted average number of common shares - basic (b)	6,116,762,198	6,116,762,198	6,116,762,198
Dilutive potential common shares under the ESOP	14,626,489	12,158,791	9,513,500
Weighted average number of common shares - diluted (c)	6,131,388,687	6,128,920,989	6,126,275,698
Per share amounts:			
Basic (a/b)	₽0.4831	₽0.4201	₽0.3580
Diluted (a/c)	<b>₽0.4819</b>	₽0.4193	₽0.3575

# 32. Basic/Diluted Earnings Per Share Computation

#### 33. Segment Information

PFRS 8 requires operating segments to be identified on the basis of internal reports about components of the Group that are regularly reviewed by the chief operating decision maker.

For management purposes, the Group's operating segments is determined to be business segments as the risks and rates of return are affected predominantly by differences in the products and services produced. The operating businesses are organized and managed separately according to the nature of the products and services provided, with each segment representing a strategic business unit that offers different products and serves different markets.



The Group manages its operations under the following business segments:

- *Residential Development* is engaged in the development, selling, and property management of all residential projects of the Group. It also includes the operations of the Rockwell Club.
- *Commercial Development* is engaged in the sale, leasing and other related operations in the course of the management of commercial buildings or spaces used for retail and office leasing, including cinema operations.
- *Hotel* segment is engaged in leasing of serviced apartments and management of hotel and resort operations. Its hotel portfolio includes serviced apartments located in Edades Towers and Garden Villas, and The Grove and Joya Lofts and Towers until 2017 where its operations were discontinued.

The Group does not have any customers which constitutes 10% or more of the Group's revenue.

Management monitors the operating results of each business unit separately for the purpose of making decisions about resource allocation and performance assessment. Performance is evaluated based on net income for the year and earnings before interest, taxes and depreciation and amortization, or *EBITDA*. Net income for the year is measured consistent with consolidated net income in the consolidated financial statements. *EBITDA* is measured as net income excluding depreciation and amortization, interest expense and provision for income tax. *EBITDA* is a non-GAAP measure.

The Group centrally manages cash and its financing requirements, income taxes and resource allocation. Resource allocation are measured against profitability among potential investments and made in view of the Group's existing business portfolio.

The President, the Group's chief operating decision maker, monitors operating results of its business segments separately for the purpose of performance assessment and making recommendations to the Board about resource allocation. Segment performance is evaluated based on operating profit or loss and is measured consistently with operating profit and loss in the consolidated financial statements.

Disclosure of the geographical information regarding the Group's revenues from external customers and total assets have not been provided since all of the Group's consolidated revenues are derived from operations within the Philippines.



<u>Business Segments</u> The following tables present information regarding the Group's residential development and commercial development and hotel business segments:

		2019		
-	Residential	Commercial		
	Development	Development	Hotel	Total
Revenue	₽12,937,628	₽2,481,952	₽289,886	₽15,709,466
Costs and expenses	(9,177,936)	(633,610)	(184,890)	(9,996,436)
Share in net income of joint venture and				
associate	14,870	307,867	-	322,737
Other income - net	33	(184)	(11)	(162)
EBITDA	3,774,595	2,156,025	104,985	6,035,605
Depreciation and amortization				(902,091)
Interest expense				(1,357,301)
Gain on bargain purchase				191,069
Gain on remeasurement				58,509
Provision for income tax				(1,018,942)
Consolidated net income				₽3,006,849
Assets and Liabilities				
Segment assets	₽39,566,711	₽527,822	₽436,137	₽40,530,670
Investment properties	-	14,412,263	-	14,412,263
Investment in joint venture and associate	-	2,943,581	-	2,943,581
Property and equipment	3,105,179	1,827,784	685,379	5,618,342
Total assets	₽42,671,890	₽19,711,450	₽1,121,516	₽63,504,856
Segment liabilities	₽33,675,553	₽3,630,357	₽114,301	₽37,420,211
Deferred tax liabilities -net	1,735,851	-	-	1,735,851
	₽35,411,404	₽3,630,357	₽114,301	₽39,156,062
		2018		
_	Residential	Commercial		
		Development	Hotel	Total
	Development	Development		10141
Revenue	Pevelopment ₽13,411,276	<u>₽1,989,530</u>	₽283,489	₽15,684,295
		₽1,989,530	₽283,489 (209,807)	₽15,684,295
Costs and expenses	₽13,411,276	₽1,989,530 (774,885)		
	₽13,411,276	₽1,989,530		₽15,684,295 (10,605,358)
Costs and expenses Share in net income of joint venture and	₽13,411,276	₽1,989,530 (774,885)		₽15,684,295 (10,605,358)
Costs and expenses Share in net income of joint venture and associate	₱13,411,276 (9,620,666) - 3,175	₽1,989,530 (774,885) 270,595 77	(209,807) - 21	₱15,684,295 (10,605,358) 270,595 3,273
Costs and expenses Share in net income of joint venture and associate Other income - net EBITDA	₽13,411,276 (9,620,666) -	₽1,989,530 (774,885) 270,595	(209,807) _	₱15,684,295           (10,605,358)           270,595           3,273           5,352,805
Costs and expenses Share in net income of joint venture and associate Other income - net EBITDA Depreciation and amortization	₱13,411,276 (9,620,666) - 3,175	₽1,989,530 (774,885) 270,595 77	(209,807) - 21	₱15,684,295 (10,605,358) 270,595 3,273 5,352,805 (658,585)
Costs and expenses Share in net income of joint venture and associate Other income - net EBITDA	₱13,411,276 (9,620,666) - 3,175	₽1,989,530 (774,885) 270,595 77	(209,807) - 21	₱15,684,295 (10,605,358) 270,595 3,273 5,352,805 (658,585) (1,161,879)
Costs and expenses Share in net income of joint venture and associate Other income - net EBITDA Depreciation and amortization Interest expense Provision for income tax	₱13,411,276 (9,620,666) - 3,175	₽1,989,530 (774,885) 270,595 77	(209,807) - 21	₱15,684,295 (10,605,358) 270,595 3,273 5,352,805 (658,585) (1,161,879) (965,720)
Costs and expenses Share in net income of joint venture and associate Other income - net EBITDA Depreciation and amortization Interest expense Provision for income tax Consolidated net income	₱13,411,276 (9,620,666) - 3,175	₽1,989,530 (774,885) 270,595 77	(209,807) - 21	₱15,684,295 (10,605,358) 270,595 3,273 5,352,805 (658,585) (1,161,879)
Costs and expenses Share in net income of joint venture and associate Other income - net EBITDA Depreciation and amortization Interest expense Provision for income tax Consolidated net income Assets and Liabilities	₱13,411,276 (9,620,666) - 3,175 3,793,785	₱1,989,530 (774,885) 270,595 77 1,485,317	(209,807) 	₱15,684,295 (10,605,358) 270,595 3,273 5,352,805 (658,585) (1,161,879) (965,720) ₱2,566,621
Costs and expenses Share in net income of joint venture and associate Other income - net EBITDA Depreciation and amortization Interest expense Provision for income tax Consolidated net income Assets and Liabilities Segment assets	₱13,411,276 (9,620,666) - 3,175	₱1,989,530 (774,885) 270,595 77 1,485,317 ₱586,061	(209,807) - 21	₱15,684,295         (10,605,358)         270,595         3,273         5,352,805         (658,585)         (1,161,879)         (965,720)         ₱2,566,621         ₱36,897,701
Costs and expenses Share in net income of joint venture and associate Other income - net EBITDA Depreciation and amortization Interest expense Provision for income tax Consolidated net income Assets and Liabilities Segment assets Investment properties	₱13,411,276 (9,620,666) - 3,175 3,793,785	₱1,989,530 (774,885) 270,595 77 1,485,317	(209,807) 	₱15,684,295 (10,605,358) 270,595 3,273 5,352,805 (658,585) (1,161,879) (965,720) ₱2,566,621
Costs and expenses Share in net income of joint venture and associate Other income - net EBITDA Depreciation and amortization Interest expense Provision for income tax Consolidated net income Assets and Liabilities Segment assets Investment properties Investment in joint venture and	₱13,411,276         (9,620,666)         -         3,175         3,793,785	₱1,989,530 (774,885) 270,595 77 1,485,317 ₱586,061 12,517,057	(209,807) 	<ul> <li>₱15,684,295         <ul> <li>(10,605,358)</li> <li>270,595</li> <li>3,273</li> <li>5,352,805</li> <li>(658,585)</li> <li>(1,161,879)</li> <li>(965,720)</li> <li>₱2,566,621</li> </ul> <li>₱36,897,701</li> <ul> <li>12,517,057</li> </ul> </li> </ul>
Costs and expenses Share in net income of joint venture and associate Other income - net EBITDA Depreciation and amortization Interest expense Provision for income tax Consolidated net income Assets and Liabilities Segment assets Investment properties Investment in joint venture and associate	₱13,411,276 (9,620,666) 3,175 3,793,785 ₱35,964,818 450,000	<ul> <li>₱1,989,530 (774,885) 270,595</li> <li>77 1,485,317</li> <li>₱586,061 12,517,057</li> <li>2,907,375</li> </ul>	(209,807) 	<ul> <li>₱15,684,295         <ul> <li>(10,605,358)</li> <li>270,595</li> <li>3,273</li> <li>5,352,805</li></ul></li></ul>
Costs and expenses Share in net income of joint venture and associate Other income - net EBITDA Depreciation and amortization Interest expense Provision for income tax Consolidated net income Assets and Liabilities Segment assets Investment properties Investment in joint venture and associate Property and equipment	₱13,411,276 (9,620,666) - 3,175 3,793,785 ₱35,964,818 - 450,000 2,457,215	<ul> <li>₱1,989,530 (774,885) 270,595</li> <li>77 1,485,317</li> <li>₱586,061 12,517,057</li> <li>2,907,375 735,640</li> </ul>	(209,807) 	<ul> <li>₱15,684,295         <ul> <li>(10,605,358)</li> <li>270,595</li> <li>3,273</li> <li>5,352,805</li></ul></li></ul>
Costs and expenses Share in net income of joint venture and associate Other income - net EBITDA Depreciation and amortization Interest expense Provision for income tax Consolidated net income Assets and Liabilities Segment assets Investment properties Investment in joint venture and associate	₱13,411,276 (9,620,666) 3,175 3,793,785 ₱35,964,818 450,000	<ul> <li>₱1,989,530 (774,885) 270,595</li> <li>77 1,485,317</li> <li>₱586,061 12,517,057</li> <li>2,907,375</li> </ul>	(209,807) 	<ul> <li>₱15,684,295         <ul> <li>(10,605,358)</li> <li>270,595</li> <li>3,273</li> <li>5,352,805</li></ul></li></ul>
Costs and expenses Share in net income of joint venture and associate Other income - net EBITDA Depreciation and amortization Interest expense Provision for income tax Consolidated net income Assets and Liabilities Segment assets Investment properties Investment in joint venture and associate Property and equipment Total assets	₱13,411,276 (9,620,666) - 3,175 3,793,785 ₱35,964,818 - 450,000 2,457,215 ₱38,872,033	<ul> <li>₱1,989,530 (774,885) 270,595</li> <li>77 1,485,317</li> <li>₱586,061 12,517,057</li> <li>2,907,375 735,640</li> <li>₱16,746,133</li> </ul>	(209,807) 	<ul> <li>₱15,684,295         <ul> <li>(10,605,358)</li> <li>270,595</li> <li>3,273</li> <li>5,352,805</li></ul></li></ul>
Costs and expenses Share in net income of joint venture and associate Other income - net EBITDA Depreciation and amortization Interest expense Provision for income tax Consolidated net income Assets and Liabilities Segment assets Investment properties Investment in joint venture and associate Property and equipment Total assets Segment liabilities	₱13,411,276         (9,620,666)         -         3,175         3,793,785    ₱35,964,818          -         450,000         2,457,215         ₱38,872,033         ₱32,509,116	<ul> <li>₱1,989,530 (774,885) 270,595</li> <li>77 1,485,317</li> <li>₱586,061 12,517,057</li> <li>2,907,375 735,640</li> </ul>	(209,807) 	<ul> <li>₱15,684,295         <ul> <li>(10,605,358)</li> <li>270,595</li> <li>3,273</li> <li>5,352,805</li></ul></li></ul>
Costs and expenses Share in net income of joint venture and associate Other income - net EBITDA Depreciation and amortization Interest expense Provision for income tax Consolidated net income Assets and Liabilities Segment assets Investment properties Investment in joint venture and associate Property and equipment Total assets	₱13,411,276 (9,620,666) - 3,175 3,793,785 ₱35,964,818 - 450,000 2,457,215 ₱38,872,033	<ul> <li>₱1,989,530 (774,885) 270,595</li> <li>77 1,485,317</li> <li>₱586,061 12,517,057</li> <li>2,907,375 735,640</li> <li>₱16,746,133</li> </ul>	(209,807) 	<ul> <li>₱15,684,295         <ul> <li>(10,605,358)</li> <li>270,595</li> <li>3,273</li> <li>5,352,805</li></ul></li></ul>



		2017		
	Residential	Commercial		
	Development	Development	Hotel	Total
Revenue	₽12,566,999	₽1,423,700	₽312,694	₽14,303,393
Costs and expenses	(9,606,601)	(508,093)	(237,262)	(10,351,956)
Share in net income of joint venture	_	264,763	_	264,763
Other loss - net	(1,377)	—	(1)	(1,378)
EBITDA	2,959,021	1,180,370	75,431	4,214,822
Depreciation and amortization				(491,711)
Interest expense				(718,013)
Provision for income tax				(834,541)
Consolidated net income				₽2,170,557

# 34. Supplemental Disclosure of Cash Flow Information

The changes in the Group's liabilities arising from financing activities are as follows:

	January 1,	R	eclassification			
	2019		from		Net	
	(As restated -		Noncurrent	Interest A	Amortization	December 31,
	see Note 3)	<b>Cash Flows</b>	to Current	Expense	of Discount	2019
Current portion of interest-						
bearing loans and						
borrowings	₽5,173,729	(₽5,173,729)	₽5,238,844	₽-	₽-	₽5,238,844
Interest-bearing loans and						
borrowings - net of current						
portion	19,053,087	6,678,930	(5,238,844)	_	3,728	20,496,901
Lease liabilities	627,520	(33,520)	_	43,759	-	637,759
Installment payable	571,748	_	_	_	28,227	599,975
Total liabilities from financing						
activities	₽25,426,084	₽1,471,681	₽	₽43,759	₽31,955	₽26,973,479

	Reclassification					
	January 1,			et Amortization	December 31,	
	2018	Cash Flows	to Current	of Discount	2018	
Current portion of interest-bearing loans and borrowings	₽2,020,014	(₽2,020,014)	₽5,173,729	₽	₽5,173,729	
Interest-bearing loans and		(,,,,)		_		
borrowings - net of current						
portion	17,888,752	6,336,834	(5,173,729)	1,230	19,053,087	
Installment payable	544,957	_	_	26,791	571,748	
Total liabilities from financing						
activities	₽20,453,723	₽4,316,820	₽_	₽28,021	₽24,798,564	

		F	Reclassification		
			from		
	January 1,		Noncurrent	Net Amortization	December 31,
	2017	Cash Flows	to Current	of Discount	2017
Current portion of interest-bearing					
loans and borrowings	₽1,711,506	(₽1,711,506)	₽2,020,014	₽-	₽2,020,014
Interest-bearing loans and					
borrowings - net of current					
portion	13,922,440	5,992,979	(2,020,014)	6,653	17,902,058
Installment payable	521,054	_	_	23,903	544,957
Total liabilities from financing					
activities	₽16,155,000	₽4,281,473	₽	₽30,556	₽20,467,029



# 35. Events After the Reporting Period

In a move to contain the COVID-19 outbreak, on March 13, 2020, the Office of the President of the Philippines issued a Memorandum directive to impose stringent social distancing measures in the National Capital Region effective March 15, 2020. On March 16, 2020, Presidential Proclamation No. 929 was issued, declaring a State of Calamity throughout the Philippines for a period of six (6) months and imposed an enhanced community quarantine (ECQ) throughout the island of Luzon until April 12, 2020, which was subsequently extended to May 15, 2020. Upon lifting of ECQ on May 16, 2020, modified ECQ has been implemented until May 30, 2020 and general community quarantine until June 30, 2020. These measures have caused disruptions to businesses and economic activities, and its impact on businesses continue to evolve.

The Group considers the events surrounding the outbreak as a non-adjusting subsequent event, which does not impact its financial position and performance as of and for the year ended December 31, 2019. However, the outbreak could have a material impact on its 2020 financial results and even periods thereafter. Considering the evolving nature of this outbreak, the Group cannot determine at this time the impact to its consolidated financial position, performance and cash flows. The Group will continue to monitor the situation.



# **ROCKWELL LAND CORPORATION**

# INDEX TO SUPPLEMENTARY SCHEDULES Form 17-A, Item 7

Suppl	ementary Schedules	Page No.
Repor	t of Independent Public Accountants on Supplementary Schedules	ii
A.	Amounts Receivable from Directors, Officers, Employees, Related Parties and Principal Stockholders (Other than Related Parties)	iii
B.	Accounts Receivable from Related Parties which are eliminated during the Consolidation Period	iv
C.	Long-Term Debt	V
D.	Indebtedness to Related Parties (Long-Term Loans from Related Companies)	vii
E.	Guarantees of Securities of Other Issuers	viii
F.	Capital Stock	ix
G.	Reconciliation of Retained Earnings Available for Dividend Declaration	X
H.	Map of Relationships of Companies within the Group	xi
I.	Schedule of Financial Soundness Indicators	xiv



SyCip Gorres Velayo & Co. 6760 Ayala Avenue 1226 Makati City Philippines Tel: (632) 891 0307 Fax: (632) 819 0872 ey.com/ph BOA/PRC Reg. No. 0001, October 4, 2018, valid until August 24, 2021 SEC Accreditation No. 0012-FR-5 (Group A), November 6, 2018, valid until November 5, 2021

# INDEPENDENT AUDITOR'S REPORT ON SUPPLEMENTARY SCHEDULES

The Stockholders and the Board of Directors Rockwell Land Corporation 2F 8 Rockwell Hidalgo Drive, Rockwell Center Makati City

We have audited in accordance with Philippine Standards on Auditing, the consolidated financial statements of Rockwell Land Corporation and its subsidiaries as at December 31, 2019 and 2018, and for each of the three years in the period ended December 31, 2019, included in this Form 17-A and have issued our report thereon dated June 25, 2020. Our audits were made for the purpose of forming an opinion on the basic financial statements taken as a whole. The schedules listed in the Index to the Consolidated Financial Statements and Supplementary Schedules are the responsibility of the Company's management. These schedules are presented for purposes of complying with the Revised Securities Regulation Code Rule 68, and are not part of the basic financial statements. These schedules have been subjected to the auditing procedures applied in the audit of the basic financial statements and, in our opinion, fairly state, in all material respects, the information required to be set forth therein in relation to the basic financial statements taken as a whole.

SYCIP GORRES VELAYO & CO.

Alacapinlac

Gaile A. Macapinlac Partner CPA Certificate No. 98838 SEC Accreditation No. 1621-AR-1 (Group A), November 11, 2019, valid until November 10, 2022 Tax Identification No. 205-947-572 BIR Accreditation No. 08-001998-126-2019, November 27, 2019, valid until November 26, 2022 PTR No. 8125254, January 7, 2020, Makati City

June 25, 2020





SyCip Gorres Velayo & Co. 6760 Ayala Avenue 1226 Makati City Philippines Tel: (632) 891 0307 Fax: (632) 819 0872 ey.com/ph BOA/PRC Reg. No. 0001, October 4, 2018, valid until August 24, 2021 SEC Accreditation No. 0012-FR-5 (Group A), November 6, 2018, valid until November 5, 2021

# INDEPENDENT AUDITOR'S REPORT ON COMPONENTS OF FINANCIAL SOUNDNESS INDICATORS

The Stockholders and the Board of Directors Rockwell Land Corporation 2F 8 Rockwell Hidalgo Drive, Rockwell Center Makati City

We have audited in accordance with Philippine Standards on Auditing, the consolidated financial statements of Rockwell Land Corporation and its subsidiaries as at December 31, 2019 and 2018 and for each of the three years in the period ended December 31, 2019, included in this Form 17-A, and have issued our report thereon dated June 25, 2020. Our audits were made for the purpose of forming an opinion on the basic financial statements taken as a whole. The Supplementary Schedule on Financial Soundness Indicators, including their definitions, formulas, calculation, and their appropriateness or usefulness to the intended users, are the responsibility of the Company's management. These financial soundness indicators are not measures of operating performance defined by Philippine Financial Reporting Standards (PFRS) and may not be comparable to similarly titled measures presented by other companies. This schedule is presented for the purpose of complying with the Revised Securities Regulation Code Rule 68 issued by the Securities and Exchange Commission, and is not a required part of the basic financial statements prepared in accordance with PFRSs. The components of these financial soundness indicators have been traced to the Company's financial statements as at December 31, 2019 and 2018 and for each of the three years in the period ended December 31, 2019 and no material exceptions were noted.

SYCIP GORRES VELAYO & CO.

aile A. Alacapinlae

Gaile A. Macapinlac Partner CPA Certificate No. 98838 SEC Accreditation No. 1621-AR-1 (Group A), November 11, 2019, valid until November 10, 2022 Tax Identification No. 205-947-572 BIR Accreditation No. 08-001998-126-2019, November 27, 2019, valid until November 26, 2022 PTR No. 8125254, January 7, 2020, Makati City

June 25, 2020



# ROCKWELL LAND CORPORATION AND SUBSIDIARIES SCHEDULE A – AMOUNTS RECEIVABLE FROM DIRECTORS, OFFICERS, EMPLOYEES, RELATED PARTIES AND PRINCIPAL STOCKHOLDERS (OTHER THAN RELATED PARTIES) As of December 31, 2019

Name	Beginning	Additions	Deductions	Ending balance		Total
	balance			Current	Non-Current	
Accounts						
Receivable						
Officers &	₽74,252,167	₽169,118,468	₽117,308,698	₽108,406,708	₽17,655,229	₽126,061,937
Directors						
Employees	184,658,132	89,756,643	29,521,707	71,808,793	173,084,275	244,893,068
		. ,		. ,		
TOTAL	₽258,910,299	₽258,857,112	₽146,830,405	<b>₽180,215,502</b>	₽190,739,504	₽370,955,005

# ROCKWELL LAND CORPORATION AND SUBSIDIARIES SCHEDULE B – ACCOUNTS RECEIVABLE FROM RELATED PARTIES WHICH ARE ELIMINATED DURING THE CONSOLIDATION OF FINANCIAL STATEMENTS As of December 31, 2019

Name and Designation of Debtor	Beginning balance	Additions	Amounts Collected	Current	Non-Current	Ending balance
Rockwell Leisure Club Inc.	(₽5,411,062)	25,665,882	10,903,891	9,350,929	_	₽9,350,929
Rockwell Integrated Property Services, Inc.	₽1,842,235	107,908,698	86,305,027	23,445,906		₽23,445,906
Rockwell Primaries Development Corporation	₽ 2,364,092,060	372,030,883	118,941,449	_	2,617,181,494	₽2,617,181,494
Stonewell Property Development Corporation	₽987,497	681,831	-	1,669,328	-	₽1,669,328
Primaries Properties Sales Specialists Inc.	₽1,678,205	5,893,150	-	7,571,355	_	₽7,571,355
Rockwell Hotels & Leisure Management Corp	₽6,070,141	63,338,030	38,482,200	30,925,971	_	₽30,925,971
Retailscapes, Inc.	₽379,924,154	217,193,022	-	_	597,117,176	₽597,117,176
Rockwell MFA Corp.	₽204,229,270	503,173,687	220,464,715	486,938,242	_	₽486,938,242
Rockwell Carmelray Development Corp	₽-	69,880,695	(3,993,560)	73,874,255	_	₽73,874,255

# ROCKWELL LAND CORPORATION AND SUBSIDIARIES SCHEDULE C – LONG TERM DEBT As of December 31, 2019

Title of Issue & Type of Obligation	Amount Authorized by Indenture	Current Portion of Long-Term Debt	Long-Term Debt (net of Current Portion)	Average Interest Rate	No. of Periodic Installments	Maturity Date
Philippine Peso, 7-Year FRCN due 2020	10,000,000,000	1,528,000,000	-	4.85%	1	01/07/2020
Philippine Peso, 7-year & 1 quarter fixed- rate retail peso bonds due on		1,020,000,000				
2021 Philippine Peso, 7-year fixed-rate loan	5,000,000,000	-	5,000,000,000	5.09%	1	02/15/2021
due 2023	1,000,000,000	147,200,000	632,000,000	4.44%	14	03/17/2023
						08/10/2024
Philippine						09/29/2024
Peso, 7-year fixed-rate loan				5.87%-		10/26/2024
due 2024	4,000,000,000	574,736,842	3,351,578,947	7.02%	20	12/22/2024
Philippine						11/20/2026
Peso, 7-year fixed-rate loan				4.34%-		11/20/2026
due 2026	4,000,000,000	-	4,000,000,000	5.55%	20	12/23/2026
						05/31/2026
						06/17/2026
Philippine						06/17/2026
Peso, 10-year fixed-rate loan				5%-		06/17/2026
due 2026	3,500,000,000	316,322,581	2,710,693,548	6.24%	26	06/17/2026
Philippine			, , , ,			01/28/2020
Peso, 2-Year fixed-rate notes				5.68%-		04/25/2020
due 2020	1,319,795,656	977,195,528	-	5.08%- 6.00%	1	03/23/2020
					5	03/15/2021
					6	04/06/2021
					17	05/31/2021
					18	06/29/2021
					7	07/12/2021
					1	01/15/2020
					1	08/22/2021
Philippine					20	08/30/2021
Peso, 3-Year fixed-rate notes				5.75%-	1	09/27/2021
due 2021	3,526,804,013	576,213,343	2,060,795,874	5.75%- 6.5%	1	10/12/2021
Philippine Peso, 3-Year fixed-rate notes						06/15/2022
due 2022	1,061,750,091	224,040,096	678,937,518	6.25%	33	09/20/2022

Title of Issue & Type of Obligation	Amount Authorized by Indenture	Current Portion of Long-Term Debt	Long-Term Debt (net of Current Portion)	Average Interest Rate	No. of Periodic Installments	Maturity Date
Philippine						
Peso, 4-year						
fixed-rate loan						
due 2022	105,600,000	-	105,600,000	7.15%	1	12/31/2022
Philippine						09/14/2021
Peso, 2-Year						09/20/2021
fixed-rate notes	026 402 427		006 266 722	50/ ( 250/	0	
due 2021	926,402,437	-	906,266,723	5%-6.25%	9	06/23/2021
Philippine Peso, 1-Year						07/15/2020
floating-rate				4.8%-		10/29/2020
notes due 2020	750,000,000	750,000,000	_	5.75%	1	10/23/2020
Philippine	,,,,,,,,,,,,,,,,,,,,,,,,,,,,,,,,,,,,,,,	100,000,000		0.110710	-	10/20/2020
Peso, 7-year						
floating-rate						
loan due 2023	500,000,000	73,600,000	334,400,000	4.11%	14	06/28/2023
Philippine						
Peso, 10-year						
floating-rate						
loan due 2026	1,000,000,000	90,400,000	774,600,000	4.10%	26	03/17/2026

# ROCKWELL LAND CORPORATION AND SUBSIDIARIES SCHEDULE D – INDEBTEDNESS TO RELATED PARTIES (LONG-TERM LOANS FROM RELATED COMPANIES) As of December 31, 2019

Name of Related Party	Beginning balance	Ending balance
N/A	N/A	N/A

# **ROCKWELL LAND CORPORATION AND SUBSIDIARIES** SCHEDULE E – GUARANTEES OF SECURITIES OF OTHER ISSUERS As of December 31, 2019

Name of Issuing Entity of Securities Guaranteed by the Company for which this Statement is filed	Title of Issue of Each Class of Securities Guaranteed	Total Amount Guaranteed & Outstanding	Amount owed by Person for which Statement is filed	Nature of Guarantee
N/A	N/A	N/A	N/A	N/A

# ROCKWELL LAND CORPORATION AND SUBSIDIARIES SCHEDULE F – CAPITAL STOCK As of December 31, 2019

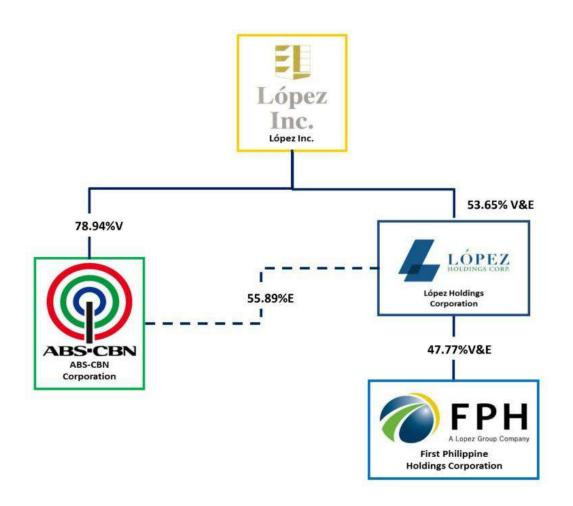
				Numb	er of Shares Held	By
Title of Issue	Number of Shares Authorized	Number of Shares Issued and Outstanding	Number of Shares Reserved for Options, Warrants, Conversions, and Other Rights	Related Parties	Directors, Officers and Employees	Others
Common Shares	8,890,000,000	6,116,762,198(a)	45,408,000	5,296,015,375	24,710,975	796,035,848
Preferred Shares	11,000,000,000	2,750,000,000	0	2,750,000,000	0	0

(a) Net of treasury shares of 126,620,146

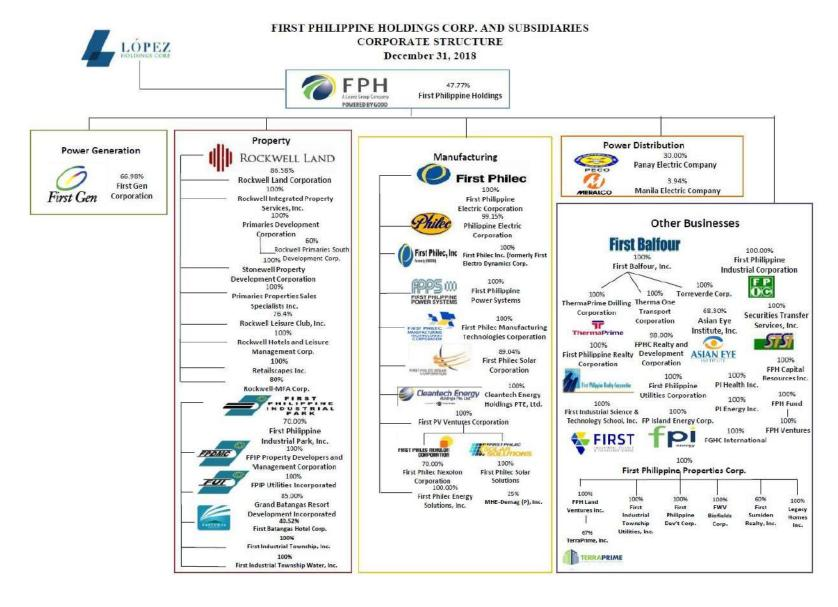
# ROCKWELL LAND CORPORATION AND SUBSIDIARIES SCHEDULE G – RECONCILIATION OF RETAINED EARNINGS AVAILABLE FOR DIVIDEND DECLARATION As of December 31, 2019 Amount in thousands

	Amount
Unappropriated retained earnings, beginning	₽5,100,976
Adjustments:	
Effect of adoption of new accounting standard	
(See adjustments in previous year's reconciliation)	(375,652)
Unappropriated retained earnings, as adjusted to available for dividend	
distribution, beginning	4,725,324
Add:	
Net income during the year closed to retained earnings	2,242,318
Less:	
Dividend declaration	(504,945)
Unappropriated retained earnings available for dividend,	
as adjusted, ending	₽6,462,697


ROCKWELL LAND CORPORATION AND SUBSIDIARIES SCHEDULE H - MAP OF RELATIONSHIPS OF COMPANIES WITHIN THE GROUP(A) As of December 31, 2019



### ROCKWELL LAND CORPORATION AND SUBSIDIARIES SCHEDULE H – MAP OF RELATIONSHIPS OF COMPANIES WITHIN THE GROUP (B) As of December 31, 2019



### ROCKWELL LAND CORPORATION AND SUBSIDIARIES SCHEDULE H – MAP OF RELATIONSHIPS OF COMPANIES WITHIN THE GROUP(C) As of December 31, 2019



### **ROCKWELL LAND CORPORATION AND SUBSIDIARIES SCHEDULE I – Schedule of Financial Soundness Indicators** As of December 31, 2019

KPI	2019	2018	2017
EBITDA (P)	6.0 billion	5.4 billion	4.2 billion
Current Ratio (x)	2.47	2.17	2.85
Net DE Ratio (x)	0.82	1.16	1.02
Asset to Equity Ratio (x)	2.61	2.97	2.82
Interest coverage ratio (x)	4.17	4.62	5.49
ROA	5.00%	4.91%	4.92%
ROE	13.85%	14.26%	13.31%
EPS (P)	0.48	0.42	0.36

Notes:

(1) EBITDA [Net Income + (Interest Expense, Provision for Income Tax, Depreciation & Amortization)]

(2) Current ratio [Current assets/Current liabilities]

(3) Net debt to equity ratio [(Total Interest bearing debt)-(Cash and cash equivalents) / Total Equity]

(4) Assets to Equity Ratio [Total Assets/Total Equity]

(5) Interest coverage ratio [EBITDA/ Total interest payments]

(6) ROA [Net Income/Average Total Assets]

(7) ROE [Net Income/ Average Total Equity]

(8) EPS [Net Income/number of common shares outstanding]



# **Report of the Audit Committee**

(For the year ended December 31, 2019)

The Audit Committee's roles and responsibilities are defined in the Corporate Governance Manual of Rockwell Land Corporation and the Audit Committee Charter. We assist the Board of Directors in fulfilling its oversight responsibility to the shareholders relating to: a) Integrity of financial statements and the financial reporting process; b) Appointment, re-appointment, remuneration, qualifications, independence and performance of independent auditor; c) Effectiveness of internal control system; d) Review of the sufficiency and effectiveness of the risk management process; and e) Oversight on Internal Audit function. We confirm that:

- 1) An Independent Director chairs the Audit Committee. Two out of the three members of the Audit Committee are independent directors;
- We had five Committee meetings during the year, four regular meetings and one special committee meeting, all
  of which are in-person meetings;
- We have reviewed and approved the 2019 Internal Audit Plan, including its scope, resources and the subsequent changes thereto;
- We have reviewed and discussed the reports of the Internal Auditors, ensuring that management is taking appropriate corrective actions in a timely manner, including addressing internal controls and compliance issues;
- 5) We have discussed and approved the overall scope and audit plan of SGV & Co. for the audit of 2019 Financial Statements. We have also discussed the results of their audits and their assessment of Rockwell Land's internal control and the overall quality of the financial reporting process;
- 6) We have reviewed and discussed the quarterly unaudited financial statements and year-end audited financial statements of Rockwell Land with the Management and SGV & Co.;

These activities were performed in the following context:

- The management has the primary responsibility for the financial statements and the financial reporting process; and
- That SGV & Co. is responsible for expressing an opinion on the conformity of Rockwell Land's consolidated financial statements with the Philippine Financial Reporting Standards.
- 7) For the year ended December 31, 2019, Rockwell Land has engaged its independent auditor, SGV & Co. to do other audit related and non-audit services aside from the conduct of year-end financial audit. Such engagements were presented to and reviewed by the Audit Committee and concluded that the nature and scope are not incompatible with their role as independent auditor and the related fees are not significant to impair their independence;
- We have reviewed the report on regulatory compliance and ensured that appropriate timely actions are taken and requirements are complied with;
- We have reviewed and approved the Management Representation letter for the year ended December 31, 2019 before submission to our external auditor.

Based on the reviews and discussions undertaken, and subject to the limitations on our roles and responsibilities referred to above, the Audit Committee recommends to the Board of Directors that the audited financial statements be included in the Annual Report for the year ended December 31, 2019 for filing with the Securities and Exchange Commission (SEC) and the Philippine Stock Exchange (PSE). We are also recommending to the Board of Directors the re-appointment of SGV & Co., as Rockwell Land Corporation's independent auditor for 2020 based on the review of its performance and qualifications.

March 12, 2020

OSCAR J. HILADO

OSCAR J. HILADO Chairman

FRANCIS GILES B. PUNO Member

# ANNEX G

# **COVER SHEET**



Company Name

R	0	С	K	W	E	L	L		L	A	N	D	С	0	R	Р	0	R	A	Т	Ι	0	N	A	N	D	
S	U	B	S	Ι	D	Ι	A	R	Ι	E	S																

Principal Office (No./Street/Barangay/City/Town/Province)

2	F	,	8		R	0	С	K	W	E	L	L	,		H	Ι	D	A	L	G	0		D	R	Ι	V	E	
R	0	С	K	W	E	L	L		С	E	N	Т	E	R	,		Μ	A	K	A	Т	Ι		С	Ι	Т	Y	

Form Type

 1
 7
 Q

Department requiring the report

Secondary License Type, If Applicable

N	/	A	

#### **COMPANY INFORMATION**



Ground Floor, East Podium, Joya Lofts & Towers, 28 Plaza Drive, Rockwell Center, Makati City 1200

Note: In case of death, resignation or cessation of office of the officer designated as contact person, such incident shall be reported to the Commission within thirty (30) calendar days from the occurrence thereof with information and complete contact details of the new contact person designated.

**SEC Number:** File Number:

### **ROCKWELL LAND CORPORATION**

(Company's Full Name)

2<sup>nd</sup> Floor 8 Rockwell, Hidalgo Drive, Rockwell Center, Makati City 1200

(Company's Address)

(632) 793-0088

(Telephone Number)

March 31, 2020

(Quarter Ending)

SEC Form 17-Q Quarterly Report

(Form Type)

# SECURITIES AND EXCHANGE COMMISSION SEC FORM 17-QA

### QUARTERLY REPORT PURSUANT TO SECTION 17 OF THE SECURITIES REGULATION CODE AND SRC RULE 17(2)(b) THEREUNDER

- For the quarterly period ended March 31, 2020
- Commission Identification Number 62893
- BIR Tax Identification Number 004-710-062-000
- Exact name of issuer as specified in its charter: **<u>ROCKWELL LAND CORPORATION</u>**
- Province, country or other jurisdiction of incorporation or organization: **Philippines**
- Industry Classification Code: \_\_\_\_\_(SEC Use Only)
- Address of issuer's principal office and postal code: **2F**, **8** Rockwell, Hidalgo Drive, Rockwell Center, Makati City 1200
  - Issuer's telephone number, including area code: (632) 793-0088
- Former name, former address, former fiscal year, if changes since last report: <u>The Garage at Rockwell Center, Estrella St. Makati City 1200</u>
- Securities registered pursuant to Sections 8 and 12 of the Code, or Sections 4 and 8 of the RSA

Title of each class	Number of shares issued and outstanding
Common shares	6,243,382,344
Peso retail bonds	5,000,000,000

### Amount of Debt Outstanding Php24,685,732,132 (1st Quarter 2020)

 Are any or all of the securities listed on a Stock Exchange? Yes [X]No [ ]

Stock Exchange:	Philippine Stock Exchange
Securities Listed:	Common shares

- Indicate by check mark whether the registrant:
- (a) has filed all reports required to be filed by Section 17 of the Code and SRC Rule 17 thereunder or Sections 11 of the RSA and RSA Rule 11(a)-1 thereunder, and Sections 26 and 141 of the Corporation Code of the Philippines, during the preceding twelve (12) months (or for such shorter period the registrant was required to file such reports)

Yes [X]No [ ]

(b) has been subject to such filing requirements for the past ninety (90) days. Yes **[X]**No []

# **TABLE OF CONTENTS**

# Page No.

### PART I – FINANCIAL INFORMATION

Item 1. Financial Statements

<ul> <li>Consolidated Statement of Financial Position as of March 31, 2020 and December 31, 2019</li> </ul>	4
<ul> <li>Consolidated Statement of Income for the Three Months Ended March 31, 2020 and March 31, 2019</li> </ul>	5
<ul> <li>Consolidated Statement of Changes in Equity for the Three Months Ended March 31, 2020 and March 31, 2019</li> </ul>	6
<ul> <li>Consolidated Cash Flow Statement for Three Months Ended March 31, 2020 and March 31, 2019</li> <li>Notes to Consolidated Financial Statements</li> </ul>	7 8
Item 2. Management's Discussion and Analysis of Financial Condition and Results of Operation	29

# PART II – OTHER INFORMATION

Item 3. Other Notes and Disclosures	33
SIGNATURE	44

### PART I – FINANCIAL INFORMATION Item 1. Financial Statements

### **ROCKWELL LAND CORPORATION AND SUBSIDIARIES**

### CONSOLIDATED STATEMENTS OF FINANCIAL POSITION

(Amounts in millions)

	March 31, 2020 Unaudited	December 31, 2019 Audited
ASSETS	Chaudited	Audicu
Cash & Cash Equivalents	₽3,766	₽5,706
Trade and other receivables	5,275	4,823
Contract assets	6,522	6,873
Real Estate Inventories	11,994	12,017
Advances to contractors	1,527	1,565
Other Assets	2,172	2,119
Total Current Assets	31,256	33,103
Investment Properties	15,170	14,412
Contract assets - net of current portion	6,466	6,278
Property & Equipment - net	5,820	5,618
Investment in Joint Venture and Associate	3,026	2,944
Investment in Equity Instruments	42	42
Deferred Tax Assets	88	46
Other Non-current Asset	1,032	1,063
Total Non-current Assets	31,644	30,403
TOTAL ASSETS	<u> </u>	₽63,506
	101,000	1 05,500
LIABILITIES & EQUITY		
Trade and Other Payables	₽7,735	₽7,488
Current Loans Payable	7,109	5,239
Current Installment Payable	607	600
Income Tax Payable	-	73
Total Current Liabilities	15,451	13,400
Non-current Loans Payable & Bonds Payable	17,577	20,497
Deferred Tax Liabilities	1,701	1,737
Accrued Pension Costs	222	211
Lease liability	620	606
Deposit & Other Liabilities	2,353	2,700
Total Non-Current Liabilities	22,473	25,757
Total Liabilities	37,924	39,157
Equity Attributable to Equity Holders of the Parent Company		
Capital Stock	6,271	6,271
Capital in excess of par value	28	28
Share Based Payment	70	7(
Other comprehensive income	17	17
Other Equity Adjustments	540	540
Retained Earnings		
Appropriated	9,000	7,000
Unappropriated	6,048	7,394
	21,974	21,320
Less cost of treasury shares	(185)	(185)
Total Equity Attributable to Equity Holders of the Parent Company	21,789	21,135
Attributable to Non-controlling interests	3,187	3,214
Total Equity	24,976	24,349
TOTAL LIABILITIES & EQUITY	<b>₽62,900</b>	₽63,506
See accompanying Notes to Financial Statements	·	

# **ROCKWELL LAND CORPORATION AND SUBSIDIARIES**

# CONSOLIDATED STATEMENTS OF COMPREHENSIVE INCOME

(Amounts in millions)

	2020 Unaudited	2019 As Restated*
	January 1 to March 31	January 1 to March 31
REVENUES		
Sale of condominium units	₽2,061	₽2,331
Finance Revenue	512	455
Lease Income	414	440
Room Revenues	41	53
Cinema Revenues	31	53
Others	158	159
	3,217	3,491
EXPENSES		
Cost of real estate	1,281	1,483
General and administrative expense	491	482
Selling expenses	186	288
	1,957	2,253
INCOME BEFORE OTHER INCOME		
(EXPENSES)	1,260	1,239
OTHER INCOME (EXPENSES)		
Interest expenses	(339)	(320)
Share in net losses (income) of joint venture	83	72
Foreign exchange (gain) loss- net	(1)	2
	(257)	(246)
INCOME BEFORE INCOME TAX	1,004	992
PROVISION FOR INCOME TAX	270	268
NET INCOME	734	724
OTHER COMPREHENSIVE INCOME	-	
TOTAL COMPREHENSIVE INCOME	<b>₽734</b>	₽724
Net Income Attributable to:		
Equity holders of the Parent Company	654	718
Non-controlling Interests	80	6
Non-controlling interests	80	0
TOTAL	734	724
IUIAL	754	/24
Total Comprehensive Income Attributable to:	~ <b>-</b> ·	
Equity holders of Rockwell Land Corporation	654	718
Non-controlling Interests	80	6
TOTAL	734	724
Basic/Diluted Earnings per Share (Note 8)	0.11	0.12

See accompanying Notes to Financial Statements \*Restatement to reflect impact of PFRS 15 & 16

# ROCKWELL LAND CORPORATION AND SUBSIDIARIES CONSOLIDATED STATEMENTS OF CHANGES IN EQUITY

(Amounts in millions)

			Equity	Attributab	le to Equity I	Holders of the Par	ent Company				
	Capital Stock	Additional Paid-in Capital	Other compre hensive	Other Equity Adjust	Share- based Payments	Retained	1 Earnings	Treasury Shares	Total	Equity Attributable to Non- Controlling	Total Equity
		Capital	income	ments	Plan	Appropriated	Unappropriated			Interests	
At December 31, 2019 (Audited)	6,271	28	17	540	70	7,000	7,394	(185)	21,135	3,214	24,349
Net income							654		654	80	734
Other comprehensive income (loss)							-		-	-	-
Total comprehensive income for the year	-	-	-	-	-	-	654		654	80	734
Appropriations						2,000	(2,000)		-		-
Subsidiary's payment of dividends to NCI										(32)	(32)
Subsidiary's purchase of preferred shares from NCI										(75)	(75)
At Mar. 31, 2020 (Unaudited)	6,271	28	17	540	70	9,000	6,048	(185)	21,789	3,294	24,976
At December 31, 2018 (Audited)	6,271	28	12	291	70	7,000	5,048	(185)	18,535	567	19,012
Net income							718		718	6	724
Other comprehensive income (loss)							-		-	-	-
Total comprehensive income for the year	-	-	-	-	-	-	718		718	6	724
At Mar. 31, 2019 (Unaudited)	6,271	28	12	291	70	7,000	6,485	(185)	19,253	573	19,826

# **ROCKWELL LAND CORPORATION AND SUBSIDIARIES**

### CONSOLIDATED STATEMENT OF CASH FLOWS

(Amounts in millions)

	January 1 to M	arch 31
	2020 Unaudited	2019 Audited
CASH FLOWS FROM OPERATING ACTIVITIES		
Income before income tax	<b>₽1,004</b>	₽992
Adjustments for:		
Interest income	(378)	(358)
Depreciation and amortization	195	164
Interest expense	339	326
Share in net income of joint venture	(83)	(72)
Pension costs	20	13
Operating income before working capital changes	1,096	1,065
Decrease (increase) in:		
Trade and other receivables	987	3,105
Contract assets	163	(485)
Land and development costs	(618)	(439)
Advances to contractors	52	44
Other current assets	(236)	81
Increase (decrease) in:		
Trade and other payables	(370)	(2,022)
Net cash generated from operations	1,074	1,349
Income taxes paid	(126)	(419)
Interest paid	(399)	(312)
Net cash provided by (used in) operating activities	549	618
CASH FLOWS FROM INVESTING ACTIVITIES		
Acquisitions of:		
Property and equipment	(67)	(163)
Investment properties	(471)	(37)
Interest received	4	35
Net cash used in investing activities	(534)	(165)
CASH FLOWS FROM FINANCING ACTIVITIES	· · · · · · · · · · · · · · · · · · ·	
Payments of:		
Bank loans	(4,110)	(1,550)
Installment Payable	7	7
Subsidiary's payment of dividends to NCI	(32)	_
Subsidiary's purchase of preferred shares from NCI	(75)	-
Availments of loans and borrowings	3,000	698
Increase in deposits and other liabilities	(745)	55
Net cash provided by (used in) financing activities	(1,956)	(790)
EFFECT OF EXCHANGE RATE CHANGES AND		(
CASH EQUIVALENTS	-	-
NET INCREASE (DECREASE) IN CASH AND CASH		
EQUIVALENTS	(1,940)	(337)
CASH AND CASH EQUIVALENTS AT BEGINNING OF YEAR	5,706	2 055
CASH AND CASH EQUIVALENTS AT END OF	5,700	2,055
PERIOD	<b>P3,766</b>	₽1,718
See accompanying Notes to Financial Statements		

# **ROCKWELL LAND CORPORATION AND SUBSIDIARIES** NOTES TO FINANCIAL STATEMENTS

### 1. Corporate Information

Rockwell Land Corporation ("Rockwell Land" or "The Company is incorporated in the Philippines and is engaged in real estate development and sale or lease of condominium and commercial units and lots. The Company's corporate life is 50 years and can be extended for another 50 years on or within five years before the expiration of its term.

Effective April 18, 2017, the Parent Company's principal office address changed from The Garage at Rockwell, Estrella St., Rockwell Center, Makati City to 2F 8 Rockwell, Hidalgo Drive, Rockwell Center, Makati City.

As of January 1, 2012, Rockwell Land was owned by Manila Electric Company (Meralco) (51%) and First Philippine Holdings Corporation (FPH) (49%). On February 27, 2012, the Board of Directors (BOD) of Meralco approved the declaration of its 51% ownership in the Company as a property dividend in favor of common stockholders of record as of March 23, 2012, except for foreign common shareholders who will be paid the cash equivalent of the property dividend. Consequently, the Company became a public company having more than 200 shareholders. The property dividend was paid on May 11, 2012 wherein FPH received property dividends from Meralco in the form of 125,079,016 common shares of the Company. On the same date, the Company acquired 126,620,146 common shares from Meralco, representing the foreign shareholders' entitlement from the property dividend distribution, at  $\mathbb{P}1.4637$  per share. The Company was listed in the Philippine Stock Exchange (PSE) on May 11, 2012.

On June 28, 2012 and July 27, 2012, FPH purchased additional shares of the Company from Beacon Electric Asset Holdings, Inc. and San Miguel Corporation, respectively. As of March 31, 2020, FPH owns 86.58% of the Company.

Rockwell Integrated Property Services, Inc. (RIPSI), a wholly owned subsidiary of the Company, is incorporated in the Philippines to establish, own, manage, operate and carry on the business of maintaining and cleaning buildings and other facilities.

Rockwell Primaries Development Corporation ("Rockwell Primaries", formerly Primaries Development Corporation) a wholly owned subsidiary of the Company, was incorporated last September 2012 to primarily cater to the broader market under a 2<sup>nd</sup> brand "Primaries". The subsidiary envisions itself to be the preferred developer in terms of providing exceptional and quality living at a more affordable price. The Securities and Exchange Commission approved the change in name to Rockwell Primaries Development Corporation on July 3, 2014 and was subsequently registered in Bureau of Internal Revenue on July 15, 2014.

Stonewell Development Corporation Inc., a wholly owned subsidiary of the Company, was incorporated on September 2012 to develop socialized housing for the Parent Company.

Primaries Properties Sales Specialist Inc., a wholly owned subsidiary of the Company, was incorporated on November 2012 primarily to act as the sales and marketing arm of Rockwell Primaries.

Rockwell Hotels & Leisure Management Corp. (Rockwell Hotels), a wholly owned subsidiary of the Company, was incorporated on June 2013 to manage and engage in the general business of hotel, resort, club, recreational center, apartment and other allied businesses.

Retailscapes Inc., a wholly owned subsidiary of the Company, was incorporated in November 2014 to develop and operate the pocket retail projects of the Company.

The Company entered into a Joint Venture Agreement with Mitsui Fudosan (Asia) Pte. Ltd. (Mitsui) to develop the residential component of its project in Quezon City called "the Arton by Rockwell". In accordance with the Agreement, Rockwell MFA Corp. (RMFA) was incorporated on August 2017 by the

Company and Mitsui through SEAI Metro Manila One, Inc. (MFAP) to handle the development of the Project. The Company owns 80% interest of RMFA as at March 31, 2020.

In 2019, Rockwell Land Corporation (the Parent Company) acquired additional 37.6% interest in Rockwell Carmelray Development Corporation (RCDC) for an aggregate purchase price of P2,409.0 million. As of March 31, 2020, the Parent Company now holds 53.06% of the common and preferred shares of RCDC. The Parent Company accounted for its acquisition of RCDC as a business combination using the 'acquisition' method.

The Company also has 76.23% ownership in Rockwell Leisure Club Inc. (RLCI). RLCI is a non-profit premier leisure club created to complement Rockwell Land's exclusive lifestyle concept. Opened in December 1999, RLCI offers its resident members and proprietary shareholders a first-class social, sports and recreational facility within the Rockwell Center.

### 2. Summary of Significant Accounting and Financial Reporting Policies

#### **Basis of Preparation**

The accompanying consolidated financial statements have been prepared on a historical cost basis, except for available-for-sale investments that have been measured at fair value. The consolidated financial statements are presented in Philippine Peso, which is the Parent Company's functional and presentation currency and all values are rounded to the nearest thousands, except when otherwise indicated.

#### Statement of Compliance

The consolidated financial statements have been prepared in accordance with Philippine Financial Reporting Standards (PFRS). PFRS also includes Philippine Accounting Standards (PAS), including Interpretations issued by the Financial Reporting Standards Council (FRSC).

### Basis of Consolidation

The consolidated financial statements comprise the financial statements of Rockwell Land and its subsidiaries (collectively referred to as the "Group"). Control is achieved when the Parent Company is exposed, or has rights, to variable returns from its involvement with the investee and has the ability to affect those returns through its power over the investee. Specifically, the Parent Company controls an investee if, and only if, the Parent Company has:

- Power over the investee (i.e., existing rights that give it the current ability to direct the relevant activities of the investee);
- Exposure, or rights, to variable returns from its involvement with the investee; and
- The ability to use its power over the investee to affect its returns.

When the Parent Company has less than a majority of the voting or similar rights of an investee, the Parent Company considers all relevant facts and circumstances in assessing whether it has power over an investee, including:

- The contractual arrangement with the other vote holders of the investee;
- Rights arising from other contractual arrangements; and
- The Parent Company's voting rights and potential voting rights.

The Parent Company reassesses whether or not it controls an investee if facts and circumstances indicate that there are changes to one or more of the three elements of control. Consolidation of a subsidiary begins when the Parent Company obtains control over the subsidiary and ceases when the Parent Company loses control of the subsidiary. Assets, liabilities, income and expenses of a subsidiary acquired or disposed of during the year are included in the consolidated financial statements from the date the Parent Company gains control until the date the Parent Company ceases to control the subsidiary.

Profit or loss and each component of other comprehensive income (OCI) are attributed to the equity holders of the Parent Company and to the non-controlling interests, even if this results in the non-controlling interests having a deficit balance. When necessary, adjustments are made to the financial statements of subsidiaries to bring their accounting policies in line with the Parent Company's accounting policies. All intra-group assets and liabilities, equity, income and expenses and cash flows relating to transactions among members of the Group are eliminated in full on consolidation.

A change in the ownership interest of a subsidiary, without loss of control, is accounted for as an equity transaction. If the Parent Company loses control over a subsidiary, it derecognizes the related assets (including goodwill), liabilities, non-controlling interest and other components of equity while any resulting gain or loss is recognized in profit or loss. Any investment retained is recognized at fair value.

Non-controlling interests represent the portion of profit or loss and net assets in the subsidiaries not held by the Parent Company and are presented in the profit or loss and within equity in the consolidated statement of financial position, separately from equity attributable to equity holders of the Parent Company.

The consolidated financial statements comprise of the financial statements of Rockwell Land and the following subsidiaries that it controls.

		Percentage of Ownership
Subsidiaries	Nature of Business	as of March 31, 2020
Rockwell Integrated Property Services, Inc.	Service provider	100%
Rockwell Primaries Development Corporation		100%
(Rockwell Primaries)	Real estate development	
Stonewell Property Development Corporation	Real estate development	100%
Primaries Properties Sales Specialists Inc.	Marketing	100%
Rockwell Leisure Club Inc	Leisure club	76.23%
Rockwell Hotels & Leisure Management Corp	Hotel management	100%
Retailscapes Inc.	Commercial Development	100%
Rockwell Primaries South Development Corporation	1	
(formerly ATR KimEng Land, Inc.)	Real Estate Development	100%
Rockwell MFA Corp. (Rock MFA)	Real Estate Development	80%
Rockwell Carmelray Development Corporation	Real Estate Development	53.06%

All subsidiaries are incorporated in the Philippines.

The financial statements of the subsidiaries are prepared for the same reporting year as the Company using consistent accounting policies.

### 3. Changes in Accounting Policies and Disclosures

#### **Changes in Accounting Policies**

The accounting policies adopted are consistent with those of the previous financial year, except for the adoption of the following new accounting pronouncements starting January 1, 2020. Adoption of these pronouncements did not have any significant impact on the Group's consolidated financial position or performance unless otherwise indicated.

• Adoption of IFRIC Agenda Decision on Over Time Transfer of Constructed Goods (IAS 23, Borrowing Cost) for the Real Estate Industry

In March 2019, IFRIC published an Agenda Decision on whether borrowing costs can be capitalized on real estate inventories that are under construction and for which the related revenue is/will be recognized over time under par. 35(c) of PIFRS 15. IFRIC concluded that borrowing costs cannot be capitalized for such real estate inventories as they do not meet the definition of a qualifying asset under IAS 23 considering that these inventories are ready for their intended sale in their current condition.

The IFRIC agenda decision would change the Group's current practice of capitalizing borrowing costs on real estate projects with pre-selling activities.

On February 11, 2020, the Philippine SEC issued Memorandum Circular No. 4, Series of 2020, providing relief to the Real Estate Industry by deferring the implementation of the above IFRIC Agenda Decision until December 31, 2020. Effective January 1, 2021, the Real Estate Industry will adopt the IFRIC agenda decision and any subsequent amendments thereto retrospectively or as the SEC will later prescribe. A real estate company may opt not to avail of the deferral and instead comply in full with the requirements of the IFRIC agenda decision.

For real estate companies that avail of the deferral, the SEC requires disclosure in the Notes to the Financial Statements of the accounting policies applied, a discussion of the deferral of the subject implementation issues, and a qualitative discussion of the impact in the financial statements had the IFRIC agenda decision been adopted.

The Group did not avail of the relief provided by the SEC and instead adopted the IFRIC agenda decision retrospectively effective January 1, 2019. Accordingly, prior year consolidated financial statements have been restated to recognize as "Interest expense" and "Interest income" previously capitalized interest (net of interest income) as part of "Real estate inventories" account in 2018 and 2017.

#### • PFRS 16, Leases

PFRS 16 supersedes PAS 17, Leases, Philippine Interpretation IFRIC 4, Determining whether an Arrangement contains a Lease, Philippine Interpretation SIC-15, Operating Leases-Incentives and Philippine Interpretation SIC-27, Evaluating the Substance of Transactions Involving the Legal Form of a Lease. The standard sets out the principles for the recognition, measurement, presentation and disclosure of leases and requires lessees to recognize most leases on the balance sheet.

Lessor accounting under PFRS 16 is substantially unchanged from today's accounting under PAS 17. Lessors will continue to classify all leases using the same classification principle as in PAS 17 and distinguish between two types of leases: operating and finance leases. Therefore, PFRS 16 did not have an impact for leases where the Group is the lessor.

The Group adopted PFRS 16 using the modified retrospective approach upon adoption of PFRS 16 in 2019 and elects to apply the standard to contracts that were previously identified as leases applying PAS 17 and Philippine Interpretation IFRIC-4. The Group will therefore not apply the standard to

contracts that were not previously identified as containing a lease applying PAS 17 and Philippine Interpretation IFRIC-4.

### Leases previously accounted for as operating leases

The Group recognized right-of-use assets and lease liabilities for those leases previously classified as operating leases, except for short-term leases and leases of low-value assets. The right-of-use assets for all leases were recognized based on the amount equal to the lease liabilities, adjusted for any related prepaid and accrued lease payments previously recognized. Lease liabilities were recognized based on the present value of the remaining lease payments, discounted using the incremental borrowing rate at the date of initial application.

The Company also applied the available practical expedients wherein it applied the short-term leases exemptions to leases with lease term that ends within 12 months of the date of initial application.

Philippine Interpretation IFRIC-23, Uncertainty over Income Tax Treatments

The interpretation addresses the accounting for income taxes when tax treatments involve uncertainty that affects the application of PAS 12, Income Taxes, and does not apply to taxes or levies outside the scope of PAS 12, nor does it specifically include requirements relating to interest and penalties associated with uncertain tax treatments.

The interpretation specifically addresses the following:

- Whether an entity considers uncertain tax treatments separately
- The assumptions an entity makes about the examination of tax treatments by taxation authorities
- How an entity determines taxable profit (tax loss), tax bases, unused tax losses, unused tax credits and tax rates
- How an entity considers changes in facts and circumstances

An entity must determine whether to consider each uncertain tax treatment separately or together with one or more other uncertain tax treatments. The approach that better predicts the resolution of the uncertainty should be followed.

The Group determined, based on its tax compliance review and assessment, and in consultation with its tax counsel, that it is probable that its tax treatments will be accepted by the taxation authorities. Accordingly, the interpretation did not have an impact on the consolidated financial statements of the Group.

Amendments to PFRS 9, Prepayment Features with Negative Compensation

Under PFRS 9, a debt instrument can be measured at amortized cost or at fair value through other comprehensive income, provided that the contractual cash flows are 'solely payments of principal and interest on the principal amount outstanding' (the SPPI criterion) and the instrument is held within the appropriate business model for that classification. The amendments to PFRS 9 clarify that a financial asset passes the SPPI criterion regardless of the event or circumstance that causes the early termination of the contract and irrespective of which party pays or receives reasonable compensation for the early termination of the contract.

These amendments had no impact on the consolidated financial statements of the Group.

Amendments to PAS 19, Employee Benefits, Plan Amendment, Curtailment or Settlement

The amendments to PAS 19 address the accounting when a plan amendment, curtailment or settlement occurs during a reporting period. The amendments specify that when a plan amendment, curtailment or settlement occurs during the annual reporting period, an entity is required to:

Determine current service cost for the remainder of the period after the plan amendment, curtailment or settlement, using the actuarial assumptions used to remeasure the net defined benefit liability (asset) reflecting the benefits offered under the plan and the plan assets after that event Determine net interest for the remainder of the period after the plan amendment, curtailment or settlement using: the net defined benefit liability (asset) reflecting the benefits offered under the plan and the plan assets after that event; and the discount rate used to remeasure that net defined benefit liability (asset).

The amendments also clarify that an entity first determines any past service cost, or a gain or loss on settlement, without considering the effect of the asset ceiling. This amount is recognized in profit or loss. An entity then determines the effect of the asset ceiling after the plan amendment, curtailment or settlement. Any change in that effect, excluding amounts included in the net interest, is recognized in other comprehensive income.

The amendments had no impact on the consolidated financial statements of the Group as it did not have any plan amendments, curtailments, or settlements during the period.

Amendments to PAS 28, Long-term Interests in Associates and Joint Ventures

The amendments clarify that an entity applies PFRS 9 to long-term interests in an associate or joint venture to which the equity method is not applied but that, in substance, form part of the net investment in the associate or joint venture (long-term interests). This clarification is relevant because it implies that the expected credit loss model in PFRS 9 applies to such long-term interests.

The amendments also clarified that, in applying PFRS 9, an entity does not take account of any losses of the associate or joint venture, or any impairment losses on the net investment, recognized as adjustments to the net investment in the associate or joint venture that arise from applying PAS 28, Investments in Associates and Joint Ventures.

These amendments had no impact on the consolidated financial statements as the Group does not have long-term interests in its associate and joint venture.

Annual Improvements to PFRSs 2015-2017 Cycle

Amendments to PFRS 3, Business Combinations, and PFRS 11, Joint Arrangements, Previously Held Interest in a Joint Operation

The amendments clarify that, when an entity obtains control of a business that is a joint operation, it applies the requirements for a business combination achieved in stages, including remeasuring previously held interests in the assets and liabilities of the joint operation at fair value. In doing so, the acquirer remeasures its entire previously held interest in the joint operation.

A party that participates in, but does not have joint control of, a joint operation might obtain joint control of the joint operation in which the activity of the joint operation constitutes a business as defined in PFRS 3. The amendments clarify that the previously held interests in that joint operation are not remeasured.

An entity applies those amendments to business combinations for which the acquisition date is on or after the beginning of the first annual reporting period beginning on or after January 1, 2019 and to transactions in which it obtains joint control on or after the beginning of the first annual reporting period beginning on or after January 1, 2019, with early application permitted. These amendments had no impact on the consolidated financial statements of the Group as there is no transaction where joint control is obtained.

Amendments to PAS 12, Income Tax Consequences of Payments on Financial Instruments Classified as Equity

The amendments clarify that the income tax consequences of dividends are linked more directly to past transactions or events that generated distributable profits than to distributions to owners. Therefore, an entity recognizes the income tax consequences of dividends in profit or loss, other comprehensive income or equity according to where the entity originally recognized those past transactions or events.

An entity applies those amendments for annual reporting periods beginning on or after January 1, 2019, with early application is permitted. These amendments had no impact on the consolidated financial statements of the Group because dividends declared by the Group do not give rise to tax obligations under the current tax laws.

Amendments to PAS 23, Borrowing Costs, Borrowing Costs Eligible for Capitalization

The amendments clarify that an entity treats as part of general borrowings any borrowing originally made to develop a qualifying asset when substantially all of the activities necessary to prepare that asset for its intended use or sale are complete.

An entity applies those amendments to borrowing costs incurred on or after the beginning of the annual reporting period in which the entity first applies those amendments. An entity applies those amendments for annual reporting periods beginning on or after January 1, 2019, with early application permitted.

Since the Group's current practice is in line with these amendments, they had no impact on the consolidated financial statements of the Group.

• Amendments to PFRS 3, Definition of a Business

The amendments to PFRS 3 clarify the minimum requirements to be a business, remove the assessment of a market participant's ability to replace missing elements, and narrow the definition of outputs. The amendments also add guidance to assess whether an acquired process is substantive and add illustrative examples. An optional fair value concentration test is introduced which permits a simplified assessment of whether an acquired set of activities and assets is not a business.

An entity applies those amendments prospectively for annual reporting periods beginning on or after January 1, 2020, with earlier application permitted.

These amendments will apply on future business combinations of the Group.

• Amendments to PAS 1, Presentation of Financial Statements, and PAS 8, Accounting Policies, Changes in Accounting Estimates and Errors, Definition of Material

The amendments refine the definition of material in PAS 1 and align the definitions used across PFRSs and other pronouncements. They are intended to improve the understanding of the existing requirements rather than to significantly impact an entity's materiality judgements.

An entity applies those amendments prospectively for annual reporting periods beginning on or after January 1, 2020, with earlier application permitted.

### Standards Issued But Not Yet Effective

Pronouncements issued but not yet effective are listed below. Unless otherwise indicated, the Group does not expect that the future adoption of the said pronouncements will have a significant impact on its consolidated financial statements. The Group intends to adopt the following pronouncements when they become effective.

Effective beginning on or after January 1, 2021

PFRS 17, Insurance Contracts

PFRS 17 is a comprehensive new accounting standard for insurance contracts covering recognition and measurement, presentation and disclosure. Once effective, PFRS 17 will replace PFRS 4, Insurance Contracts. This new standard on insurance contracts applies to all types of insurance contracts (i.e., life, non-life, direct insurance and re-insurance), regardless of the type of entities that issue them, as well as to certain guarantees and financial instruments with discretionary participation features. A few scope exceptions will apply.

The overall objective of PFRS 17 is to provide an accounting model for insurance contracts that is more useful and consistent for insurers. In contrast to the requirements in PFRS 4, which are largely based on grandfathering previous local accounting policies, PFRS 17 provides a comprehensive model for insurance contracts, covering all relevant accounting aspects. The core of PFRS 17 is the general model, supplemented by:

- A specific adaptation for contracts with direct participation features (the variable fee approach)
- A simplified approach (the premium allocation approach) mainly for short-duration contracts

PFRS 17 is effective for reporting periods beginning on or after January 1, 2021, with comparative figures required. Early application is permitted.

### Deferred effectivity

Amendments to PFRS 10, Consolidated Financial Statements, and PAS 28, Sale or Contribution of Assets between an Investor and its Associate or Joint Venture

The amendments address the conflict between PFRS 10 and PAS 28 in dealing with the loss of control of a subsidiary that is sold or contributed to an associate or joint venture. The amendments clarify that a full gain or loss is recognized when a transfer to an associate or joint venture involves a business as defined in PFRS 3. Any gain or loss resulting from the sale or contribution of assets that does not constitute a business, however, is recognized only to the extent of unrelated investors' interests in the associate or joint venture.

On January 13, 2016, the Financial Reporting Standards Council deferred the original effective date of January 1, 2016 of the said amendments until the International Accounting Standards Board (IASB) completes its broader review of the research project on equity accounting that may result in the simplification of accounting for such transactions and of other aspects of accounting for associates and joint ventures.

### 4. Receivables / Payables

(Amounts in Millions)

	Neither Past	Past Due but not Impaired				
	Due or	Less than	31 to 60	61 to 90	More than	Total
	Impaired	30 Days	Days	Days	90 Days	Total
Sale of Condominium Units	₽4,197	₽117	₽152	₽13	₽312	₽4,791
Lease	234	19	5	1	3	262
Advances to officers and employees	57	-	-	-	-	57
Others	165	-	-	-	-	165
Total Receivable	₽4,653	₽ 136	₽ 157	₽ 14	₽ 315	₽5,275

Aging of Receivables as of March 31, 2020:

Aging of Payables as of March 31, 2020:

	Due within 3	Due Between 3 to 12	Total
	months	months	
Trade and Other Payables	₽1,772	₽5,383	₽7,155
Security Deposit (Current Portion)	70	198	268
Retention Payable (Current Portion)	119	27	146
Deferred Lease Income (Current Portion)	100	67	167
Total Payable	₽2,061	₽5,674	₽7,735

### 5. Trade and Other Payables

(Amounts in Millions)

The trade and other payables as of March 31, 2020 is broken down as follows:

Accrued expenses	1,991
Deferred Output VAT	1,725
Trade	1,335
Accrued project costs	774
Contract liabilities:	
Excess of collections over recognized receivables	912
Deposits from pre-selling of condominium units	125
Advance payments from members and customers	18
Accrued interest expenses	170
Current portion of:	
Security deposits	268
Deferred lease income	167
Retention Payable	146
Lease liabilities	22
Others	82
Total	₽7,735

### 6. Interest-bearing Loans & Borrowings

(Amounts in Millions)

This account consists of:

	March 31, 2020	December 31, 2019
Current		
Bonds payable	<b>₽</b> 5000	₽-
Corporate notes	-	1,528
Term loan	1,189	1,201
Notes/ CTS loans payable	952	1,777
Short Term Loans	-	750
	7,141	5,256
Less unamortized loan transaction costs	32	17
Total Current Interest – bearing Loans & Borrowings	<b>₽</b> 7,109	₽5,239
Noncurrent		
Term loan	<b>P</b> 14,490	<b>P</b> 11,909
Notes/ CTS loans payable	3,139	3,642
Bonds payable	-	5,000
	17,629	20,551
Less unamortized loan transaction costs	52	54
Total Noncurrent Interest – bearing Loans & Borrowings	<b>₽17,577</b>	₽20,497
Total Interest-bearing Loans & Borrowings	<b>P24,686</b>	₽25,736

The following tables set out the principal amounts, by maturity, of the Group's interest-bearing financial instruments.

	March 31, 2020				
Amounts (gross of unamortized cost)	Within 1 Year	1–2 Years	2–3 Years	More than 3 Years	Total
Fixed Rate					
Interest-bearing loans and borrowings	₽6,974	₽4,243	₽2,201	₽9,121	₽22,539
Floating Rate					
Interest-bearing loans and borrowings	164	190	269	1,608	2,231
Total	₽7,138	₽4,433	₽2,470	₽10,729	₽24,770

	December 31, 2019				
Amounts (gross of unamortized cost)	Within 1 Year	1–2 Years	2–3 Years	More than 3 Years	Total
Fixed Rate					
Interest-bearing loans and borrowings	₽5,090	₽8,720	₽2,312	₽7,412	₽23,534
Floating Rate					
Interest-bearing loans and borrowings	164	164	269	1,676	2,273
Total	₽5,254	₽8,884	₽2,581	₽9,088	₽25,807

Issuances, Repurchases and Repayments of Debt and Equity Securities January-March 2020

Issuances of Debt and Equity Securities / New Financing through Loans

Nature	Amount (in mm)
Term Loans	<u><b>P</b></u> 3,000
Total	<u>₽ 3,000</u>

Repayment of Debt and Equity Securities

Nature	<u>Amount (in mm)</u>
Corporate notes	<b>P</b> 1,528
CTS Financing	1,528
Short-term Loans	750
Term Loans	304
Total	<u>₽_4,110</u>

### P5.0 Billion Fixed Rate Bonds due on 2021

	ESTIMATED PER	
(In pesos)	PROSPECTUS	ACTUAL
Issue Amount	₽5,000,000,000	₽5,000,000,000
Less: Expenses		
Documentary Stamp Tax	25,000,000	25,000,000
Underwriting Fee	15,000,000	15,000,000
Professional Expenses & Agency Fees	9,725,000	6,522,471
SEC Registration Fee and Legal Research Fee	1,830,625	1,830,625
Listing Application Fee	100,000	100,000
Out of Pocket Expenses (printing & publication)	935,000	173,450
Total Expenses	52,590,625	₽48,626,546
Net Proceeds	₽4,947,409,375	₽4,951,373,454

#### Balance of Proceeds as of March 31, 2020

Rockwell Land Corporation raised from the Bonds gross proceeds of P5.0 billion. After issue-related expenses, actual net proceeds amounted to P4.95 billion. Net proceeds were used to partially fund residential and commercial projects. Balance as of March 31, 2020 amounted to nil.

### 7. Segment Information

### (Amounts in Millions)

PFRS 8 requires operating segments to be identified on the basis of internal reports about components of the Group that are regularly reviewed by the chief operating decision maker.

For management purposes, the Group's operating segments is determined to be business segments as the risks and rates of return are affected predominantly by differences in the products and services produced. The operating businesses are organized and managed separately according to the nature of the products and services provided, with each segment representing a strategic business unit that offers different products and serves different markets.

The Group manages its operations under the following business segments:

- *Residential Development* is engaged in the development, selling, and property management of all residential projects of the Group. It also includes the operations of the Rockwell Club.
- *Commercial Development* is engaged in the sale, leasing and other related operations in the course of the management of commercial buildings or spaces used for retail and office leasing, including cinema operations. Commercial buildings in its portfolio include the Power Plant Mall and 8 Rockwell in Makati City, Santolan Town Plaza in San Juan, Metro Manila, Rockwell Business Center (RBC) in Ortigas, Pasig and RBC Sheridan in Mandaluyong, Metro Manila. Other retail spaces are found at several of the high-rise condominiums developed by the Group.
- *Hotel segment* is engaged in leasing of serviced apartments and management of hotel and resort operations. Its hotel portfolio includes serviced apartments located in Edades Towers and Garden Villas.

The Group does not have any customers which constitutes 10% or more of the Company's revenue.

Management monitors the operating results of each business unit separately for the purpose of making decisions about resource allocation and performance assessment. Performance is evaluated based on net income for the year and earnings before interest, taxes and depreciation and amortization, or *EBITDA*. Net income for the year is measured consistent with consolidated net income in the consolidated financial statements. *EBITDA* is measured as net income excluding depreciation and amortization, interest expense and provision for income tax.

The Group centrally manages cash and its financing requirements, income taxes and resource allocation. Resource allocation are measured against profitability among potential investments and made in view of the Company's existing business portfolio.

The President, the Company's chief operating decision maker, monitors operating results of its business segments separately for the purpose of performance assessment and making recommendations to the Board about resource allocation. Segment performance is evaluated based on operating profit or loss and is measured consistently with operating profit and loss in the consolidated statements.

Disclosure of the geographical information regarding the Group's revenues from external customers and total assets have not been provided since all of the Group's consolidated revenues are derived from operations within the Philippines.

### **Business Segments**

The following tables present revenue, and costs and expenses information regarding the Group's residential and commercial development business segments.

	March 31, 2020 (Unaudited)				
	Residential Development	Commercial Development	Hotel	Total	
Revenue	₽ 2,647	₽ 519	₽ 51	₽3,217	
Costs and expenses	(1,602)	(120)	(39)	(1,761)	
Share in net income of joint venture	_	83	_	83	
Other income-net	(1)	_	_	(1)	
EBITDA	1,044	482	12	1,537	
Depreciation and amortization				(195)	
Interest expense				(339)	
Provision for income tax				(270)	
Minority Share				(80)	
Parent Net Income			_	₽ 654	

		March 31, 2019 (As restated)			
	Residential Development	Commercial Development	Hotel	Total	
Revenue	₽ 2,865	₽ 562	<b>₽</b> 64	₽ 3,491	
Costs and expenses	(1,873)	(167)	(48)	(2,088)	
Share in net income of joint venture	_	72	_	72	
Other income-net	2	_	_	2	
EBITDA	994	467	16	1,477	
Depreciation and amortization				(165)	
Interest expense				(320)	
Provision for income tax				(268)	
Minority Share				(6)	
Parent Net Income			_	₽ 718	

The following tables present assets and liabilities information regarding the Group's residential and commercial development business segments as of March 31, 2020 and December 31, 2019:

		March 31,	2020 (Unaudited	l)
-	Residential Development	Commercial Development	Hotel	Total
Assets and liabilities:				
Segment Assets	₽ 37,580	₽ 840	₽ 464	₽ 38,884
Investment Properties	_	15,170	_	15,170
Investment in Joint Venture and Associate	_	3,026	_	3,026
Property & equipment	3,332	1,808	680	5,820
Total assets	<b>₽</b> 40,912	<b>₽</b> 20,844	₽ 1,144	₽ 62,900
Segment liabilities	₽ 31,966	₽ 4,131	₽ 126	₽ 36,223
Deferred tax liabilities -net	1,701	_	_	1,701
Total liabilities	<b>P</b> 33,667	₽ 4,131	₽ 126	₽ 37,924

		December	31, 2019 (Audited	<b>d</b> )
-	Residential	Commercial	Hotel	Total
	Development	Development		
Assets and liabilities:				
Segment Assets	₽ 39,567	₽ 528	<b>₽</b> 436	₽ 40,531
Investment Properties	_	14,412	_	14,412
Investment in Joint Venture and Associate	_	2,944	_	2,944
Property & equipment	3,105	1,828	685	5,618
Total assets	<b>₽</b> 42,672	<b>₽</b> 19,712	₽ 1,121	₽ 63,505
Segment liabilities	₽ 33,187	₽ 4,119	₽ 114	₽ 37,420
Deferred tax liabilities -net	1,736	-		1,736
Total liabilities	₽ 34,923	₽ 4,119	₽ 114	₽ 39,156

### 8. Earnings per Share Attributable to Equity Holders of the Parent Company

(Amounts in millions, except for number of common shares)

	March 31, 2020	March 31, 2019 (as restated)
Net income attributable to equity holders of the Parent Company	<b>₽653.7</b>	₽718.3
Dividends on preferred shares	(0.4)	(0.4)
Net income attributable to common shares (a)	₽653.3	₽717.9
Common shares at beginning of year	6,116,762,198	6,116,762,198
Weighted average common shares – basic (b)	6,116,762,198	6,116,762,198
Dilutive potential common shares under the ESOP	9,013,541	12,565,705
Weighted average common shares – diluted (c)	6,125,775,739	6,129,327,903
Per share amounts:		
Basic (a/b)	<b>₽0.11</b>	₽0.12
Diluted (a/c)	0.11	0.12

### 9. Fair Value Measurement

(Amounts in millions)

#### Fair Values

Set out below is a comparison by class of the carrying values and fair values of all the Group's financial instruments that are carried in the consolidated financial statements as of March 31, 2020 and December 31, 2019. There are no material unrecognized financial assets and liabilities as of March 31, 2020 and December 31, 2019.

		March 3	31, 2020		
	<b>Carrying Value</b>	Fair Value	Level 1	Level 2	Level 3
Assets					
Investment Properties	₽15,170	₽27,228	₽–	₽1,823	₽25,405
Due to related parties	400	357			
Investment in equity instruments at FVOCI	42	42	38	_	3
	₽15,612	₽27,627	<b>P</b> 38	₽1,823	₽25,408
	Carrying Value	Fair Value	Level 1	Level 2	Level 3
Liabilities					
Interest-bearing loans & borrowings					
(including noncurrent portion)	<b>₽24,683</b>	₽25,983	₽-	₽-	₽25,983
Installment payable	607	649	_	-	649
Retention payable					
(including noncurrent portion)	1,320	1,355	_	-	1,355
Security deposits	150	430			420
(including noncurrent portion)	452			- -	430
	<b>₽</b> 27,065	₽28,417	₽-	₽-	₽28,417

		December	31, 2019		
	Carrying Value	Fair Value	Level 1	Level 2	Level 3
Assets					
Investment Properties	₽14,412	₽27,228	₽–	₽7,240	₽19,988
Due to related parties	400	357	_	_	357
Investment in equity instruments at FVOCI	42	42	38	_	3
	₽14,854	₽27,627	₽ 38	₽7,240	₽20,348
	Carrying Value	Fair Value	Level 1	Level 2	Level 3
Liabilities					
Interest-bearing loans & borrowings (including noncurrent portion) Installment payable	₽25,736 600	,	₽	₽-	₽25,966 642
Retention payable (including noncurrent portion) Security deposits	1,351	1,356	_	_	1,356
(including noncurrent portion)	446	430	_	_	430
	₽28,135	₽28,394	₽–	₽–	₽28,394

The following methods and assumptions were used to estimate the fair value of each class of financial instrument for which it is practicable to estimate such value:

Cash and Cash Equivalents, Trade Receivables from Lease, Advances to Officers and Employees, Other Receivables, Restricted Cash, Refundable Deposits and Trade and Other Payables. Due to the short-term nature of transactions, the carrying values of these instruments approximate the fair values as at financial reporting period.

*Available-for-Sale Investments.* The fair values of quoted equity securities were determined by reference to published two-way quotes of brokers as at financial reporting date. Unquoted equity securities for which no other reliable basis for fair value measurement is available, were valued at cost, net of impairment, if any.

*Interest-bearing Loans and Borrowings*. The fair values of fixed rate loans were calculated by discounting the expected future cash flows at prevailing credit adjusted BVAL interest rates ranging from 3.1% to 5.1% as at March 31, 2020 and 3.1% to 5.2% as at December 31, 2019.

*Installment Payable.* The fair value of installment payable were calculated by discounting the expected cash flows at prevailing credit adjusted BVAL interest rates ranging from 3.1% to 5.1% as at March 31, 2020 and 3.1% to 5.2% as at December 31, 2019.

*Retention Payable and Security Deposits.* The fair values were calculated by discounting the expected future cash flows at prevailing credit adjusted BVAL interest rates ranging from 3.1% to 5.1% as at March 31, 2020 and 3.1% to 5.2% as at December 31, 2019.

### Fair Value Hierarchy

The Company uses the following hierarchy for determining and disclosing the fair value of financial instruments by valuation technique:

Level 1: quoted (unadjusted) prices in active markets for identical assets or liabilities.

Level 2: other techniques for which all inputs which have a significant effect on the recorded fair value are observable, either directly or indirectly.

Level 3: techniques which use inputs which have a significant effect on the recorded fair value that are not based on observable market data.

### **10. Significant Financial Ratios**

The significant financial ratios are as follows:

As indicated	For the three months ended March 31			
	2020	2019 (as restated)		
ROA (*)	4.7%	5.1%		
ROE (*)	11.9%	14.8%		
	As of March 31, 2020	As of December 31, 2019		
Current ratio ( <i>x</i> )	2.02	2.47		
Debt to equity ratio $(x)$	0.99	1.06		
Net debt to equity Ratio $(x)$	0.84	0.82		
Asset to equity ratio $(x)$	2.52	2.61		
Interest coverage ratio $(x)$	3.85	4.70		

Notes:

(1) ROA [Net Income/Average Total Assets]

(2) ROE [Net Income/Average Total Equity]

(3) Current ratio [Current assets/Current liabilities]

(4) Debt to equity ratio [Total interest bearing debt / Total Equity]

(5) Net debt to equity ratio [(Total Interest bearing debt)-(Cash and cash equivalents) / Total Equity]

(6) Asset to equity ratio [Total Assets/Total Equity]

(7) Interest coverage ratio [EBITDA/Interest Payments]

\* ROA and ROE are annualized figures

### Item 2. Management's Discussion and Analysis of Financial Condition and Results of Operation

### **RESULTS OF OPERATIONS:**

### For the three months ended 31 March 2020 and 2019 (as restated)

Rockwell Land Corporation ("the Group") registered Php3,217 million in consolidated revenues, lower by 8% from last year's Php3,491 million. Residential development accounted for 82% of the total revenues in 2020, same as last year.

To make the financial statement comparable, the Q1 2019 figures were restated to reflect the impact of PFRS 15 mainly on Cost of Sales and Interest Expense and PFRS 16 on Rent Expense, Depreciation and Interest Expense.

Total EBITDA reached Php1,537 million, slightly higher than last year's Php1,476 million driven by Residential development. Overall EBITDA margin registered at 48% of total revenues, which is higher compared to last year's 42% mainly due to lower costs incurred for the quarter following the lower revenues. The total revenues used as basis for the EBITDA margin excludes gross revenues from the joint venture with Meralco as the latter is reported separately under "Share in Net Losses (Income) in JV". Share in net income in the joint venture contributes 5% to the Company's total EBITDA.

Residential development, commercial development and hotel contributed 68%, 31% and 1% to the total EBITDA, respectively.

Consolidated net income after tax registered at Php734 million, slightly up from last year's Php724 million. NIAT to Parent for the quarter is Php654 million, 9% lower from same period last year of Php718 million.

#### **Business Segments**

*Residential Development* generated Php2,647 million, contributing 82% of the total revenues for the period. Bulk of the revenues came from the sale of condominium units, including accretion from interest income.

EBITDA from this segment amounted to Php1,044 million, 5% higher than the same period last year at Php993 million mainly attributable to lower cost incurred for residential projects.

*Commercial Development* revenues amounted to Php519 million, 8% lower than 2019's Php562 million primarily due to concessions given to establishments in relation to the Enhanced Community Quarantine (ECQ) starting March 16, 2020. This segment contributed 16% of total revenues excluding the share in the joint venture with Meralco for the Rockwell Business Center in Ortigas, Pasig City.

Retail Operations which includes retail leasing, interest income and other mall revenues was significantly affected by the implementation of ECQ with revenue amounted to Php 292 million 6% lower from same period last year. Cinema Operations which were also affected by the lockdown, generated Php31 million in revenues which is 1% to total revenue for the year. Cinema operations include Cinema ticket and snackbar sales and other cinema revenues. Office Operations generated Php197 million which is equivalent to 6% of the total revenues. Office operations include office leasing, sale of office and other office revenues.

The segment's EBITDA amounted to Php481 million, slightly higher by 3% from the same period last year. This includes the share in net income in the joint venture amounting to Php83 million, contributing 17% to the segment's EBITDA.

*Hotel Operations*, also affected by EQC, contributed 2% of the total revenues. Its revenues amounted to Php51 million, while EDITBA is at Php12 million.

### **Costs and Expenses**

*Cost of real estate and selling* amounted to Php1,467 million. The cost of real estate and selling to total revenue ratio is at 46%, lower than last year's 51%, mainly due to lower project completion of Proscenium & The Vantage.

*General and administrative expenses (G&A)* amounted to Php491 million, almost at par with the same period last year.

*Interest Expense* amounted to Php339 million, higher by 6% than last year's Php320 million. The increase was mainly due to higher loan balance.

*Share in Net Income (Losses) in JV* realized share in net income of RBC amounting to Php83 million, an 15% growth from last year's income of Php72 million due to higher revenues and better operational efficiency. At its 70% share, the Company generated total revenues of Php136 million and share in net income of Php83 million. The share in net income is reported net of taxes and represents the Company's share in the operations generated by RBC.

### Project and capital expenditures

The Group spent a total of Php2.4 billion (gross of VAT) for project and capital expenditures for the three months of 2020. Bulk of the expenditures pertained to land acquisition and development costs, mainly that of Proscenium and Mactan Project.

### **Financial Condition**

The Group's total assets as of March 31, 2020 amounted to Php62.9 billion, lower by 1% from 2019's yearend amount of Php63.5 billion. On the other hand, total liabilities amounted to Php37.9 billion, also lower than 2019's Php39.2 billion. The decrease in total assets and liabilities were mainly from payment of loans due for the quarter.

Current ratio as of March 31, 2020 decrease to 2.02x from 2.47x as of end 2019. Net debt to equity ratio is at 0.84x as of March 31, 2020, higher than 2019's yearend ratio of 0.82x.

### Causes for any material changes (+/- 5% or more) in the financial statements

Statement of Comprehensive Income Items - Three Months 2020 vs. Three Months 2019

12% decrease in Sale of Condominium Units Mainly due to lower construction accomplishment of Proscenium and The Vantage.

13% increase in Finance Revenue

Mainly due to higher accretion of interest income from discounting of receivable for residential projects.

6% decrease in Lease Income

Due to rental concessions given to commercial establishments under ECQ.

23% decrease in Room Revenue Due to lower average occupancy mainly during ECQ period.

43% decrease in Cinema Due to lower ticket sales and theater closure during ECQ period.

14% decrease in Cost of Real Estate

Primarily due to lower construction cost incurred from Proscenium, Edades Suites & The Grove.

### 36% decrease in Selling Expenses

Primarily due to lower sales commission and marketing related expenses from Proscenium.

*6% increase in Interest Expense* Primarily due to additional drawdowns in the 2<sup>nd</sup> half of 2019.

*149% decrease in Foreign Exchange Gain* Due to lower collections denominated in in U.S. dollars.

Statement of Financial Position items - March 31, 2020 vs. December 31, 2019

34% decrease in Cash and Cash Equivalents Primarily due to repayment of loans.

*9% increase in Trade and other receivables - net* Primarily due to receivable recognition following project completion.

5% decrease in Contract asset Primarily due to reclassification from contract asset to trade & other receivables.

5% increase in Investment Properties Due to construction progress of One Proscenium.

5% decrease in Other Noncurrent assets Due to reclassification of Advances to Suppliers related to Commercial Projects

91% increase in Deferred Tax Assets Mainly due to higher taxable gross profit from Rockwell South project.

5% increase in Pension Liability Due to additional expenses recognized.

13% decrease in Deposits and Other Liabilities Primarily due to increase in customer deposits and retention payable.

5% increase in Retained Earnings

Due to net income attributable to parent of P654 million for the first three months of 2020.

### **Key Performance Indicators**

As indicated	ths ended March 31	
	2020	2019
ROA (*)	4.7%	5.1%
ROE (*)	11.9%	14.8%
	As of March 31, 2020	As of December 31, 2019
Current ratio ( <i>x</i> )	2.02	2.47
Debt to equity ratio ( <i>x</i> )	0.99	1.06
Net debt to equity Ratio (x)	0.84	0.82
Asset to equity ratio $(x)$	2.52	2.61
Interest coverage ratio $(x)$	3.85	4.70

Notes:

(1) ROA [Net Income/Average Total Assets]

(2) ROE [Net Income/Average Total Equity]

(3) Current ratio [Current assets/Current liabilities]

(4) Debt to equity ratio [Total interest bearing debt / Total Equity]

(5) Net debt to equity ratio [(Total Interest bearing debt)-(Cash and cash equivalents) / Total Equity]

(6) Asset to equity ratio [Total Assets/Total Equity]

(7) Interest coverage ratio [EBITDA/Interest Payments]

\* ROA and ROE are annualized figures

# PART II - OTHER INFORMATION

### Item 3. Other Notes and Disclosures

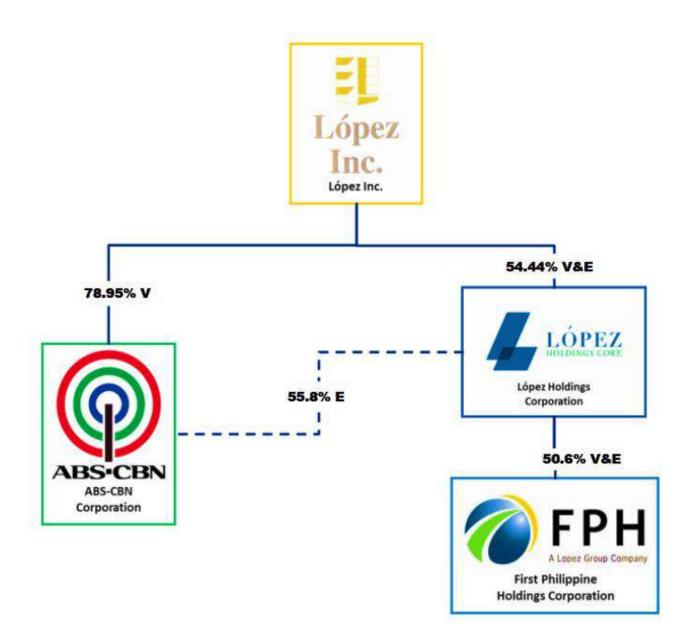
1. Material events subsequent to the end of the interim period that have not been reflected in the financial statements for the interim period.	None
2. The effect of changes in the composition of the issuer during the interim period, including business combinations, acquisitions or disposal of subsidiaries and long-term investments, restructurings, and discontinuing operations.	None
3. Changes in contingent liabilities or contingent assets since the last annual balance sheet date.	None
4. Existence of material contingencies and any other events or transactions that are material to an understanding of the current interim period.	None
5. Any known trends or any known demands, commitments, events or uncertainties that will result in or that are reasonably likely to result in the registrant's liquidity increasing or decreasing in any material way.	None
6. Any events that will trigger direct or contingent financial obligation that is material to the company, including any default or acceleration of an obligation.	None
7. All material off-balance sheet transactions, arrangements, obligations (including contingent obligations), and other relationships of the company with unconsolidated entities or other persons created during the reporting period.	None
8. Any material commitments for capital expenditures, the general purpose of such commitments, and the expected sources of funds for such expenditures.	None
9. Any known trends, events or uncertainties that have had or that are reasonably expected to have a material favorable or unfavorable impact on net sales or revenues or income from continuing operations.	None
10. Any significant elements of income or loss that did not arise from the registrant's continuing operations.	None
11. Any seasonal aspects that had a material effect on the financial condition or results of operations.	None
12. Disclosure not made under SEC Form 17-C.	None

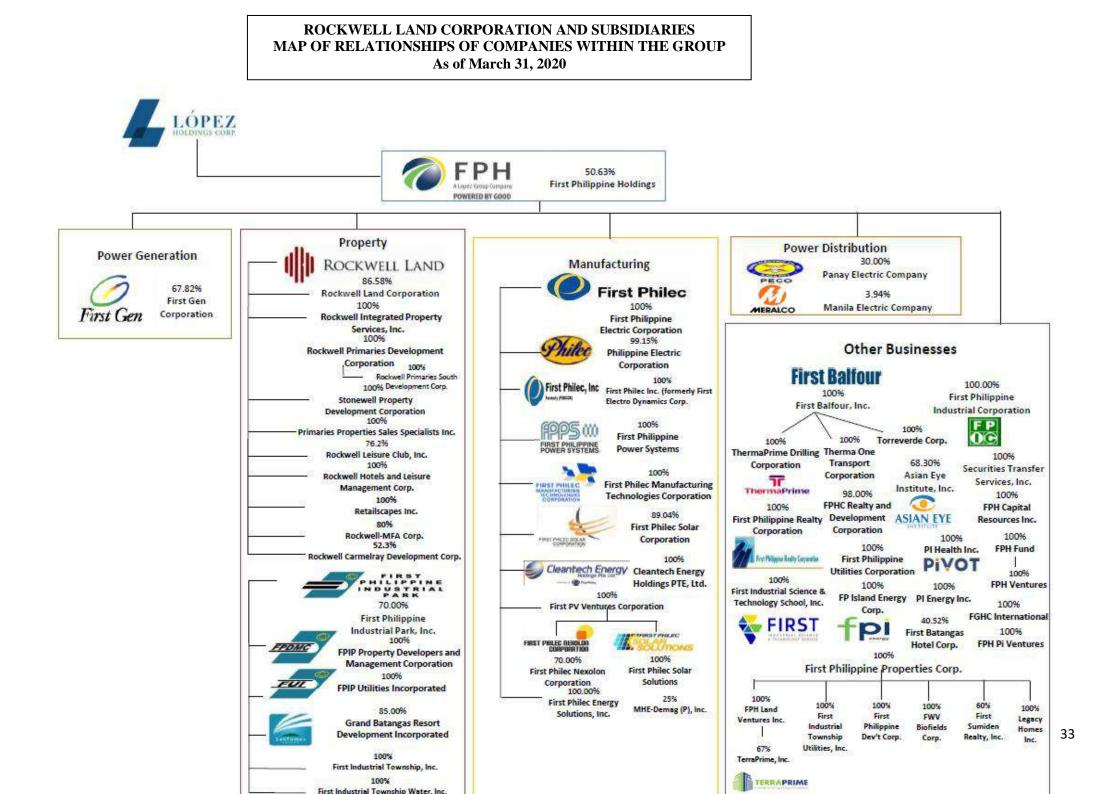
### Annex A -


The stockholders, directors and officers of the Company, their respective number of Common Shares and the corresponding percentage of these Common Shares as of March 31, 2020 are as follows:

Nar	ne of Stockholder	Relationship	No. of Shares	% of Total Outstanding Shares
1	First Philippine Holdings Corporation	Shareholder	5,296,015,375	86.58%
2	Manuel M. Lopez	Shareholder and Director	2,959,173	0.05%
3	Oscar M. Lopez	Shareholder and Director	174,898	0.00%
4	Federico R. Lopez	Director	1	0.00%
5	Nestor J. Padilla	Shareholder and Director	21,150,001	0.35%
6	Eugenio L. Lopez III	Director	1	0.00%
7	Miguel Ernesto L. Lopez	Shareholder and Director	243,694	0.00%
8	Francis Giles B. Puno	Shareholder and Director	5,656	0.00%
9	Oscar J. Hilado	Director	1	0.00%
10	Monico V. Jacob	Director	2	0.00%
11	Albert E. Del Rosario	Director	2,818	0.00%
12	Jose Valentin A. Pantangco, Jr.	Director	1	0.00%
13	Valerie Jane L. Soliven	Officer	28,000	0.00%
14	Maria Lourdes L. Pineda	Shareholder and Officer	141,272	0.00%
15	Ellen V. Almodiel	Officer	0	0.00%
16	Davy T. Tan	Officer	0	0.00%
17	Alexis Diesmos	Officer	0	0.00%
18	Estela Y. Dasmariñas	Shareholder and Officer	1,882	0.00%
19	Angela Marie B. Pagulayan	Officer	0	0.00%
20	Jesse S. Tan	Officer	0	0.00%
21	Christine T. Coqueiro	Officer	0	0.00%
22	Jovie Jade Lim-Dy	Officer	0	0.00%
23	Geraldine B. Brillantes	Officer	0	0.00%
24	Rica L. Bajo	Officer	0	0.00%
25	Romeo G. Del Mundo, Jr.	Officer	0	0.00%
26	Enrique I. Quiason	Officer	3,575	0.00%
27	Esmeraldo C. Amistad	Officer	0	0.00%
28	Others (Public)	Shareholder	796,035,848	13.01%
		6,116,762,198	100.00%	

### ROCKWELL LAND CORPORATION AND SUBSIDIARIES MAP OF RELATIONSHIPS OF COMPANIES WITHIN THE GROUP As of March 31, 2020







Rockwell Primaries South Development Corporation

### SIGNATURE

Pursuant to the requirements of the Securities Regulation Code, the registrant has duly caused this report to be signed on its behalf by the undersigned thereunto duly authorized.

### Issuer: ROCKWELL LAND CORPORATION

By: 0 2

Ellen V. Almodiel Executive Vice President, Chief Finance and Compliance Officer

Date: June 30, 2020

# ANNEX H

#### **USE OF PROCEEDS**

The company raised P5.0 billion from Bonds issuance last November 2013. After deducting the related expenses, the Net proceeds amounted to P 4.9 billion (please see schedule below). Net proceeds will be used to partially finance the Company's capital expenditures for the last quarter of 2013 up to end 2015 primarily for the Proscenium project. As of end of 2015, the net proceeds amounted to nil.

	Estimate per Prospectus	Actual
Proceeds	5,000,000,000	5,000,000,000
Expense:		
Documentary Stamp Tax	25,000,000	25,000,000
SEC Registration Fee and Legal Research	1,830,625	1,830,625
SEC Publication	360,000	52,920
Underwriting Fee	15,000,000	15,000,000
Legal and Audit Fee	7,000,000	6,428,771
Credit Rating Fee	-	2,000,000
Listing Application Fee	100,000	100,000
Printing Cost	575,000	120,530
Trustee Fees	50,000	50,000
Registry and Paying Agency Fees	75,000	43,700
TOTAL	4,950,009,375	4,949,373,454

### **Use of Proceeds**

In millions	
Proceeds	₽ 4,949
Use of Proceeds*	
Commercial Leasing	3,178
Residential Development	1,771
Total	4,949
Net Proceeds	₽ -

Use of proceeds include land acquisition and development costs for Residential Projects (The Proscenium) and Commercial Leasing Projects (8 Rockwell, Grove Serviced Apartment).